

REGRESSION LINE


Length (m)

- 200m
- 400m
- 600m
- 800m
- 1000m
- 1200m
- 1400m
- 1600m
- 1800m
- 2000m
- 2200m
- 2400m
- 2600m
- 2800m
- 3000m
- 3200m
- 3400m
- 3600m
- 3800m
- 4000m
- 4200m
- 4400m
- 4600m
- 4800m
- 5000m
- 5200m
- 5400m
- 5600m
- 5800m
- 6000m
- 6200m
- 6400m
- 6600m
- 6800m
- 7000m
- 7200m
- 7400m
- 7600m
- 7800m
- 8000m
- 8200m
- 8400m
- 8600m
- 8800m
- 9000m
- 9200m
- 9400m
- 9600m
- 9800m
- 10000m



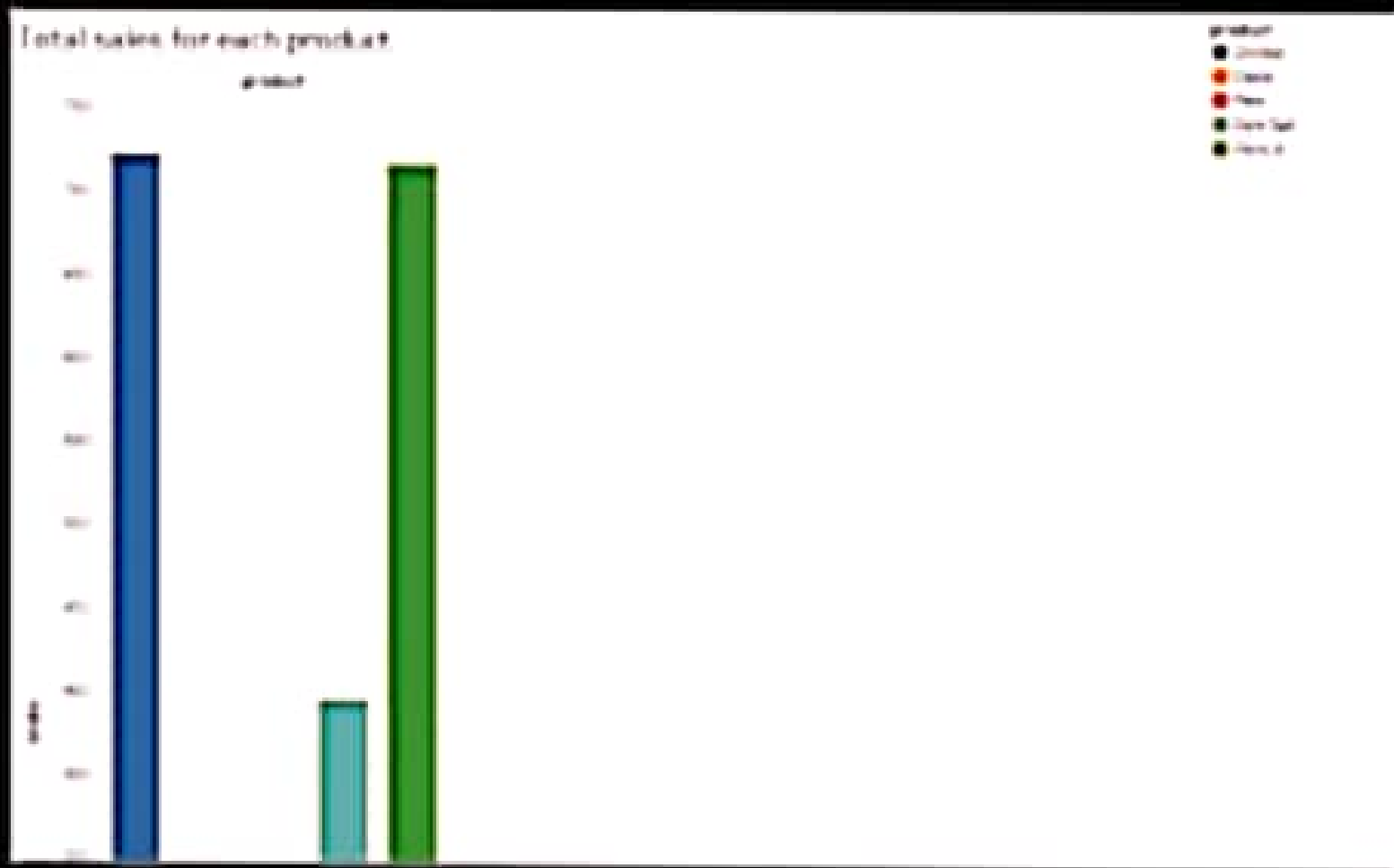
Discharge (m³/s)

- 0.0
- 0.1
- 0.2
- 0.3
- 0.4
- 0.5
- 0.6
- 0.7
- 0.8
- 0.9
- 1.0
- 1.1
- 1.2
- 1.3
- 1.4
- 1.5
- 1.6
- 1.7
- 1.8
- 1.9
- 2.0
- 2.1
- 2.2
- 2.3
- 2.4
- 2.5
- 2.6
- 2.7
- 2.8
- 2.9
- 3.0
- 3.1
- 3.2
- 3.3
- 3.4
- 3.5
- 3.6
- 3.7
- 3.8
- 3.9
- 4.0
- 4.1
- 4.2
- 4.3
- 4.4
- 4.5
- 4.6
- 4.7
- 4.8
- 4.9
- 5.0
- 5.1
- 5.2
- 5.3
- 5.4
- 5.5
- 5.6
- 5.7
- 5.8
- 5.9
- 6.0
- 6.1
- 6.2
- 6.3
- 6.4
- 6.5
- 6.6
- 6.7
- 6.8
- 6.9
- 7.0
- 7.1
- 7.2
- 7.3
- 7.4
- 7.5
- 7.6
- 7.7
- 7.8
- 7.9
- 8.0
- 8.1
- 8.2
- 8.3
- 8.4
- 8.5
- 8.6
- 8.7
- 8.8
- 8.9
- 9.0
- 9.1
- 9.2
- 9.3
- 9.4
- 9.5
- 9.6
- 9.7
- 9.8
- 9.9
- 10.0



sales vary by region and time ...

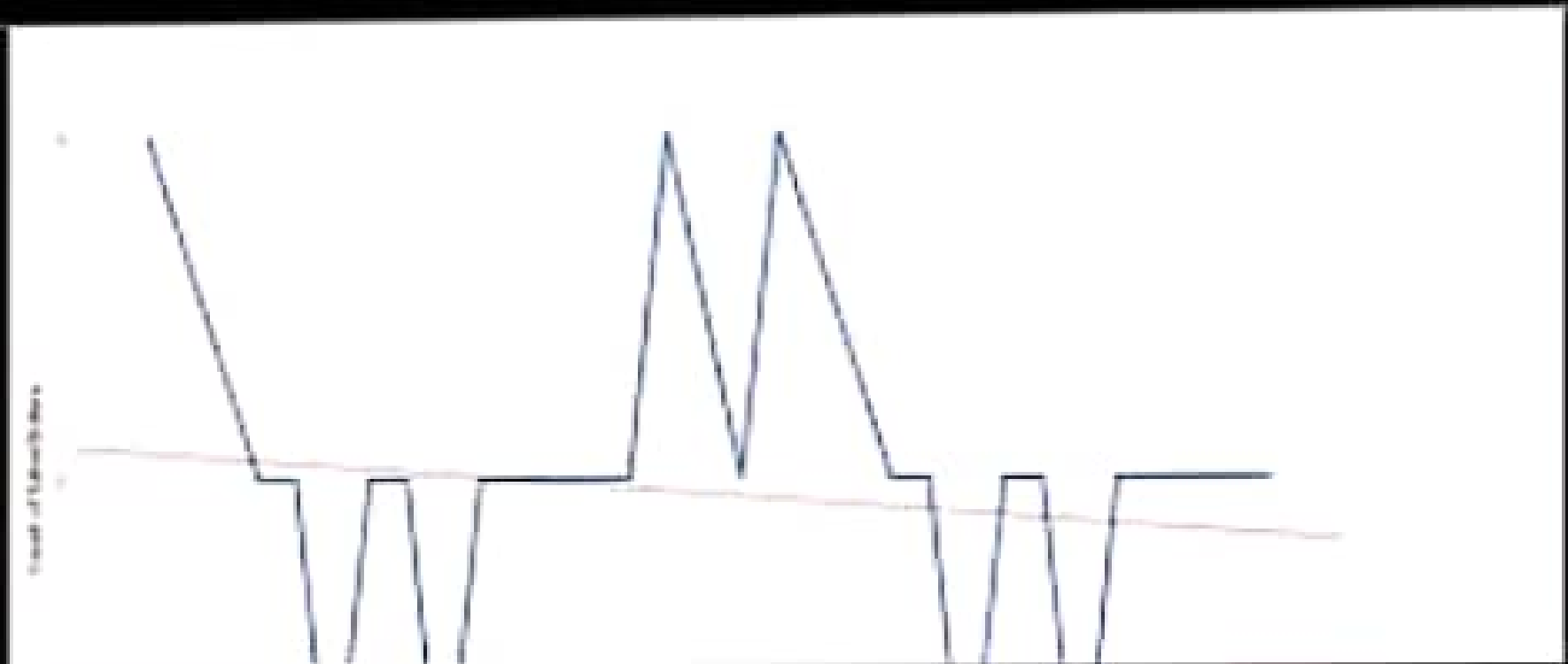




Total sales for each product



Sort By: Smallest Value



linear regression



...

