

# MADHAV ECOMMERCE SALES DASHBOARD

438K  
Sum of Amount

438K

Sum of Amount

**6K**  
Sum of Quantity

**6K**  
Sum of Quantity

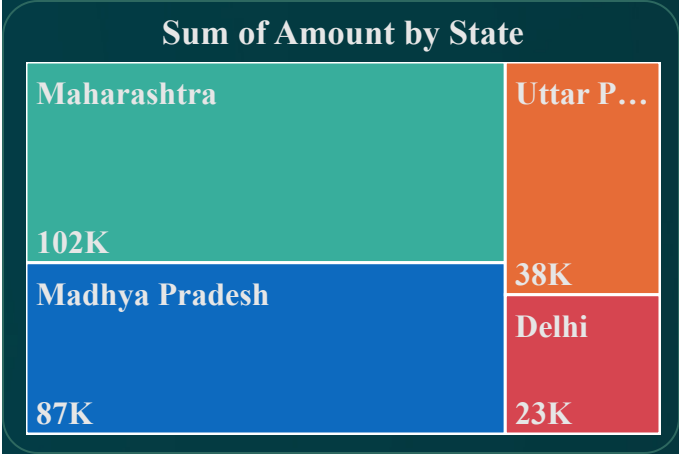
37K  
Sum of Profit

37K  
Sum of Profit

121K  
Sum of Avg

121K  
Sum of Avg

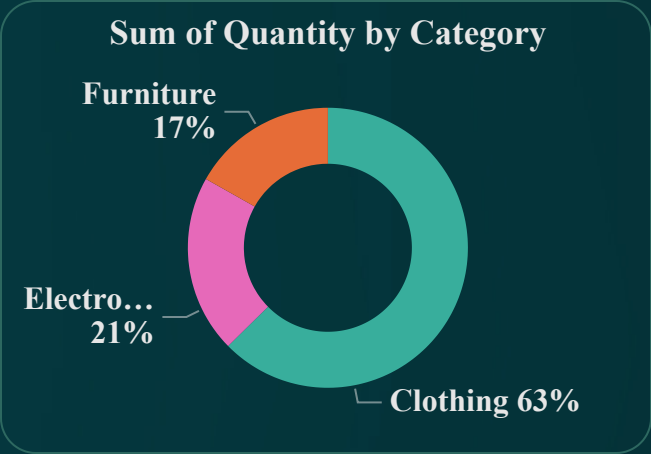
Sum of Amount by State	
Maharashtra	Uttar Pradesh
102K	38K
Madhya Pradesh	Delhi
87K	23K



### Sum of Quantity by Category


A donut chart titled 'Sum of Quantity by Category' showing the distribution of quantities across three categories. The chart is divided into three segments: a large teal segment for 'Clothing' (63%), a pink segment for 'Electro...' (21%), and an orange segment for 'Furniture' (17%). Each segment is labeled with its category name and percentage, with lines pointing to the corresponding part of the chart.

Category	Percentage
Clothing	63%
Electro...	21%
Furniture	17%



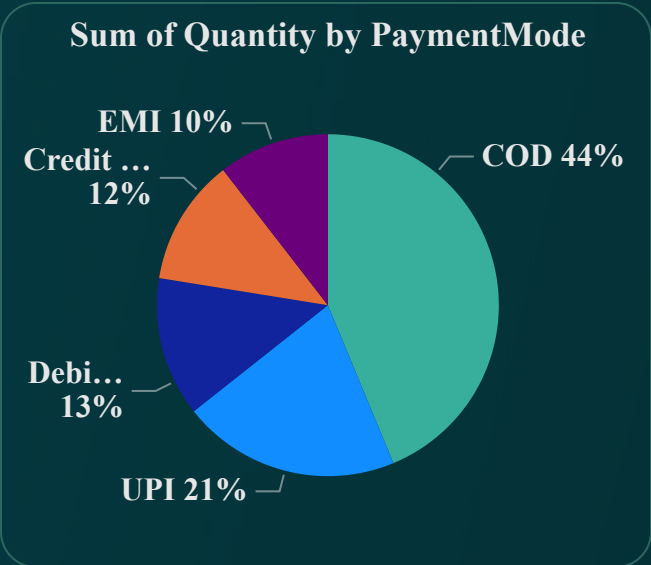
A bar chart titled "Sum of Amount by CustomerName" displays the sum of amounts for four customers. The y-axis represents the sum of amounts in thousands (K), ranging from 0K to 10K. The x-axis lists the customer names: Harivansh, Madhav, Madan Mohan, and Shiva. The bars are colored teal, blue, orange, and red respectively. The values for each customer are labeled above the bars: 9.9K for Harivansh, 9.4K for Madhav, 7.8K for Madan Mohan, and 6.3K for Shiva.

CustomerName	Sum of Amount (K)
Harivansh	9.9K
Madhav	9.4K
Madan Mohan	7.8K
Shiva	6.3K



**Sum of Quantity by PaymentMode**

PaymentMode	Percentage
COD	44%
UPI	21%
Debit Card	13%
Credit Card	12%
EMI	10%



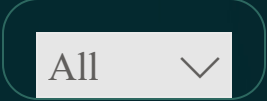
Qtr 1	Qtr 2	Qtr 3	Qtr 4
-------	-------	-------	-------

Qtr 1	Qtr 2	Qtr 3	Qtr 4
-------	-------	-------	-------

Qtr 1	Qtr 2	Qtr 3	Qtr 4
-------	-------	-------	-------

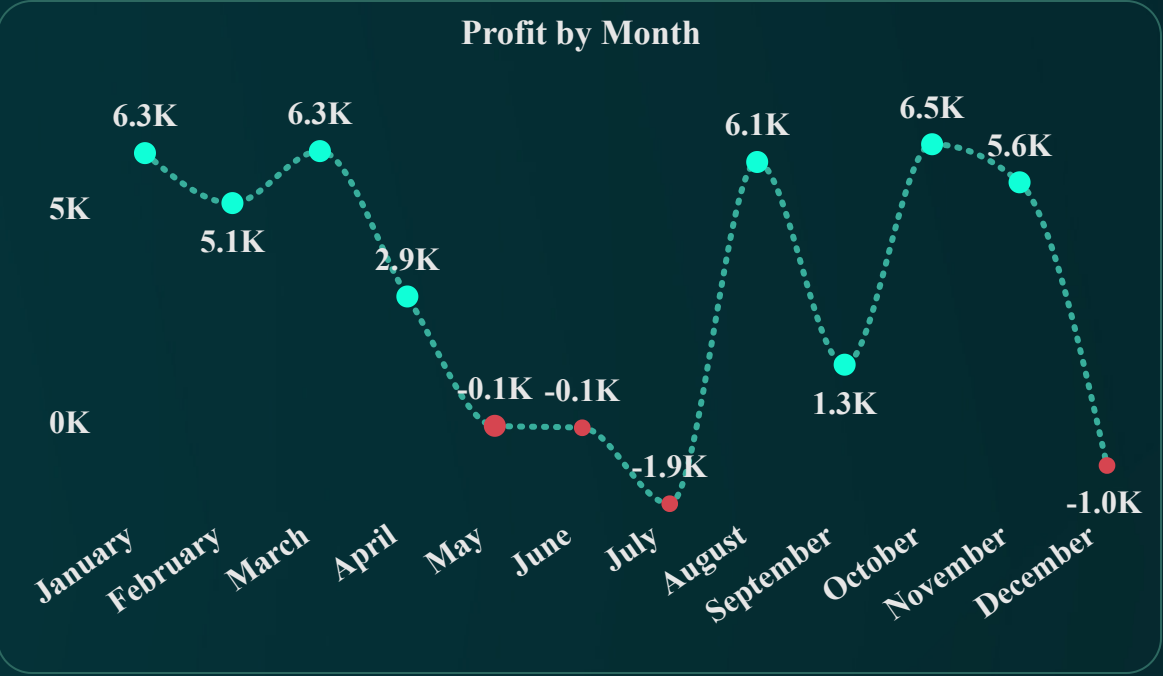
Qtr 1	Qtr 2	Qtr 3	Qtr 4
-------	-------	-------	-------

All



**Profit by Month**

Month	Profit (K)
January	6.3K
February	5.1K
March	6.3K
April	2.9K
May	-0.1K
June	-0.1K
July	-1.9K
August	6.1K
September	1.3K
October	6.5K
November	5.6K
December	-1.0K



### Sum of Profit by Sub-Category

Sub-Category	Sum of Profit
Printers	8.6K
Bookcases	6.5K
Saree	4.1K
Accessories	3.4K
Tables	3.1K

