

SALES DATA

Dashboard on Sales

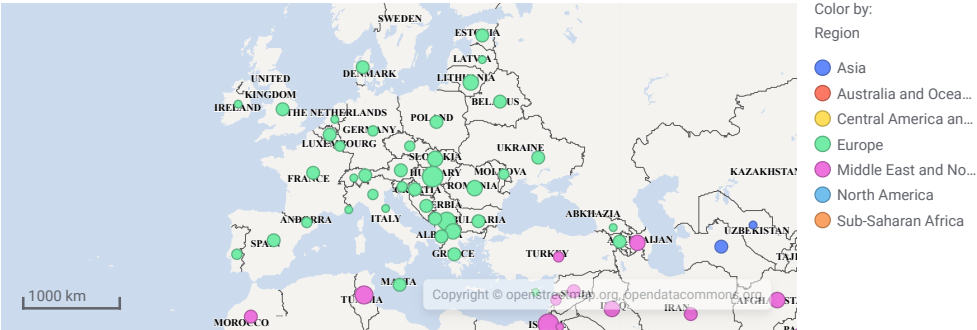
This dashboard represents the sales of our company over the globe

Detailed Analysis

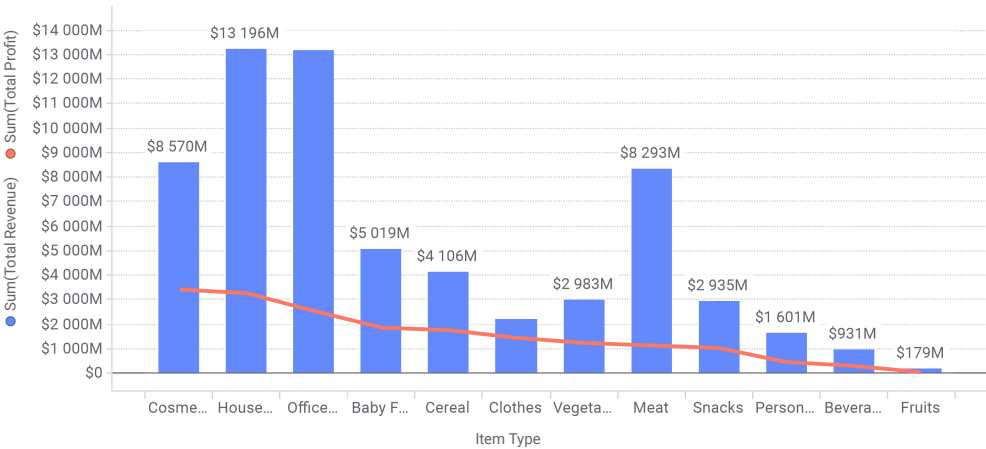
\*For any issues with the dashboard please contact: Piotr Zawodnik, email: pz@test.gmail.com.

Geographical Sales View

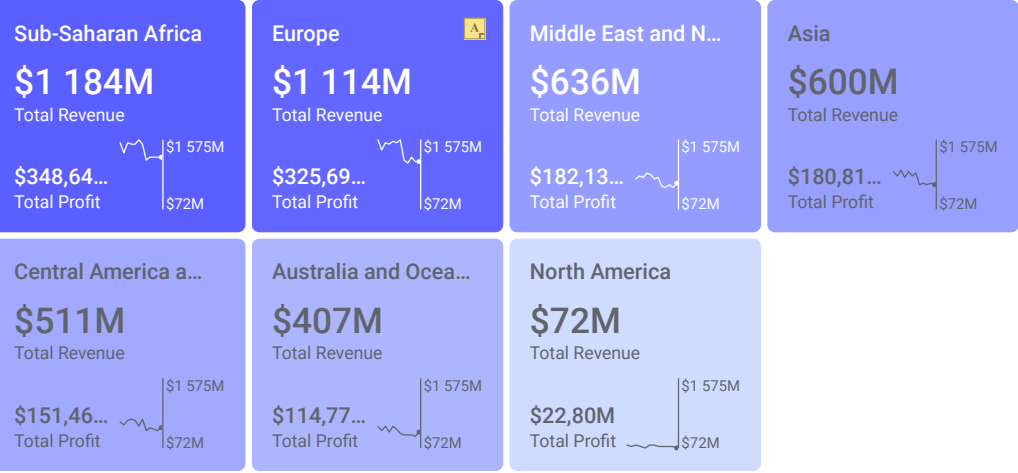
This visualization shows the sales across the globe per country



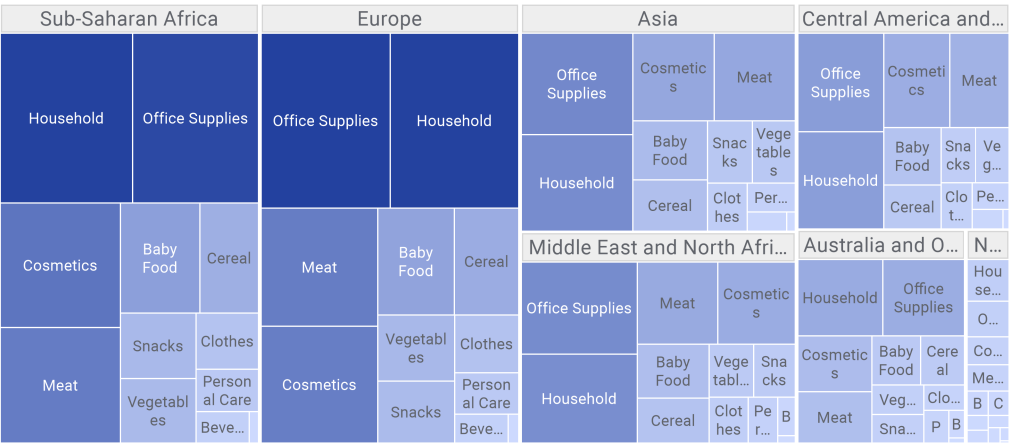
Item Types by Profit



Revenue and Profit by Region

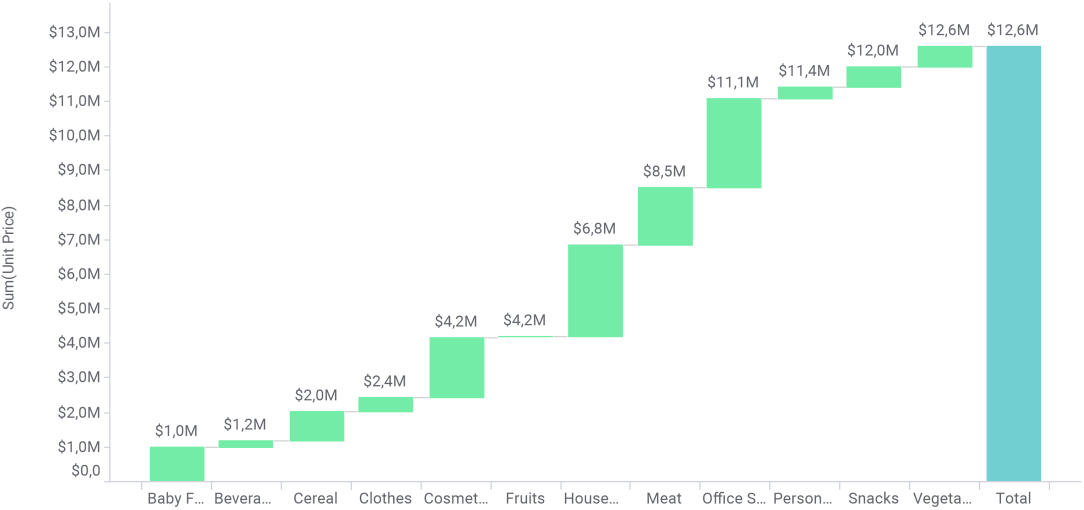


Popular Items by Region

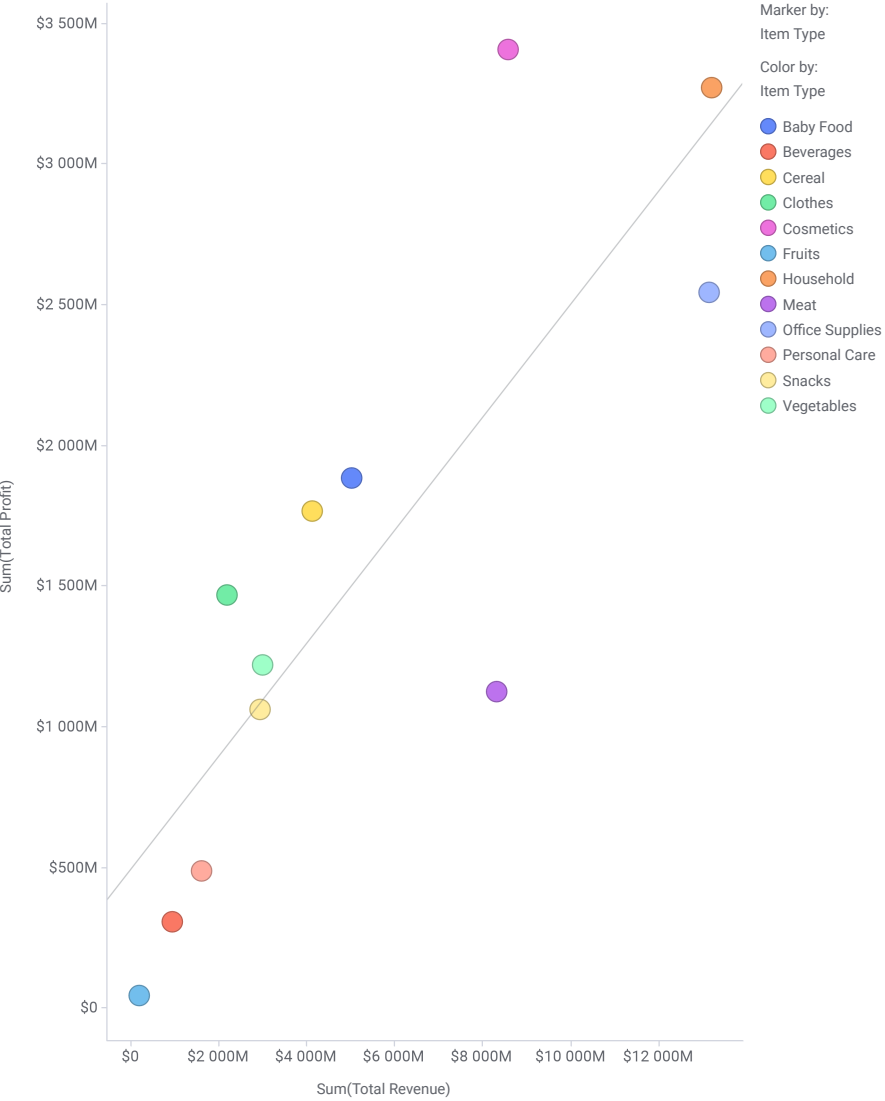


# DETAILED ITEM ANALYSIS

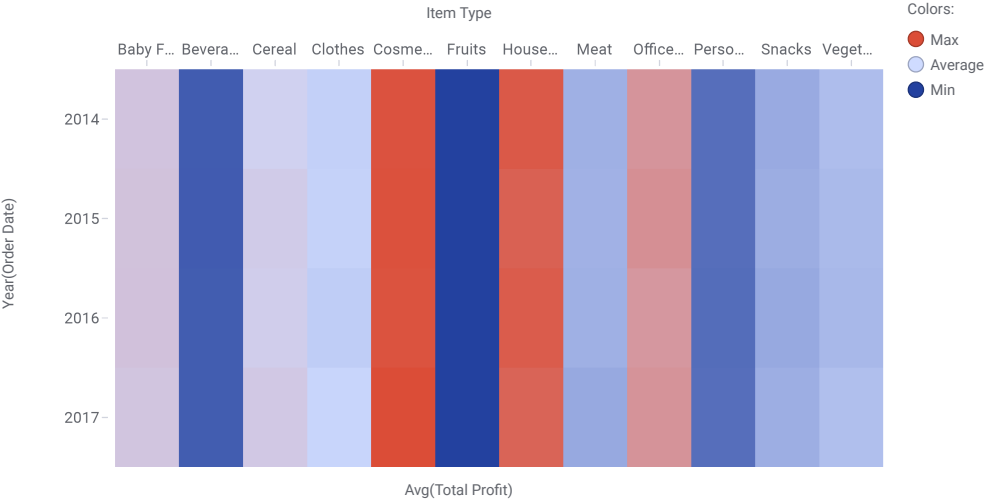
Product contribution to the Total revenue



Correlation between Total Profit vs. Total Revenue (Item type view)



Total Profit per Item Type and Order Date



FULL ORDER TABLE

Detailed level information at Order ID level sorted by Total Profit

Region	Country	Item Type	Sales Channel	Order Date	Order ID	Total Revenue	Total Profit
Sub-Saharan Africa	Comoros	Cosmetics	Online	20.06.2016	261322534	\$4,37M	\$1,74M
Middle East and North Africa	Oman	Cosmetics	Online	23.07.2015	344689023	\$4,37M	\$1,74M
Central America and the Caribbean	El Salvador	Cosmetics	Online	06.02.2015	803154075	\$4,37M	\$1,74M
Sub-Saharan Africa	The Gambia	Cosmetics	Online	13.04.2017	434881627	\$4,37M	\$1,74M
Asia	Turkmenistan	Cosmetics	Online	16.01.2014	654263579	\$4,37M	\$1,74M
Sub-Saharan Africa	Democratic R...	Cosmetics	Offline	23.05.2016	329448497	\$4,37M	\$1,74M
Europe	Austria	Cosmetics	Online	03.11.2015	377366483	\$4,36M	\$1,74M
Sub-Saharan Africa	Madagascar	Cosmetics	Offline	05.12.2014	460732972	\$4,36M	\$1,74M
Middle East and North Africa	Jordan	Cosmetics	Offline	04.08.2014	307381856	\$4,36M	\$1,73M
North America	Mexico	Cosmetics	Offline	04.09.2016	428562343	\$4,36M	\$1,73M
Europe	Georgia	Cosmetics	Online	09.10.2016	839109408	\$4,36M	\$1,73M
Sub-Saharan Africa	Sudan	Cosmetics	Online	25.12.2015	310659730	\$4,36M	\$1,73M
North America	Greenland	Cosmetics	Offline	24.06.2016	208504474	\$4,36M	\$1,73M
Sub-Saharan Africa	Equatorial Gui...	Cosmetics	Online	03.07.2016	986141240	\$4,36M	\$1,73M
Sub-Saharan Africa	Tanzania	Cosmetics	Offline	27.11.2015	378785693	\$4,35M	\$1,73M
Sub-Saharan Africa	Sudan	Cosmetics	Online	09.07.2015	470161044	\$4,35M	\$1,73M
Europe	Denmark	Cosmetics	Online	30.12.2015	490369021	\$4,35M	\$1,73M
Europe	Slovenia	Cosmetics	Online	25.05.2015	783013474	\$4,35M	\$1,73M
Sub-Saharan Africa	Namibia	Cosmetics	Offline	04.02.2017	995569312	\$4,34M	\$1,73M
Asia	North Korea	Cosmetics	Offline	28.03.2017	261389911	\$4,34M	\$1,73M
Australia and Oceania	Tuvalu	Cosmetics	Online	05.02.2014	957755315	\$4,34M	\$1,73M
Middle East and North Africa	Qatar	Cosmetics	Online	04.10.2016	842218196	\$4,34M	\$1,73M
Europe	France	Cosmetics	Offline	02.12.2015	558494985	\$4,34M	\$1,73M
Asia	Vietnam	Cosmetics	Online	23.11.2015	680858218	\$4,34M	\$1,73M
Asia	Maldives	Cosmetics	Online	25.02.2015	807682073	\$4,34M	\$1,73M
Sub-Saharan Africa	Zambia	Cosmetics	Online	14.05.2015	606412971	\$4,34M	\$1,73M
Sub-Saharan Africa	Mozambique	Cosmetics	Online	24.11.2016	775511443	\$4,34M	\$1,73M
Europe	Lithuania	Cosmetics	Offline	19.06.2016	211613261	\$4,34M	\$1,72M
Middle East and North Africa	Iran	Cosmetics	Offline	09.12.2015	137168014	\$4,34M	\$1,72M
Sub-Saharan Africa	Lesotho	Cosmetics	Offline	04.01.2016	670078313	\$4,34M	\$1,72M
Europe	Croatia	Cosmetics	Offline	21.03.2015	141628634	\$4,33M	\$1,72M
Sub-Saharan Africa	Uganda	Cosmetics	Online	26.07.2017	716813552	\$4,33M	\$1,72M
Sub-Saharan Africa	South Africa	Cosmetics	Offline	23.01.2017	520005071	\$4,33M	\$1,72M
Asia	Brunei	Cosmetics	Offline	05.05.2016	524465692	\$4,33M	\$1,72M
Sub-Saharan Africa	Liberia	Cosmetics	Offline	13.03.2016	358645093	\$4,33M	\$1,72M
Europe	Czech Republic	Cosmetics	Online	21.02.2015	209754598	\$4,33M	\$1,72M
Australia and Oceania	Australia	Cosmetics	Offline	04.02.2015	454481065	\$4,33M	\$1,72M
Sub-Saharan Africa	Cape Verde	Cosmetics	Offline	06.05.2017	619118916	\$4,33M	\$1,72M
Asia	Tajikistan	Cosmetics	Online	07.07.2017	662576282	\$4,33M	\$1,72M
Asia	Sri Lanka	Cosmetics	Online	16.02.2017	753951632	\$4,33M	\$1,72M
Sub-Saharan Africa	Burkina Faso	Cosmetics	Offline	07.03.2014	471411168	\$4,33M	\$1,72M
Sub-Saharan Africa	Mauritania	Cosmetics	Online	10.11.2015	806330239	\$4,32M	\$1,72M
Sub-Saharan Africa	Zambia	Cosmetics	Offline	17.04.2017	564881646	\$4,32M	\$1,72M
North America	Mexico	Cosmetics	Offline	26.06.2017	485975778	\$4,32M	\$1,72M

Total Profit per Item Type and Order Date

Item Type	Year(Order Date)			
	2014	2015	2016	2017
Cosmetics	\$943,16M	\$942,22M	\$954,13M	\$568,61M
Household	\$970,48M	\$884,91M	\$925,68M	\$491,42M
Office Supplies	\$706,48M	\$747,74M	\$681,32M	\$409,91M
Baby Food	\$524,99M	\$533,00M	\$524,65M	\$302,00M
Cereal	\$463,68M	\$510,82M	\$502,36M	\$291,58M
Clothes	\$399,46M	\$409,40M	\$420,55M	\$239,64M
Vegetables	\$347,74M	\$340,55M	\$331,86M	\$202,09M
Snacks	\$303,61M	\$305,73M	\$276,81M	\$174,52M
Meat	\$330,53M	\$319,52M	\$309,38M	\$164,94M
Personal Care	\$134,24M	\$137,69M	\$138,99M	\$80,10M
Beverages	\$85,03M	\$82,16M	\$88,34M	\$51,84M
Fruits	\$12,72M	\$13,23M	\$12,89M	\$7,32M

Colors:  
● \$500,00M - M...  
○ \$99,99M - \$5...  
● Min - \$99,99M

Item Type

Sum(Total Profit)