

# FINANCIAL ANALYTICS DASHBOARD

Total Companies

459


Total market Capital

13.25M

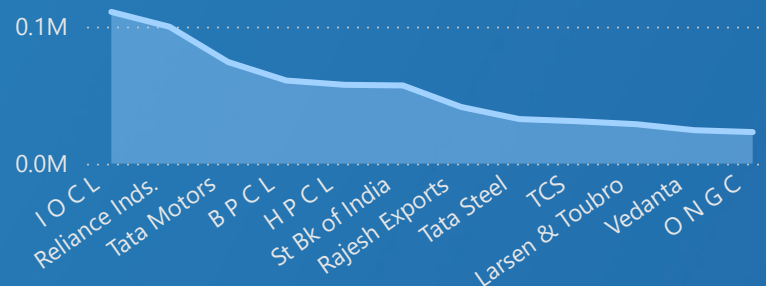
Total Sales

1.75M

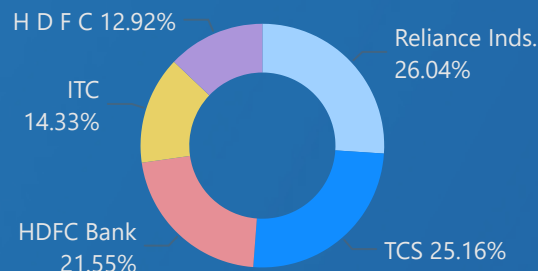
Top companies by Sales



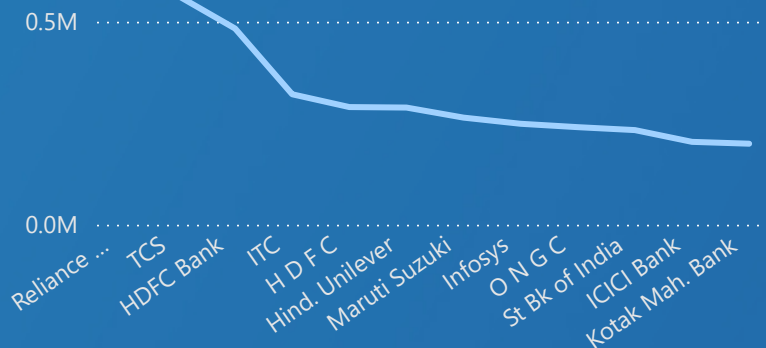
Sales by Companies



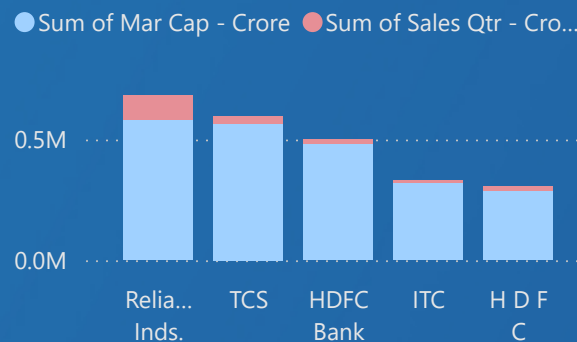
Top Companies by Market Capital



Market Capital by Companies



Top Companies by Sales and Market Capital



Name	Average of Sales Qtr - Crore	Average of Mar Cap - Crore
Zydus Wellness	132.40	4,921.45
Zensar Tech.	793.76	4,066.42
Zee Entertainmen	1,838.07	54,817.89
Yes Bank	5,070.30	71,028.13
Wockhardt	1,005.30	8,428.58
Wipro	13,669.00	1,31,840.57
Whirlpool India	958.01	18,254.06
Westlife Develop	305.19	5,145.88
Welspun India	1,397.95	6,520.67
Welspun Corp	2,304.16	4,103.05
WABCO India	649.91	13,843.64
VST Inds.	238.97	5,109.25
VRL Logistics	489.34	3,824.69
Voltas	1,374.67	18,453.44