

Amazon Sales Analysis

YTD sales
146K


QTD Sales
146K

YTD Products Sold
988

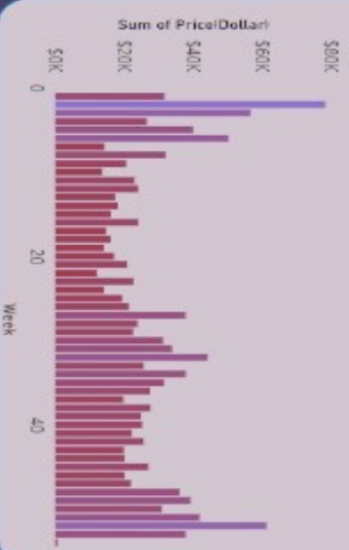
YTD Reviews
81K



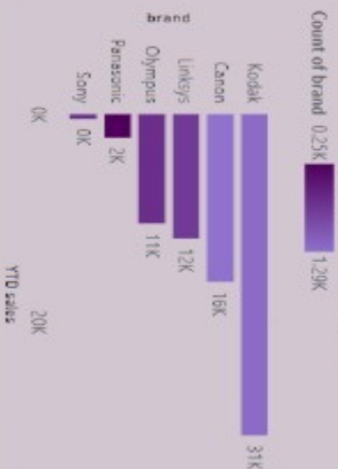
Sales by Month



Sales by Week



Top 5 Brands by YTD Sales



Top 5 Brands by YTD Reviews



Filters

Visualizations

Data

Search

- ▼ Date table
 - > Date
 - Month
 - Month Number
 - Week
- ▼ electronics
 - brand
 - category
 - item_id
 - model_attr
 - Number of revi...
 - Order_date
 - Price(Dollar)
 - QTD Sales
 - rating
 - user_id
 - year
 - YTD Products S...
 - YTD Reviews
 - YTD sales