

HR Analysis Dashboard

141
Count of EmployeeID

39
Average of Age

₹ 71K
Average of MonthlyIncome

8
Average of TenureYears

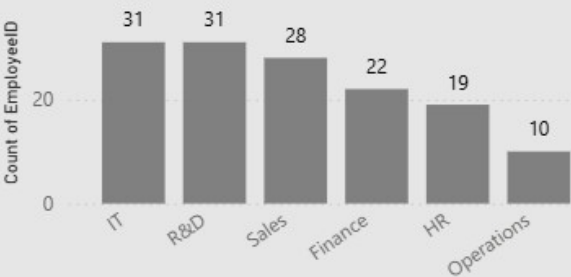
Sum of PerformanceRating
0 365 730

Count of SalaryBand
by TenureYears
3

Performanc... ▾

- ☐ Below Expe...
- ☐ Exceeds Exp...
- ☐ Meets Expe...
- ☐ Outstanding

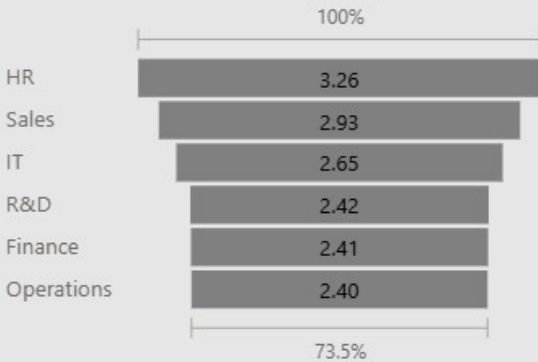
Count of Employee by Department



Gender Distribution



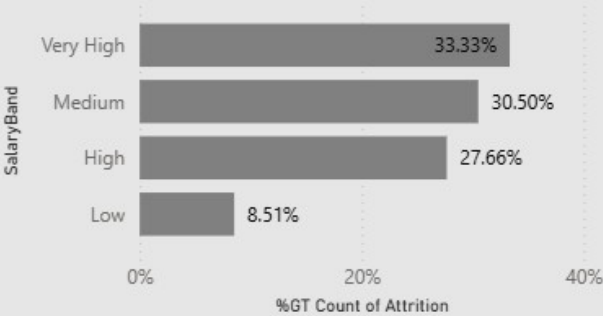
Average of WorkLifeBalance by Department



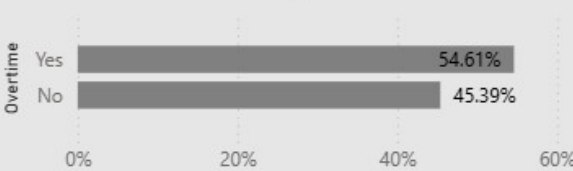
Department ▾

- ☐ Finance
- ☐ HR
- ☐ IT
- ☐ Operations
- ☐ R&D
- ☐ Sales

%GT Count of Attrition by SalaryBand



%GT Count of Attrition by Overtime



Count of Attrition by TenureYears



MonthlyIncome

