

HR. Attrition Dashboard

Department

Human Resources

Research &
Development

Sales

Count of Employee

1470

Count of Attrition

237

Attrition Rate

16%

Average age

37

Avg Age

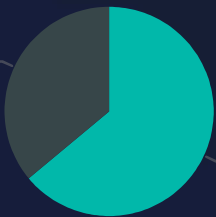
6.50K

Avg Working Years

7

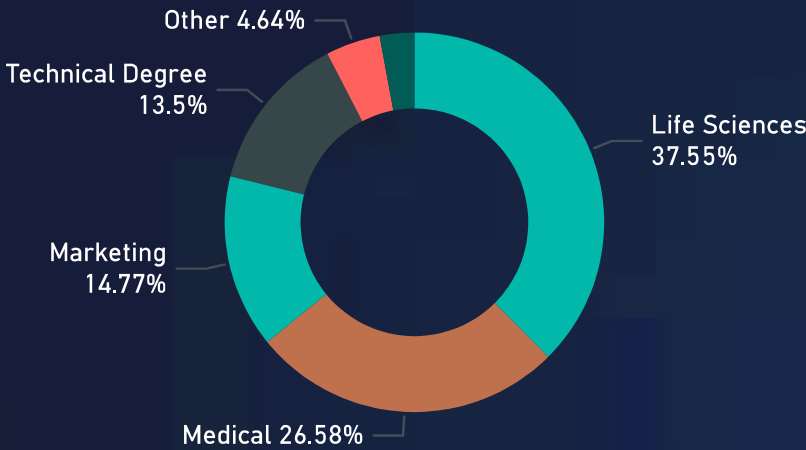
Attrition by Age

Female
79

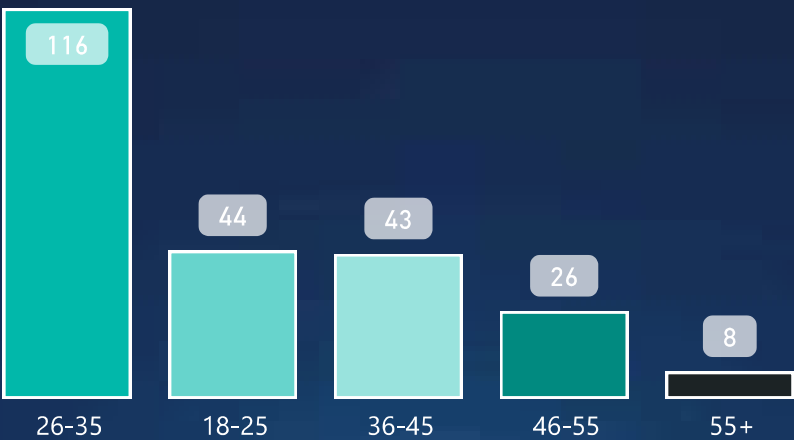


Male 140

Attrition by Education



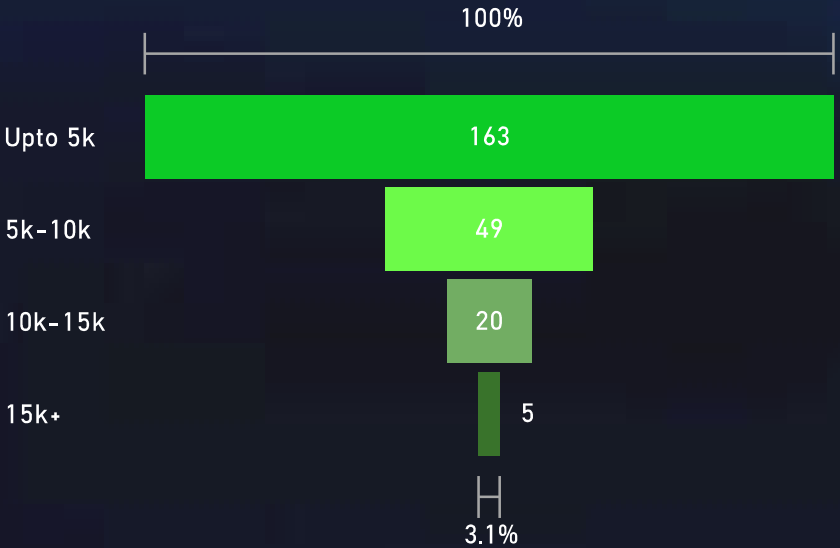
Attrition by Age



Attrition JobSatisfaction Review

JobRole	1	2	3	4	Total
Sales Representative	7	10	9	7	33
Sales Executive	16	9	18	14	57
Research Scientist	13	10	15	9	47
Research Director	0	1	1	0	2
Manufacturing Director	2	2	4	2	10
Manager	1	2	1	1	5
Laboratory Technician	20	8	21	13	62
Human Resources	5	2	3	2	12
Healthcare Representative	2	2	1	4	9
Total	66	46	73	52	237

Attrition by Salary



Attrition by Working years



Attrition by Jobs

