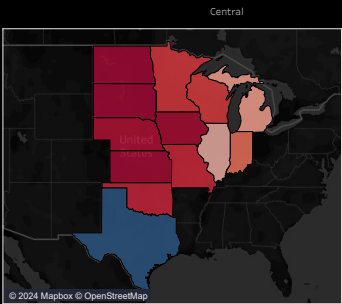


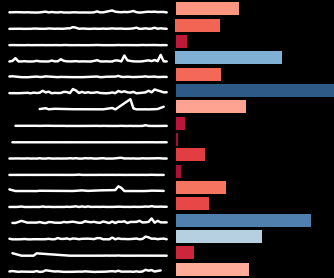
Sales Comparison by Region

Primary Region

First Order Date: 03-01-2014  
Total Sales: \$501,240  
Average Sales per Order: \$216  
No. of Customers: 629  
No. of Orders: 1,175  
No. of Products in Sale: 1,310

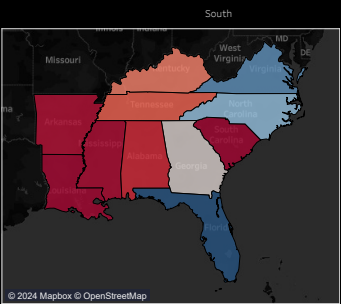


Sub-Catego...	Sales	Min. Sales	Max. Sales
Accessories	\$33,956.08	\$1.98	\$1,928.78
Appliances	\$23,582.03	\$0.44	\$2,405.20
Art	\$5,765.34	\$1.34	\$209.94
Binders	\$56,923.28	\$0.56	\$9,892.74
Bookcases	\$24,157.18	\$67.99	\$2,396.27
Chairs	\$85,230.65	\$26.64	\$3,504.90
Copiers	\$37,259.57	\$319.98	\$17,499.95
Envelopes	\$4,636.87	\$1.63	\$604.66
Fasteners	\$778.03	\$1.81	\$58.37
Furnishings	\$15,254.37	\$1.89	\$1,336.44
Labels	\$2,451.47	\$2.09	\$491.55
Machines	\$26,797.38	\$83.90	\$8,159.95
Paper	\$17,491.90	\$3.53	\$629.10
Phones	\$72,403.28	\$5.50	\$2,735.95
Storage	\$45,930.11	\$8.72	\$1,554.94
Supplies	\$9,467.37	\$1.74	\$4,164.05
Tables	\$39,154.97	\$66.64	\$2,678.94



Secondary Region

First Order Date: 06-01-2014  
Total Sales: \$391,722  
Average Sales per Order: \$242  
No. of Customers: 512  
No. of Orders: 822  
No. of Products in Sale: 1,057



Sub-Catego...	Sales	Min. Sales	Max. Sales
Accessories	\$27,276.75	\$1.58	\$2,249.91
Appliances	\$19,525.33	\$5.20	\$2,104.55
Art	\$4,655.62	\$1.34	\$265.86
Binders	\$37,030.34	\$1.17	\$6,354.95
Bookcases	\$10,899.36	\$61.96	\$1,628.82
Chairs	\$45,176.45	\$33.94	\$2,803.92
Copiers	\$9,299.76	\$479.98	\$2,999.95
Envelopes	\$3,345.56	\$2.90	\$311.15
Fasteners	\$503.32	\$1.98	\$55.10
Furnishings	\$17,306.68	\$2.78	\$1,196.86
Labels	\$2,353.18	\$2.61	\$491.55
Machines	\$53,890.96	\$32.98	\$22,638.48
Paper	\$14,150.98	\$3.42	\$629.10
Phones	\$58,204.44	\$7.92	\$4,967.90
Storage	\$35,768.06	\$4.46	\$1,801.62
Supplies	\$8,318.93	\$2.94	\$4,164.05
Tables	\$43,916.19	\$79.97	\$4,297.64

