

Credit Card Transaction Report

Revenue

55M

Total Amount

45M

Total Interest

7.84M

Count

656K

Card_Category Sum of Revenue Sum of Total_Trans_Amt Sum of Interest_Ear

Platinum	1135608	953314	16
Gold	2454072	2024078	37
Silver	5586332	4586746	81
Blue	46139398	36957875	649
Total	55315410	44522013	784

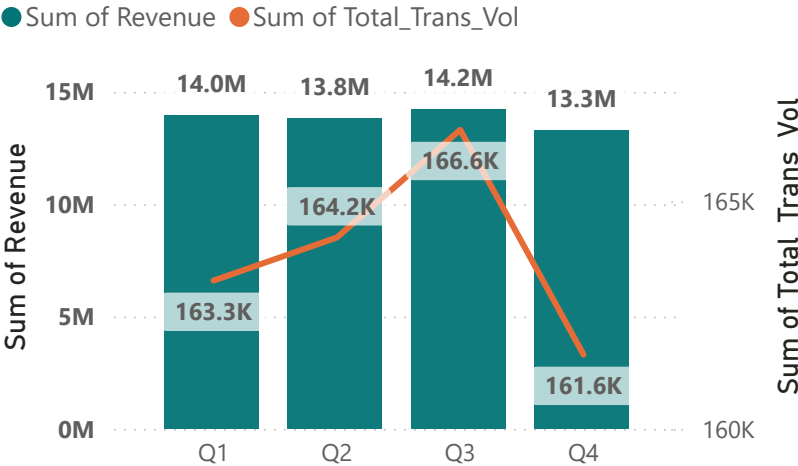
Q4

Q3

Q2

Q1

Qtr Revenue and total trans count



Week_Start_Date

All

F

M

Silver

Blue

Gold

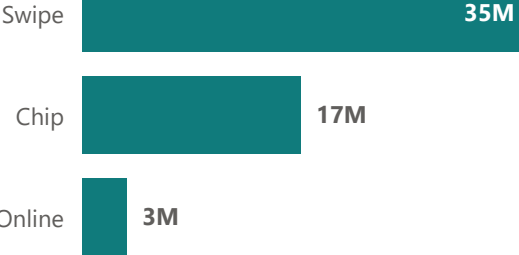
Platinum

Med

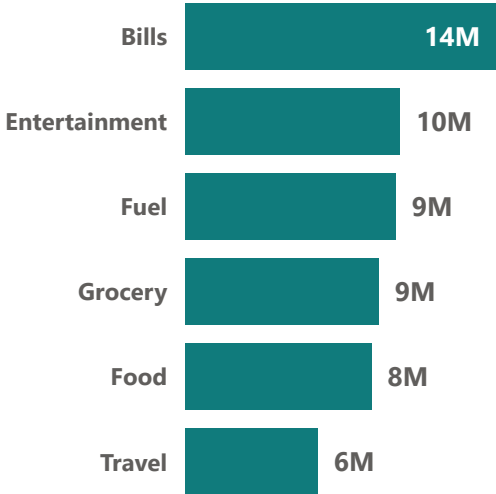
Low

High

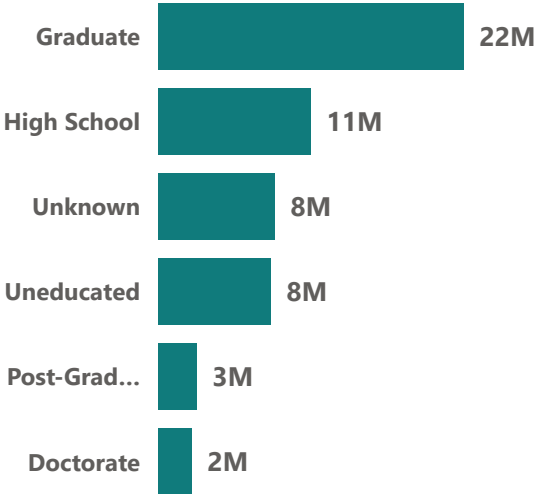
Revenue by Usechip



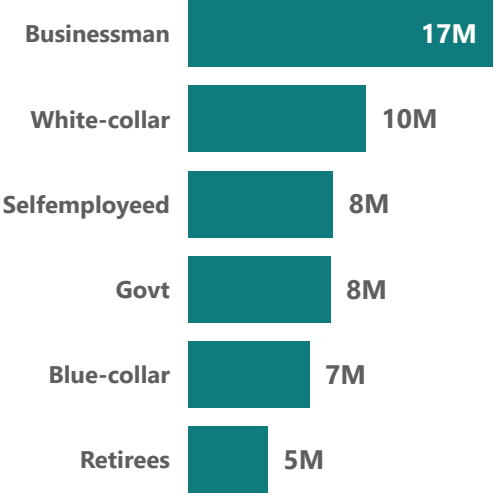
Revenue by Expenditure




Revenue by Education level



Revenue by Job



Revenue by Card



Credit Card Customer Report

Revenue

55M

Income

576M

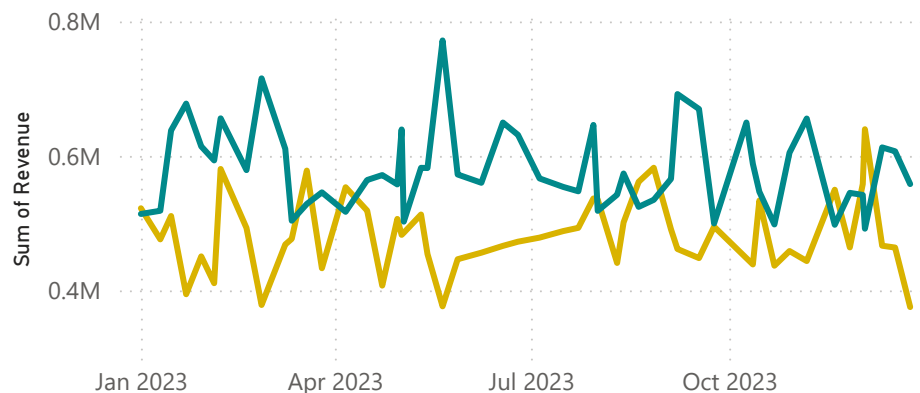
Total Interest

7.84M

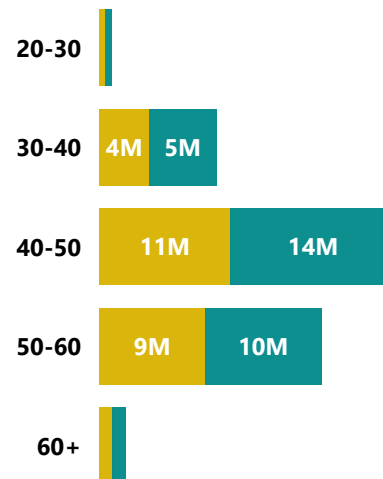
CSS

3.19

Revenue by Week



Revenue by Age Group



Q4

Q3

Q2

Q1

Week_Start_Date

All

M

F

30M

25M

Silver

Blue

Gold

Platinum

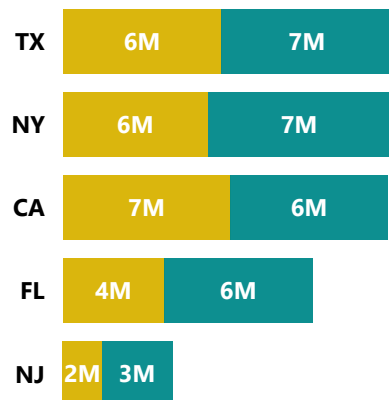
Swipe

Online

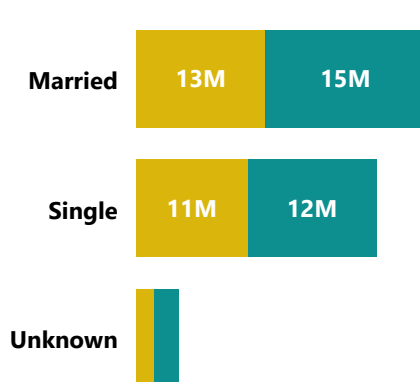
Chip

Customer_Job	Sum of Revenue	Sum of Interest_Earned	Sum of Income
Blue-collar	6904279	952801	72262158
Businessman	17387832	2539390	186959919
Govt	8111701	1160016	88773989
Retirees	4535184	630359	48675030
Selfemployeed	8261758	1119742	75313288
White-collar	10114656	1441074	103930055
Total	55315410	7843382	575914439

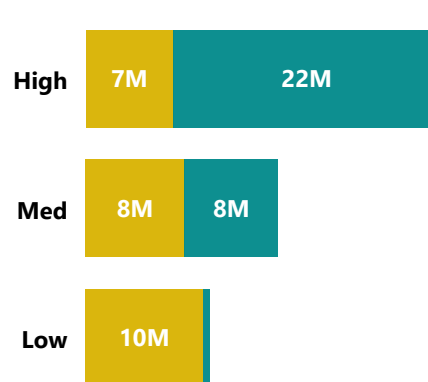
Revenue by Top 5 State



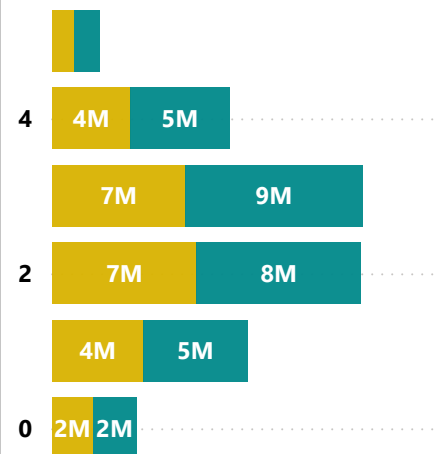
Revenue by Marital Status



Revenue by Income



Revenue by Dependent



Revenue by Education

