














































No.	Test Image	Image it matched most against	Confidence (Score)
1			0.737
2			0.665
3			0.668
4			0.588

5			0.753
6			0.644
7			0.831
8			0.332
			0.255

9			0.451
			0.292
10			0.748
11			0.546
12			0.576

13			0.533
14			0.387
			0.244
15			0.418
			0.407

16			0.653
17			0.542
18			0.700
19			0.533
20			0.372
			0.272