

69

Total Customers

23%

Churn Rate %

3M


Total Revenue

37.22K

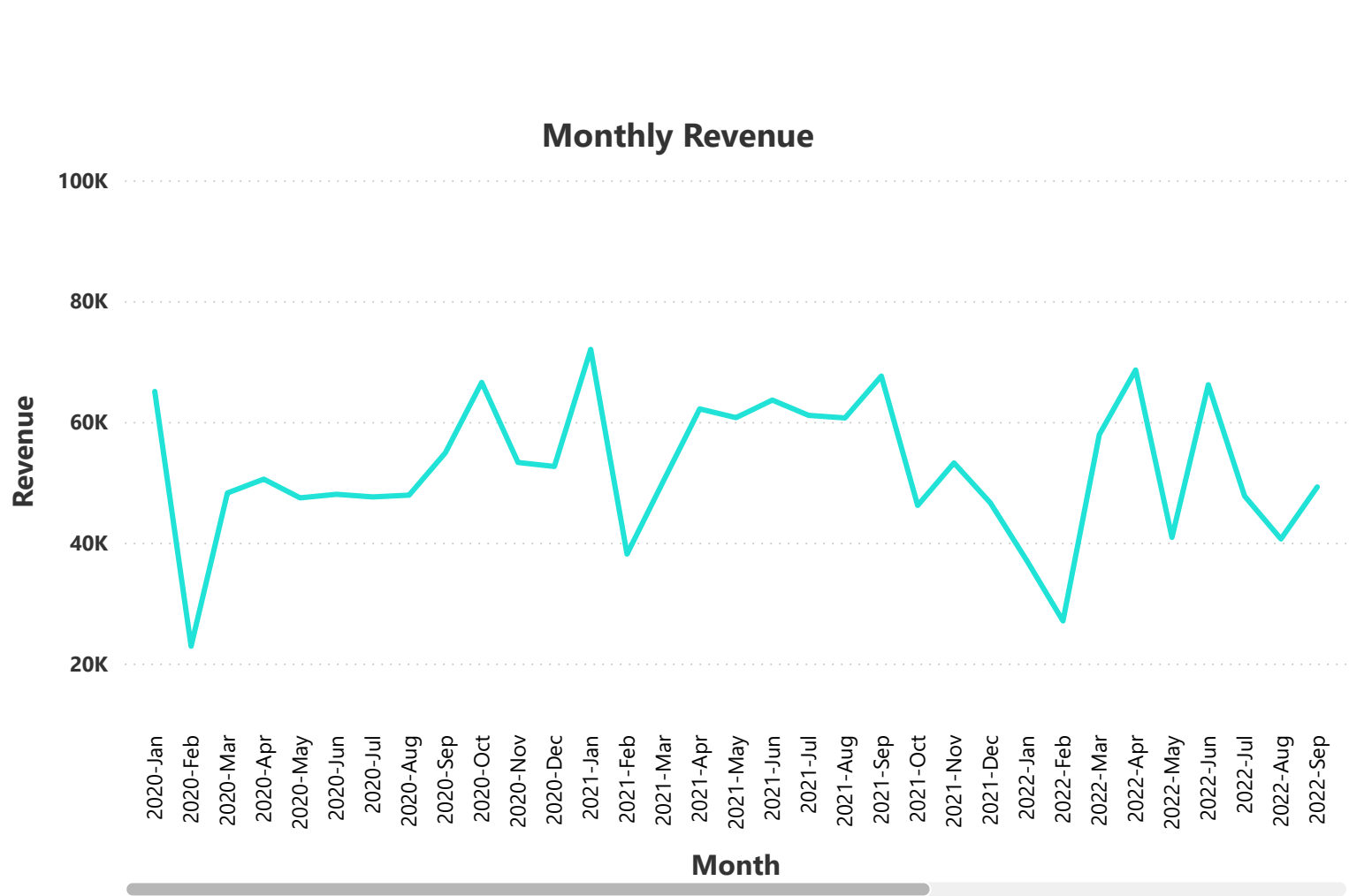
ARPU



Churn Rate is 30% That is very High



Average Revenue Per



Contract Type

☐ Annual

☐ Monthly

☐ Quarterly

Region

☐ East

☐ North

☐ South

☐ West

Segment

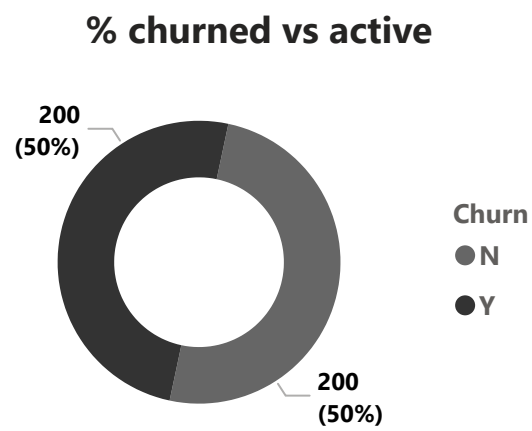
☐ Consumer

☒ Corporate

☐ SMB

51.36K

Avg Monthly Revenue



| CustomerID | Segment   | Sum of TenureMonths | Churn | Total Revenue |
|------------|-----------|---------------------|-------|---------------|
| 1003       | Consumer  | 47                  | N     | 17614         |
| 1026       | Consumer  | 47                  | N     | 70670         |
| 1098       | SMB       | 47                  | Y     | 50798         |
| 1150       | Corporate | 47                  | N     | 25136         |
| 1165       | SMB       | 47                  | N     | 59987         |
| 1092       | Consumer  | 46                  | N     | 9324          |
| 1116       | SMB       | 46                  | N     | 13678         |
| 1128       | Corporate | 46                  | N     | 52310         |
| 1140       | Corporate | 46                  | N     | 71553         |
| 1024       | Consumer  | 45                  | N     | 21787         |
| Total      |           | 4779                |       | 7443258       |

