

Bug Report

#SL 01

Issue: Verify Proper Logo and Spelling or Grammatical mistakes

Reproducing steps:

1. Go to <https://app-aims.batterylowglobal.com/login>

Module: Login

Screenshot:



Expected Result: There will be a Tagline under the logo and “Sign in” will be the heading instead of “Create account”

#SL 02

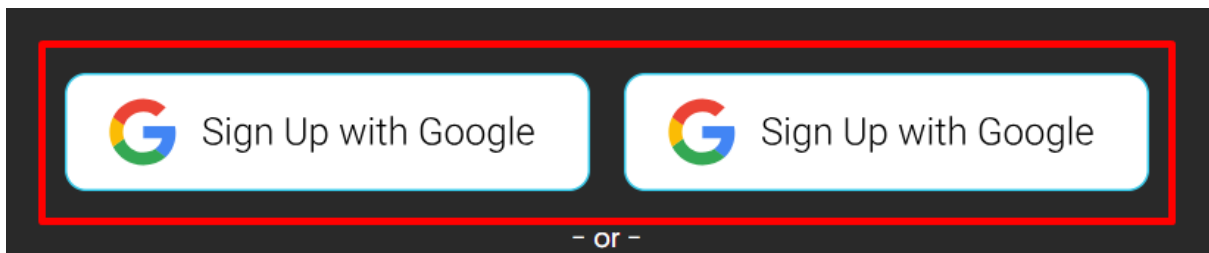
Issue: Verify Sign-in with the social media links.

Reproducing Steps:

1. Go to <https://app-aims.batterylowglobal.com/login>
2. Click on the “Sign in with Facebook” button or “Sign in with Google” button

Module: Login (Brand & Influencer)

Screenshot:



Expected result: The user should be able to sign in with Google or Facebook. The texts of the fields should be accurate.

#SL 03

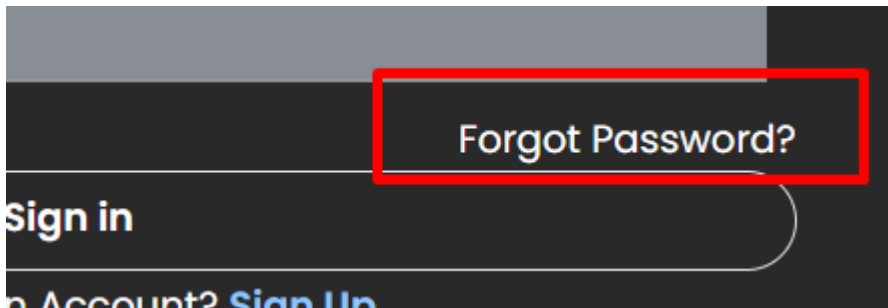
Issue: Verify the Forgot Password field in Login Functionality.

Reproducing Steps:

1. Go to <https://app-aims.batterylowglobal.com/login>
2. Click on the "Forgot Password?" field.

Module: Login (Brand & Influencer)

Screen Shot:



Expected result: Should be able to reset the user password.

#SL 04

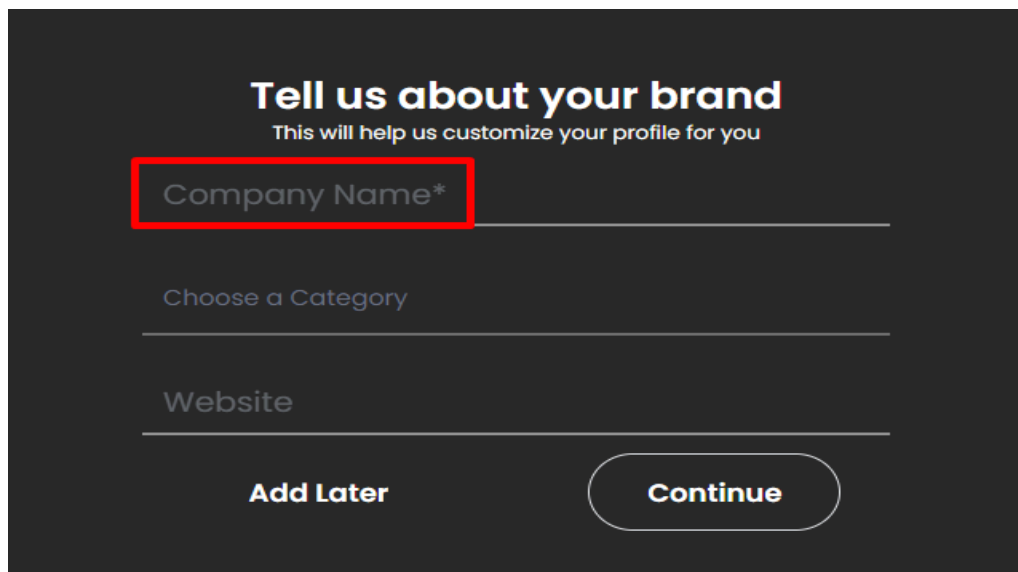
Issue: Validation doesn't work in Brand info form

Reproducing steps:

1. Go to <https://app-aims.batterylowglobal.com/signup>
2. Click on the Create account button with the valid credential
3. Click on "Continue" at <https://app-aims.batterylowglobal.com/brand-info> without giving any credentials.

Module: Brand-info

Screen Shot:

A screenshot of a form titled "Tell us about your brand" with the subtitle "This will help us customize your profile for you". The form contains three input fields: "Company Name*", "Choose a Category", and "Website". The "Company Name*" field is highlighted with a red rectangular box. At the bottom of the form, there are two buttons: "Add Later" and "Continue".

Expected Result: Company Name is a mandatory field because it has an asterisk. So it shouldn't continue without filling up this field at least.

#SL 05

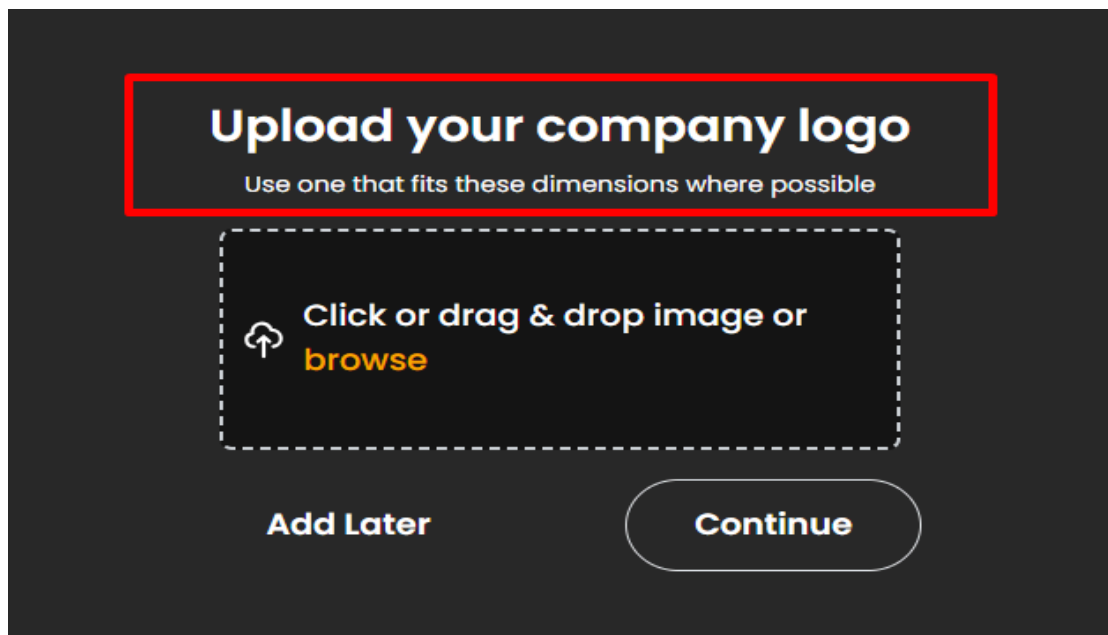
Issue: Verify the headline of the form

Reproducing steps:

1. Go to <https://app-aims.batterylowglobal.com/signup> and create an account as an Influencer
2. Check the form of <https://app-aims.batterylowglobal.com/influencer-image-upload>

Module: influencer-image-upload

Screen Shot:



Expected Result: The Heading and Description of this form should change as per the design.

#SL 06

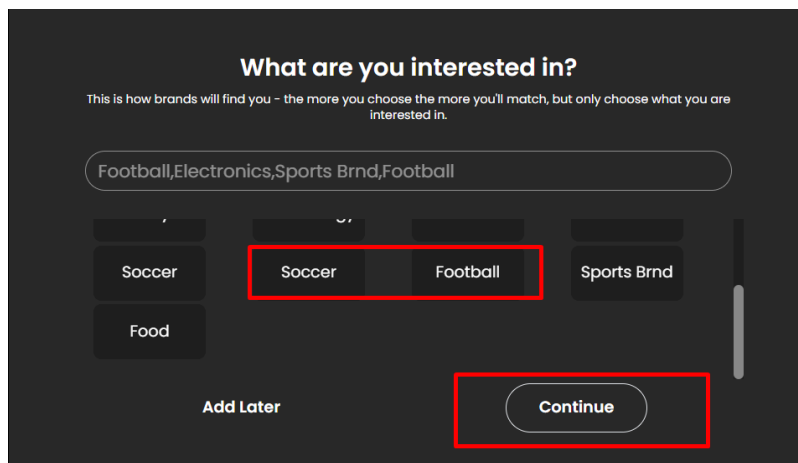
Issue: Unable to continue and no blinking hover over the Text button.

Reproducing steps:

1. Go to <https://app-aims.batterylowglobal.com/signup> and create an account as an Influencer.
2. Check the textbox on https://app-aims.batterylowglobal.com/influencer_interest

Module: influencer_interest

Screen Shot:



Expected Result: These buttons should be hovering when the mouse cursor is pointed and clicking the continue button should visit the next stage.

#SL 07

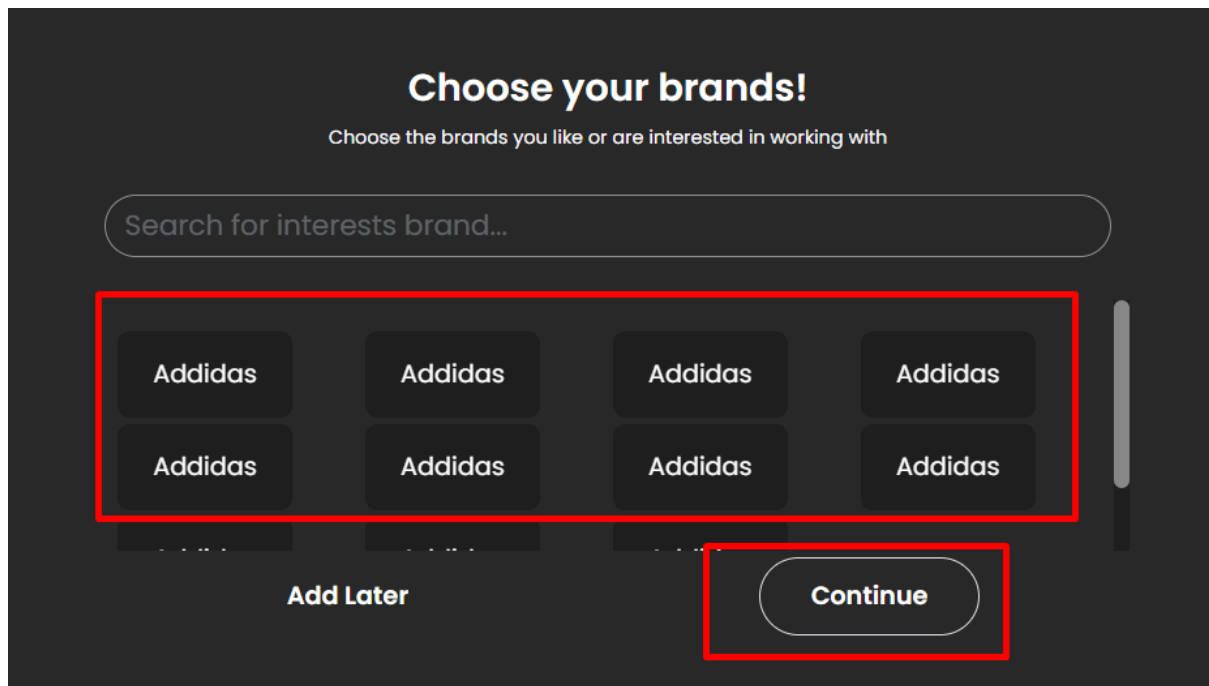
Issue: Unable to continue, All Brand names are similar and the logo is missing.

Reproducing steps:

1. Go to <https://app-aims.batterylowglobal.com/signup> and create an account as an Influencer.
2. Check on https://app-aims.batterylowglobal.com/influencer_interestedBrands

Module: influencer_interestBrands

Screen Shot:



Expected Result: The brand name has to be different and all the brand logos should be added in these fields and clicking the continue button should visit the next stage. The Continue button name should be changed to "Submit".

#SL 08

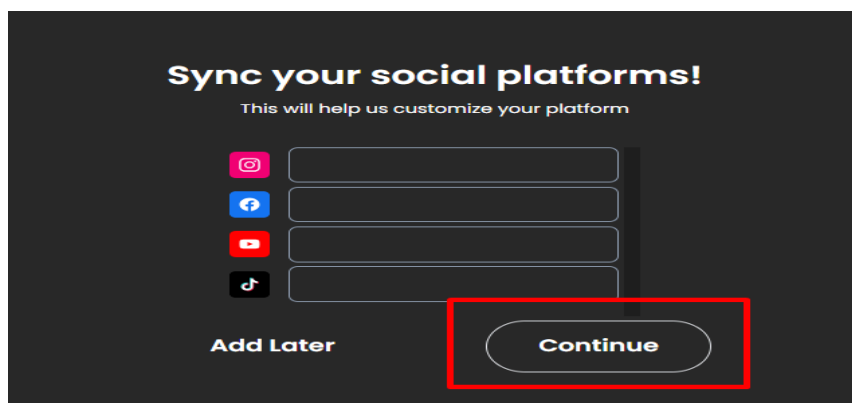
Issue: Verify the Button names

Reproducing steps:

1. Go to <https://app-aims.batterylowglobal.com/signup> and create an account as a Brand.
2. Check on <https://app-aims.batterylowglobal.com/brand-social-links>

Module: brand-social-links

Screen Shot:



Expected Result: The button name should be "Submit" instead of "Continue"

#SL 09

Issue: Verify the navigation buttons of every field of sign-up and sign-in functionality

Reproducing steps:

1. Go to <https://app-aims.batterylowglobal.com/signup> and create an account as an Influencer or Brand.

Module: Sign up and login (Brand & Influencer)

Screen Shot:

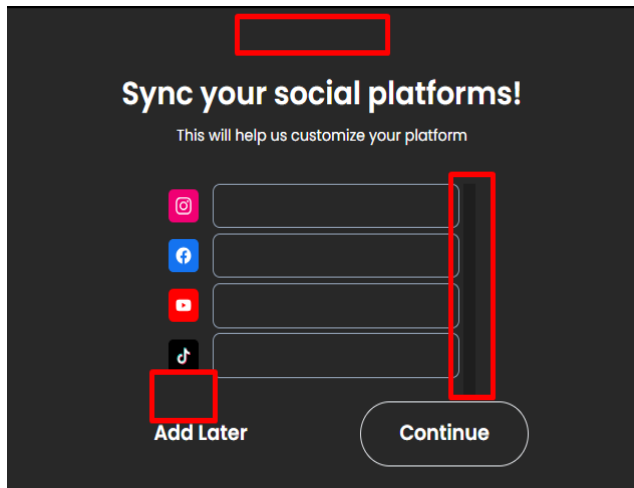


Fig: Website

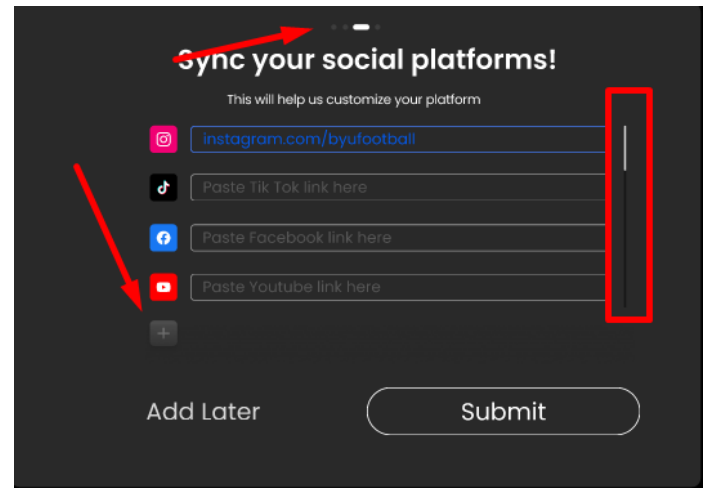


Fig: Design

Expected Result: The navigation buttons and placeholder names should be added.

#SL 10

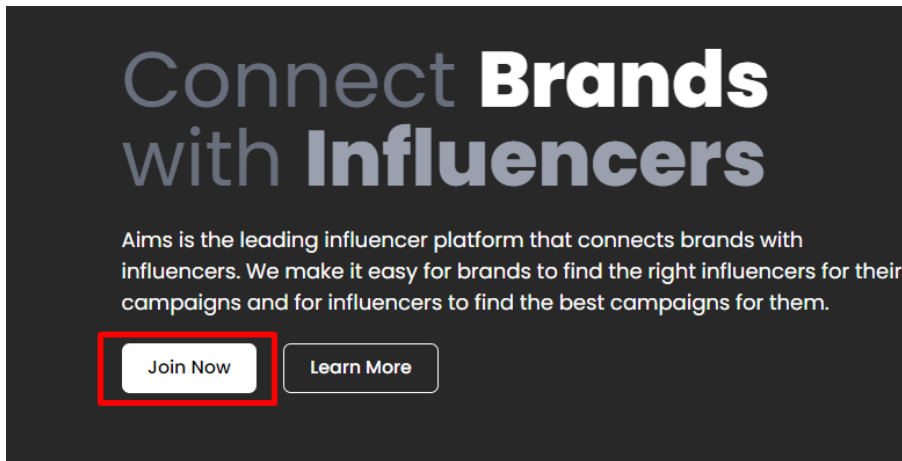
Issue: Join Now button doesn't work

Reproducing Steps:

1. Go to <https://aims.batterylowglobal.com/>
2. Click on the "Join Now" button. (It is beside the "Learn More" field)

Module: Landing Page

Screenshot:



Severity: Major

Priority: Medium

Expected result: On clicking the button will visit the Sign-up page.

#SL 11

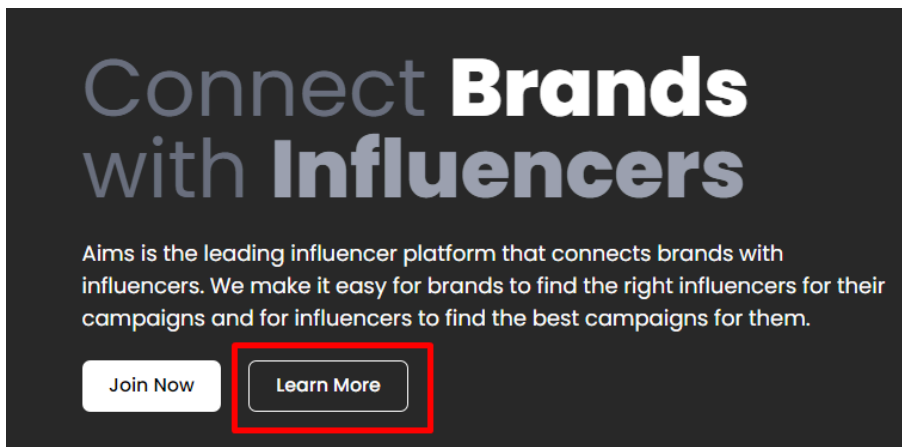
Issue: Learn More button doesn't work

Reproducing Steps:

1. Go to <https://aims.batterylowglobal.com/>
2. Click on the "Learn More" button.

Module: Landing Page

Screenshot:



Severity: Major

Priority: Medium

Expected result: Clicking the button will provide more information about AIMS.

#SL 12

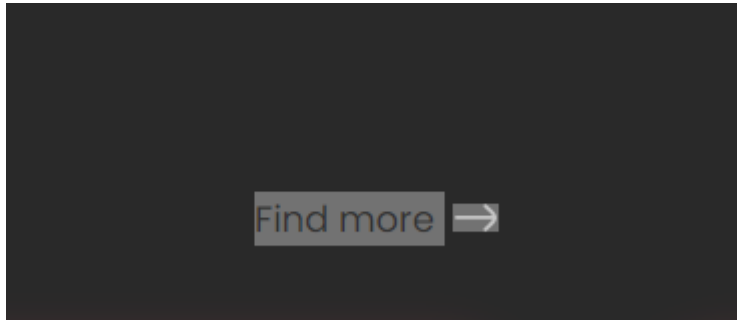
Issue: Find more button isn't clickable in feature influencer

Reproducing Steps:

1. Go to <https://aims.batterylowglobal.com/>
2. Cursor hover over the find more field in the feature influencer

Module: Landing Page

Screenshot:



Severity: Major

Priority: High

Expected result: The button should be clickable and will visit the all-influencer list.

#SL 13

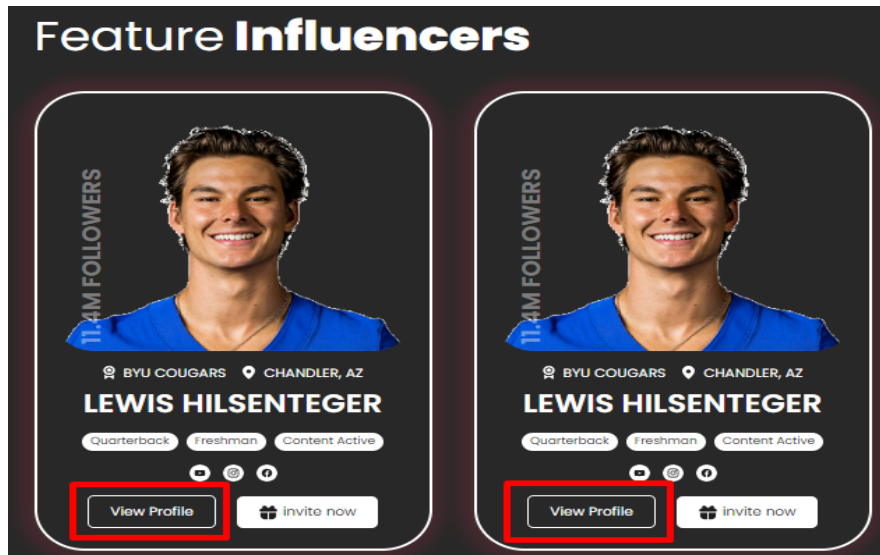
Issue: The feature influencer's "View Profile" button doesn't work.

Reproducing Steps:

1. Go to <https://aims.batterylowglobal.com/>
2. Click on the 'View profile' button in the feature influencer.

Module: Landing Page

Screenshot:



Severity: Major

Priority: High

Expected result: On clicking the button will visit the particular Influencer profile page.

#SL 14

Issue: The feature influencer's "Invite Now" button doesn't work.

Reproducing Steps:

1. Go to <https://aims.batterylowglobal.com/>
2. Click on the 'Invite Now' button in the Feature Influencers section.

Module: Landing Page

Screenshot:



Severity: Major

Priority: High

Expected result: On clicking the button, will visit the Sign-up page. (If the user hasn't an account).

#SL 15

Issue: The Social Media Icons under the influencer's name aren't clickable

Reproducing Steps:

1. Go to <https://aims.batterylowglobal.com/>
2. The Cursor hovers over the media link icons which are located under the influencer's name.

Module: Landing Page

Screenshot:



Severity: Minor

Priority: Medium

Expected result: The Button should be clickable and will visit the influencer's social media platform.

#SL 16

Issue: The company's (AIMS) Social Media icons don't work.

Reproducing Steps:

1. Go to <https://aims.batterylowglobal.com/>
2. The Cursor hovers over the media link icons in the footer side of landing page and click on these.

Module: Landing Page

Screenshot:



Severity: Major

Priority: Medium

Expected result: The Facebook icon only works though it's not providing the actual aims page. But the other links aren't working. It should visit the social media platforms of the company's end.

#SL 17

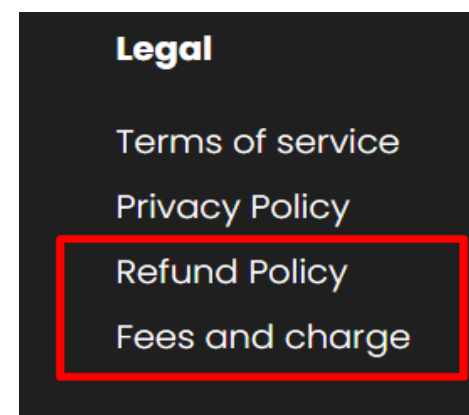

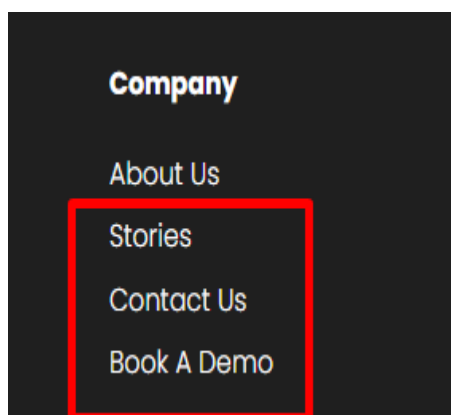
Issue: Some buttons don't work, which are located in the footer section

Reproducing Steps:

1. Go to <https://aims.batterylowglobal.com/>
2. Go to the footer side of the landing page
3. Click on the red-marked buttons.

Module: Landing Page

Screenshots:



Severity: Major

Priority: Medium

Expected result: On clicking the buttons, will visit the pages.

#SL 18

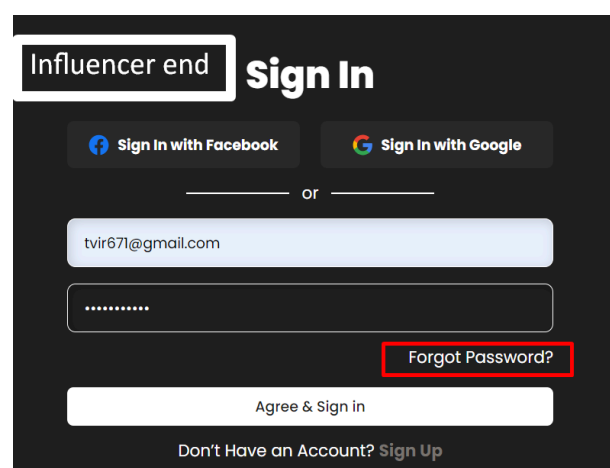
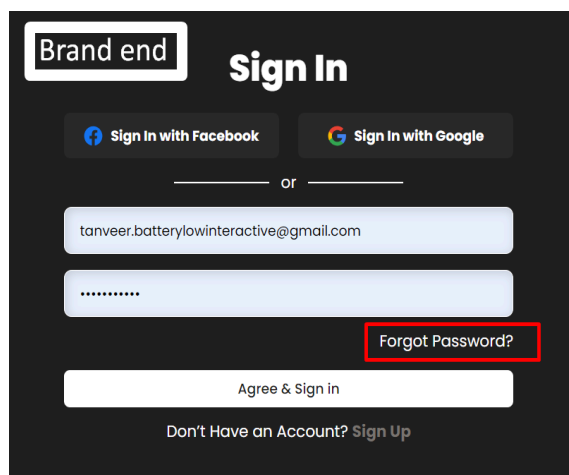
Issue: The Forgot Password field is not working. (Brand & Influencer)

Reproducing Steps:

1. Go to <https://aims.batterylowglobal.com/>
2. Click on the "Login" button
3. Click on the "Forgot Password?" field.

Module: Sign in (Brand & Influencer)

Screenshot:



Severity: Major

Priority: High

Expected result: Should reset the user password.

#SL 19

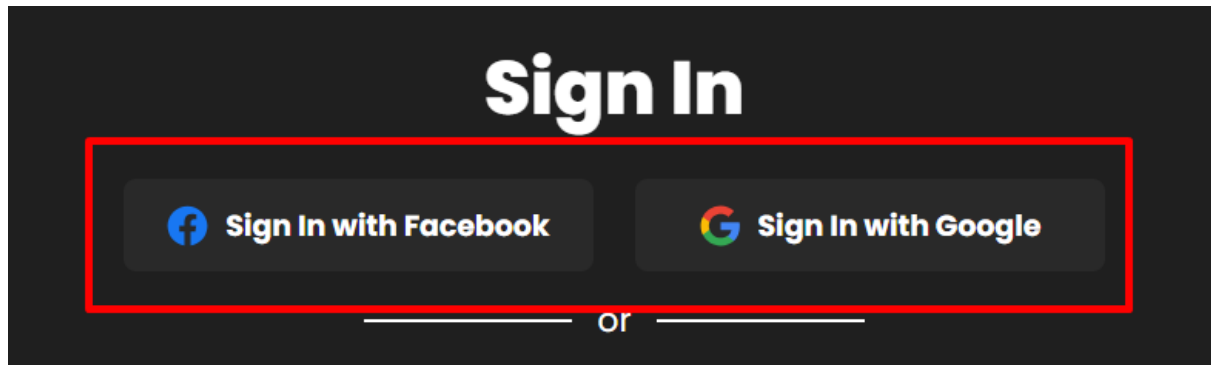
Issue: Sign-in with social media links isn't working

Reproducing Steps:

1. Go to <https://aims.batterylowglobal.com/>
2. Click on the "Login" button
3. Click on the "Sign in with Facebook" button or "Sign in with Google" button.

Module: Sign in (Brand & Influencer)

Screenshot:



Severity: Major

Priority: High

Expected result: The user should be able to sign in with Google or Facebook.

#SL 20


Issue: Search & Notification button doesn't work

Reproducing Steps:

1. Go to <https://aims.batterylowglobal.com/>
2. Click on the "Login" button with valid credentials
3. The cursor hovers over these icons and click

Module: Dashboard (Brand & Influencer)

Screenshot:



Severity: Major

Priority: Medium

Expected result: These icons should work. Find the user-required search and show the notification properly.