

# Credit Card Transaction Report

Revenue

55.3M

Total Interest

7.8M

Amount

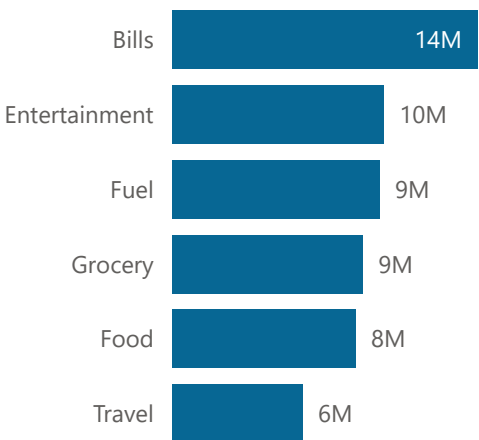
44.5M

Count

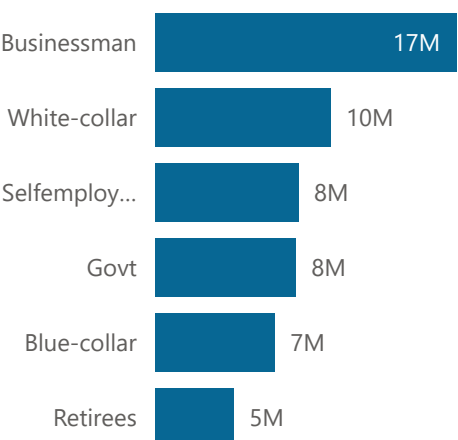
655.7K

Card_Category	Sum of Revenue	Sum of Total_Trans_Amt	Sum of Interest_Earned
Blue	46139398	36957875	6495888
Silver	5586332	4586746	812081
Gold	2454072	2024078	373784
Platinum	1135608	953314	161629
Total	55315410	44522013	7843382

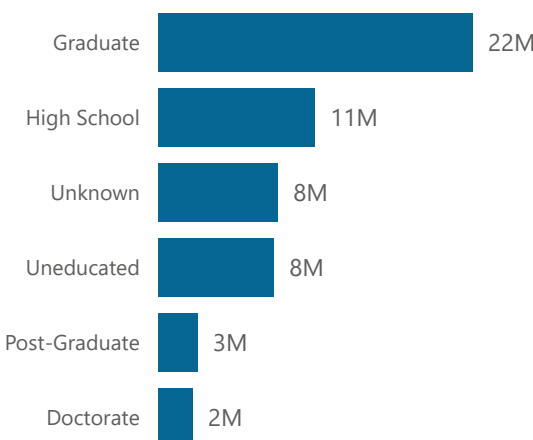
Revenue by Exp Type



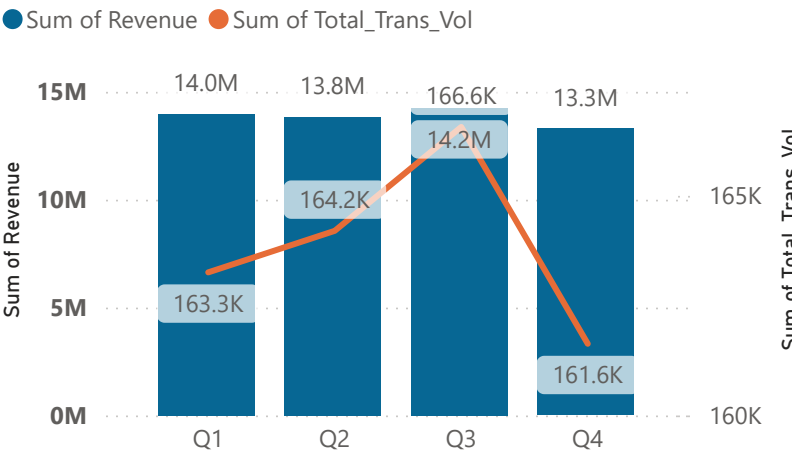
Revenue by Cust Job



Revenue by Education



QTR Revenue and total trans count



Week\_Start\_Date

All

F

M

Silver

Blue

Gold

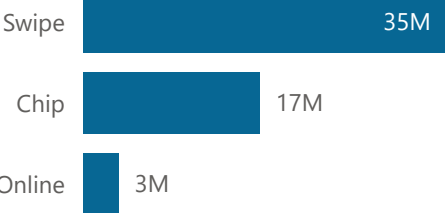
Platinum

med

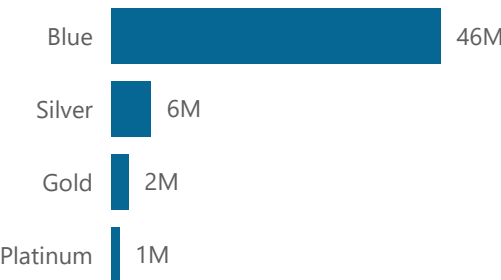
low

high

Revenue by Use Chip



Revenue by Card Category



# Credit Card Customer Report

Q4

Q3

Q2

Q1

Week\_Start\_Date

All

Revenue

55.3M

Total Interest

7.8M

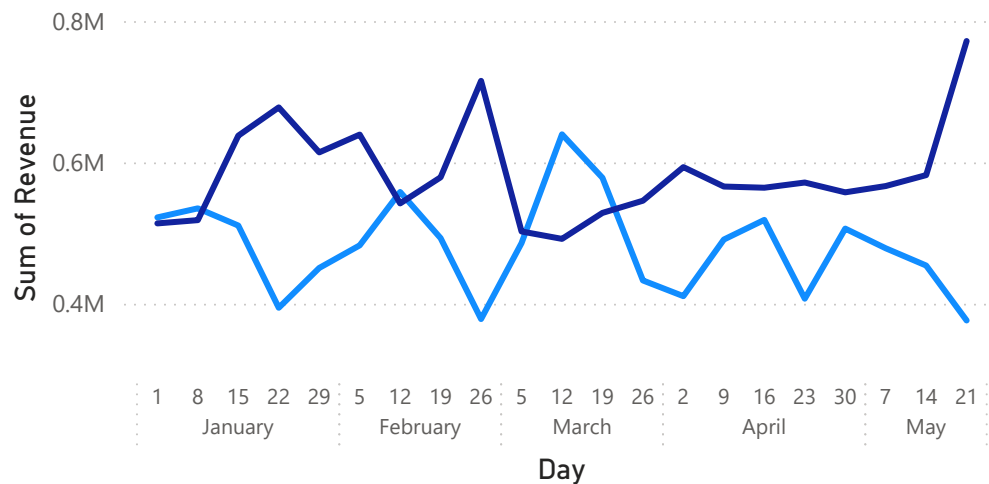
Income

575.9M

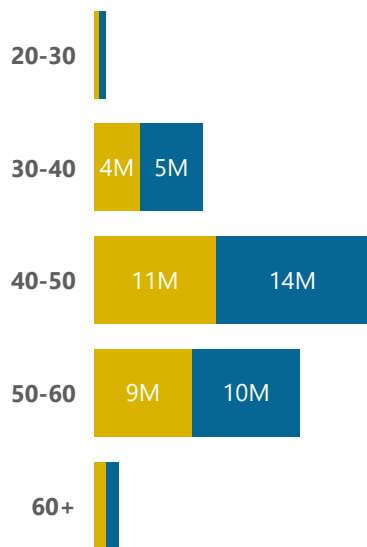
CSS

3.2

Sum of Revenue by Month, Day and Gender



Revenue by Age Group



M

30M

F

25M

Swipe

Online

Chip

Silver

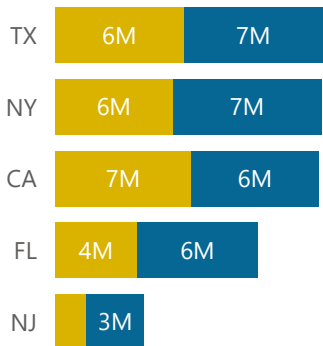
Blue

Gold

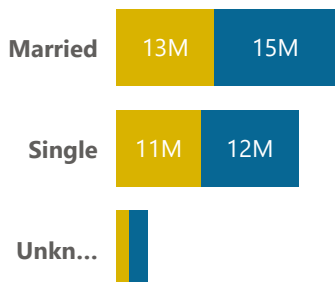
Platinum

Customer_Job	Sum of Revenue	Sum of Income	Sum of Interest_Earned
White-collar	10114656	103930055	1441074
Selfemployeed	8261758	75313288	1119742
Retirees	4535184	48675030	630359
Govt	8111701	88773989	1160016
Businessman	17387832	186959919	2539390
Blue-collar	6904279	72262158	952801
Total	55315410	575914439	7843382

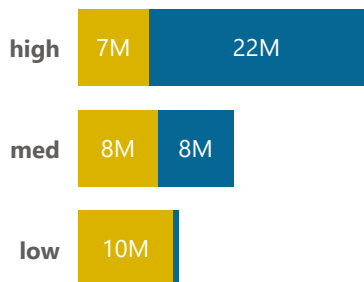
Top 5 States



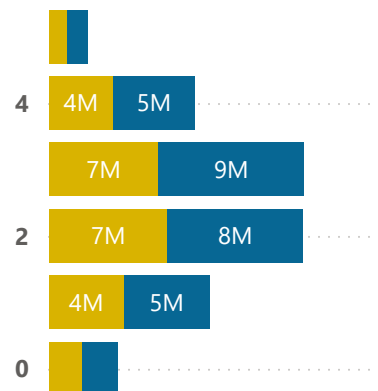
Revenue by Marital Status



Revenue by income Group



Revenue by Dependent



Revenue by Education

