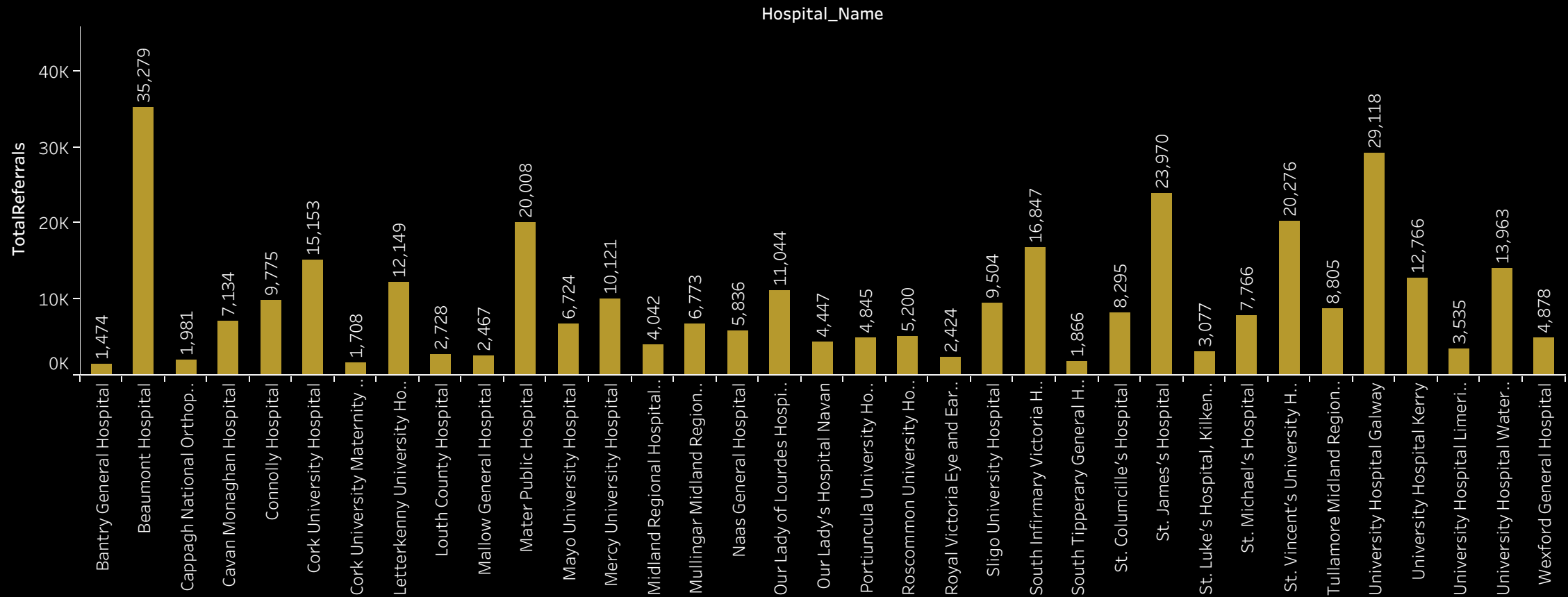
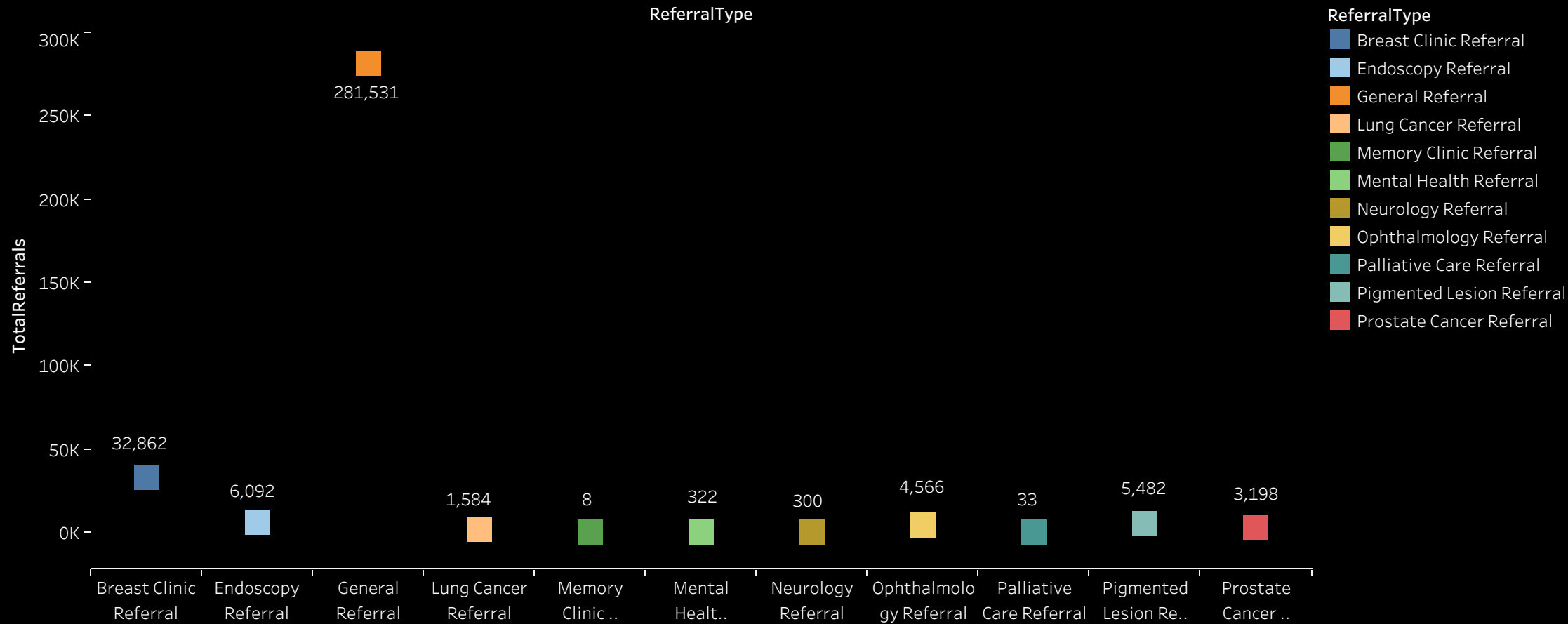


Total Referrals by Hospital Name



Total Referrals by Referral Type

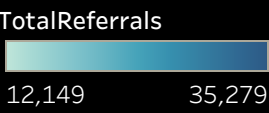


Total Referrals by Month and Referral Types

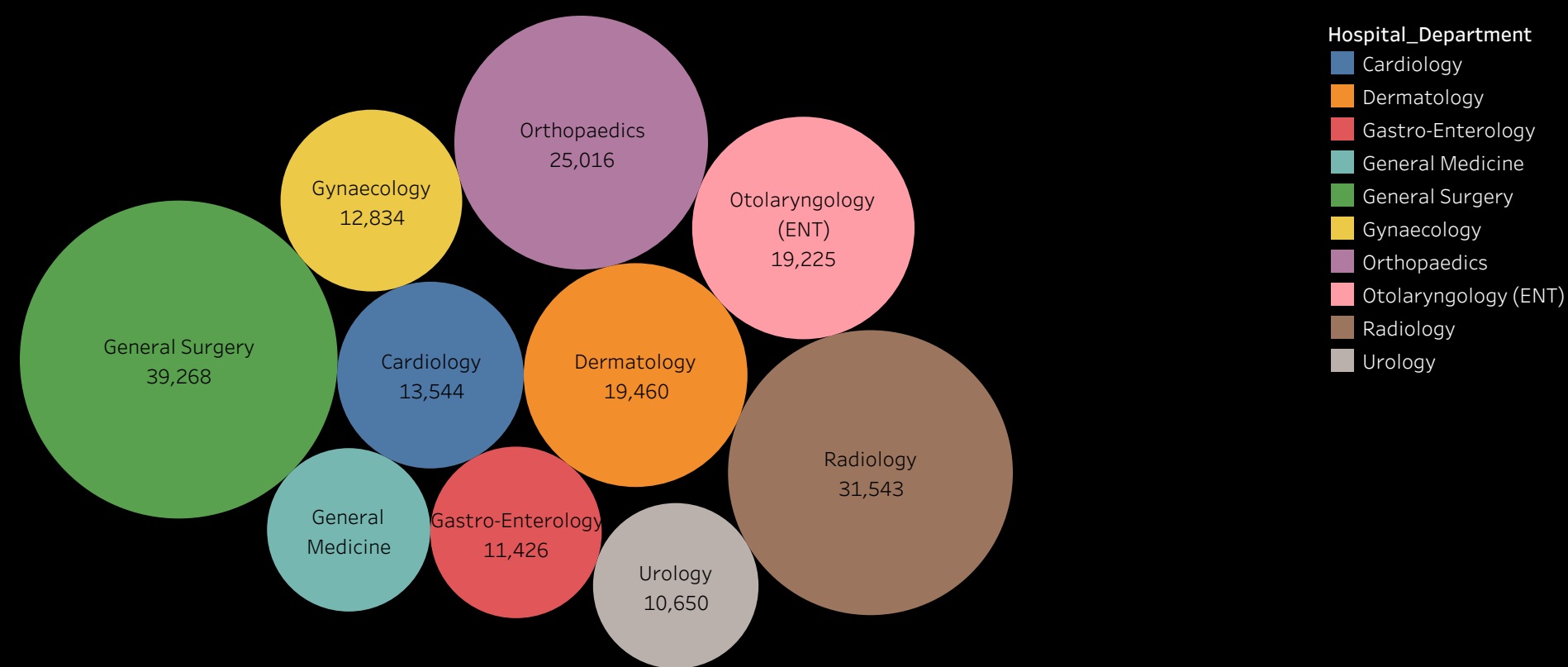
ReferralType	Month of Month_Year										
	January 2019	February 2019	March 2019	April 2019	May 2019	June 2019	July 2019	August 2019	September 2019	October 2019	November 2019
Breast Clinic Referral	3,317	3,096	3,092	2,846	3,091	2,485	2,736	2,583	2,860	3,471	3,285
Endoscopy Referral	515	457	522	520	521	523	601	566	590	632	645
General Referral	23,690	22,119	24,324	24,391	27,432	23,312	26,253	25,134	27,285	29,062	28,529
Lung Cancer Referral	138	143	141	168	170	129	126	153	128	139	149
Memory Clinic Referral										1	7
Mental Health Referral	30	25	27	23	30	27	34	28	31	33	34
Neurology Referral	35	37	28	18	29	23	27	30	26	26	21
Ophthalmology Referral	364	367	404	363	454	352	425	446	428	484	479
Palliative Care Referral							5	3	5	14	6
Pigmented Lesion Referral	431	397	432	466	593	482	619	552	581	482	447
Prostate Cancer Referral	282	265	278	276	320	284	310	263	285	311	324

Top 10 Referred Hospitals

Beaumont Hospital 35,279	St. James's Hospital 23,970	South Infirmary Victoria Hospital 16,847	Cork University Hospital 15,153	University Hospital Waterford 13,963
	St. Vincent's University Hospital 20,276			
University Hospital Galway 29,118	Mater Public Hospital 20,008	University Hospital Kerry 12,766	Letterkenny University Hospital 12,149	




Top 10 Referred Hospital Departments

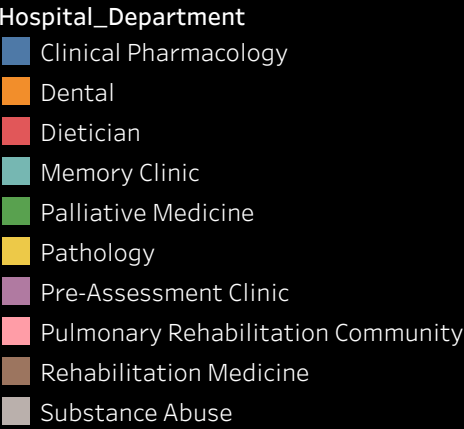
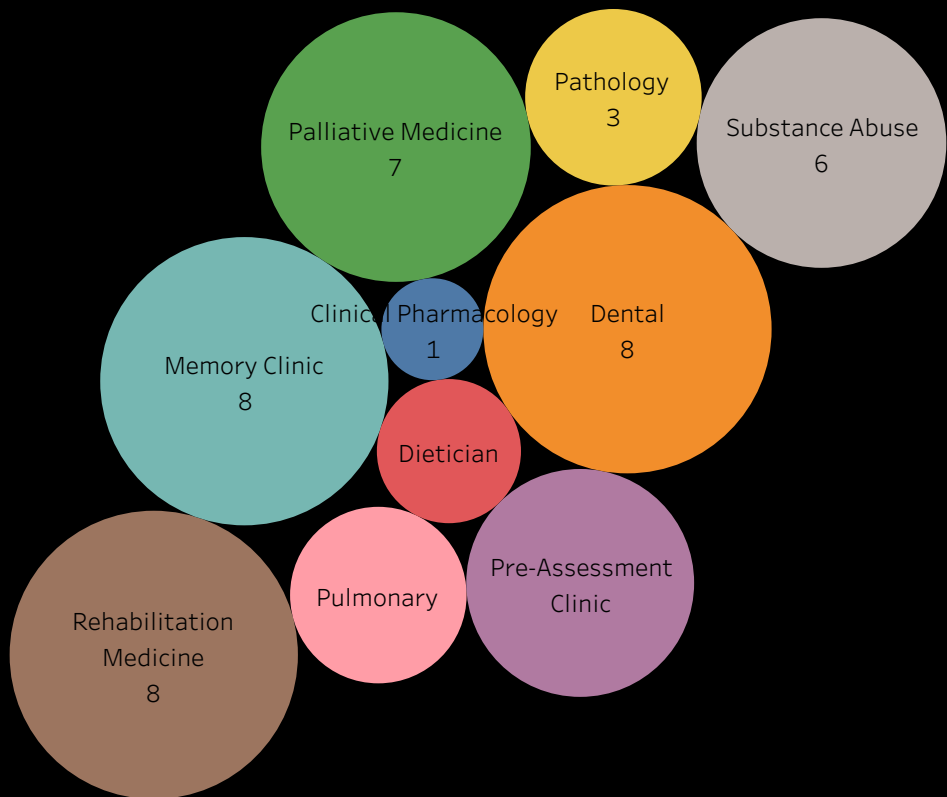


Least 10 Referred Hospitals

Midland Regional Hospital Portlaoise 4,042	St. Luke's Hospital, Kilkenny 3,077	Mallow General Hospital 2,467	South Tipperary General Hospital 1,866	Cork University Maternity Hospital 1,708
		Royal Victoria Eye and Ear Hospital 2,424		
University Hospital Limerick 3,535	Louth County Hospital 2,728	Cappagh National Orthopaedic Hospital 1,981	Bantry General Hospital 1,474	

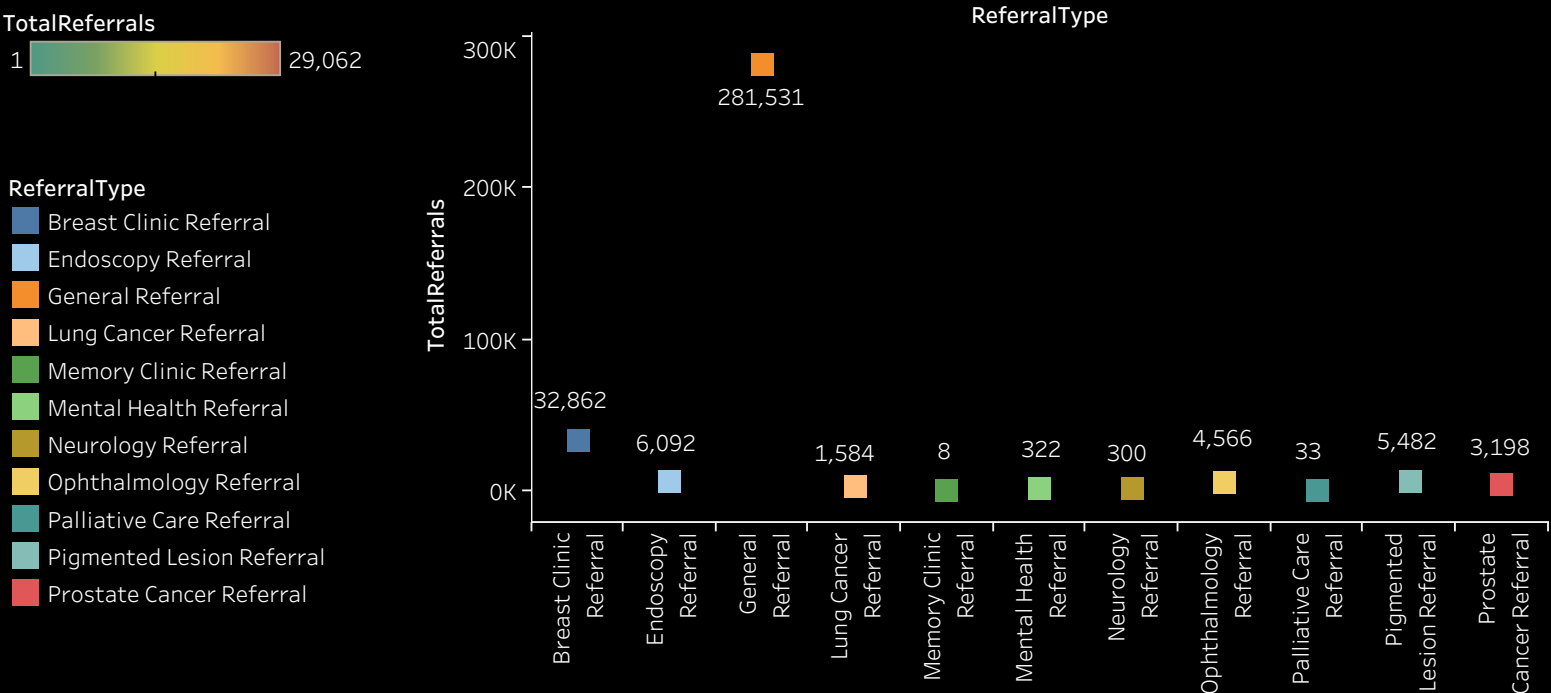


Least 10 Referred Hospital Departments



General Referrals Dashboard 1

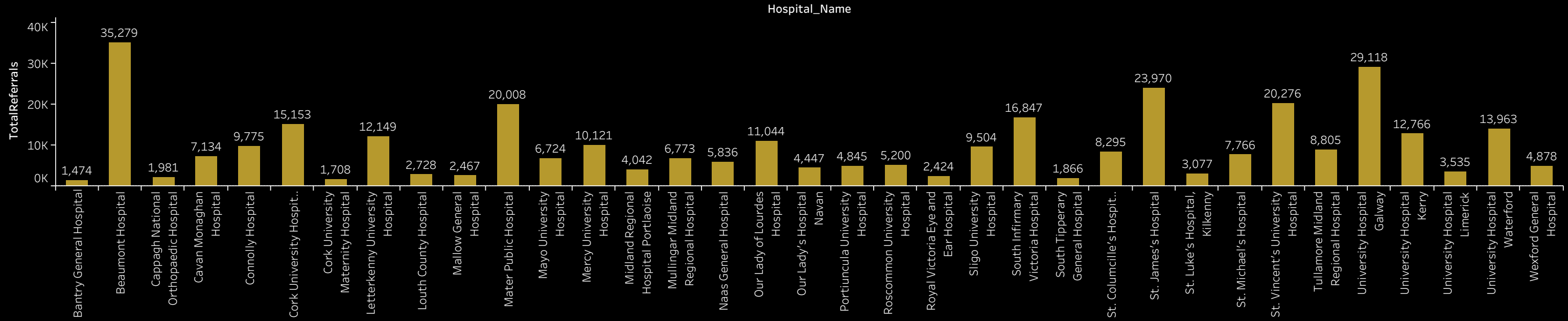
Total Referrals by Referral Type



Total Referrals by Month and Referral Types

ReferralType	Month of Month_Year										
	January..	Februar..	March 2..	April 20..	May 20..	June 20..	July 20..	August ..	Septem..	October..	Novemb..
Breast Clinic Referral	3,317	3,096	3,092	2,846	3,091	2,485	2,736	2,583	2,860	3,471	3,285
Endoscopy Referral	515	457	522	520	521	523	601	566	590	632	645
General Referral	23,690	22,119	24,324	24,391	27,432	23,312	26,253	25,134	27,285	29,062	28,529
Lung Cancer Referral	138	143	141	168	170	129	126	153	128	139	149
Memory Clinic Referral										1	7
Mental Health Referral	30	25	27	23	30	27	34	28	31	33	34
Neurology Referral	35	37	28	18	29	23	27	30	26	26	21
Ophthalmology Referral	364	367	404	363	454	352	425	446	428	484	479
Palliative Care Referral							5	3	5	14	6
Pigmented Lesion Referral	431	397	432	466	593	482	619	552	581	482	447
Prostate Cancer Referral	282	265	278	276	320	284	310	263	285	311	324

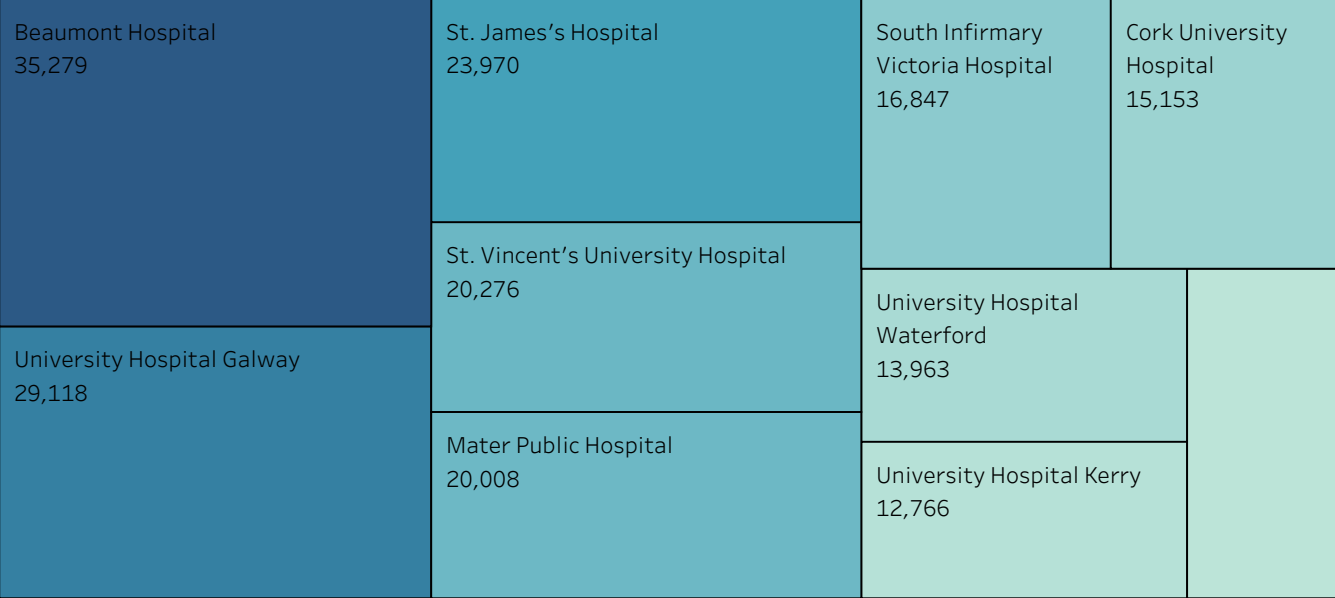
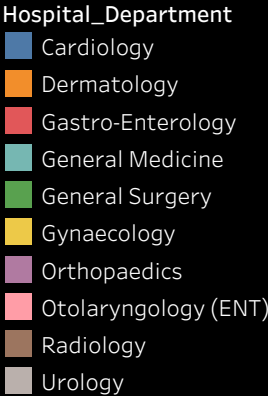
Total Referrals by Hospital Name



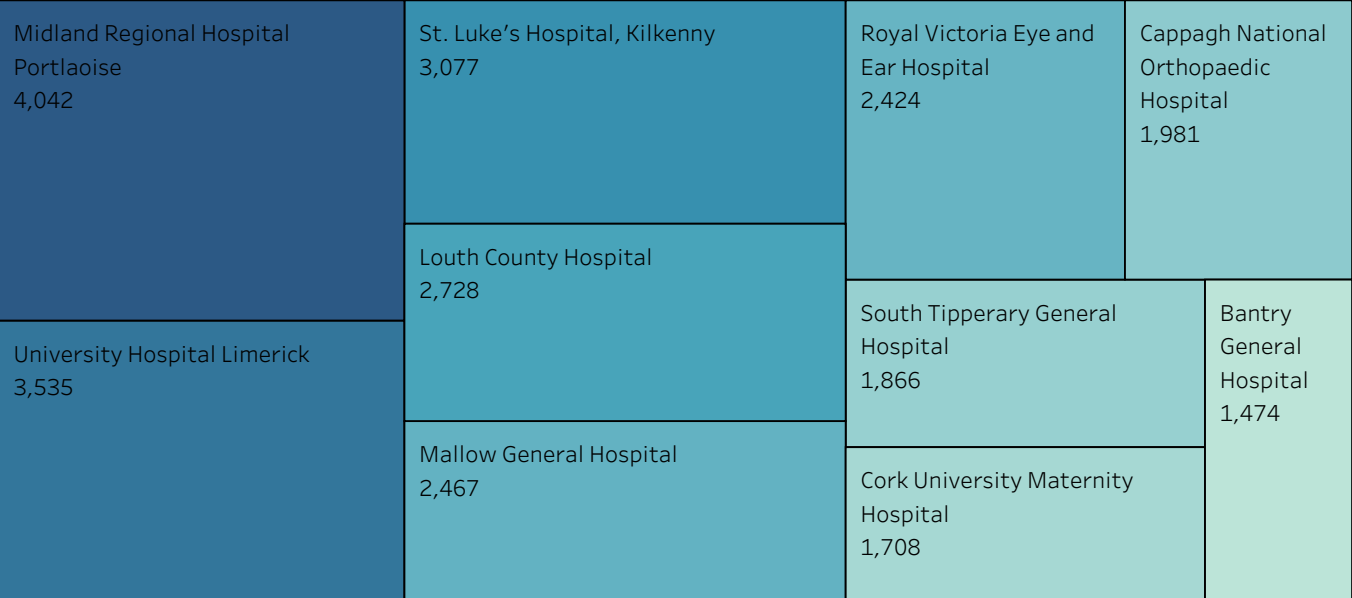


General Referrals Dashboard 2

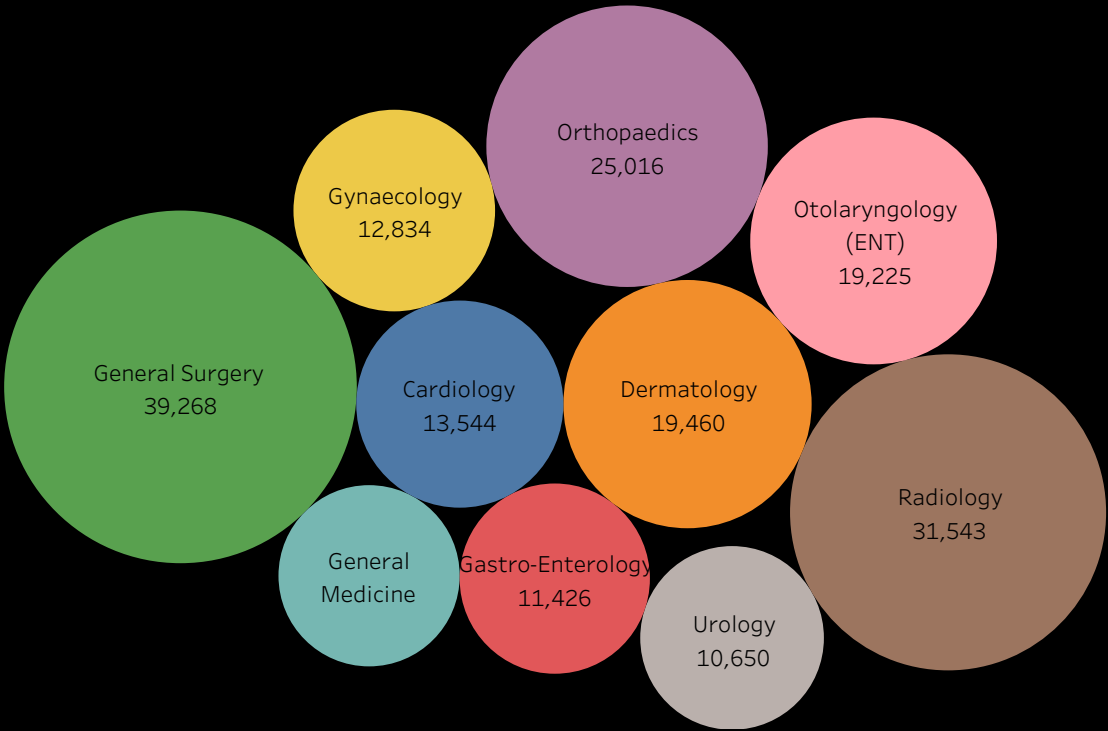
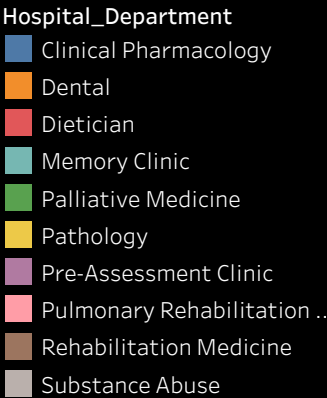
Top 10 Referred Hospitals



Least 10 Referred Hospitals



Top 10 Referred Hospital Departments



Least 10 Referred Hospital Departments

