

# Superstore Sales Dashboard

Quantity

22K

ship days

4

Central

East

South

West

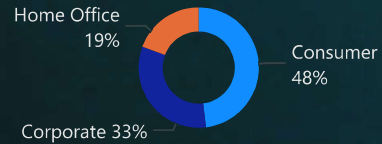
Sales

2M

Profit

175K

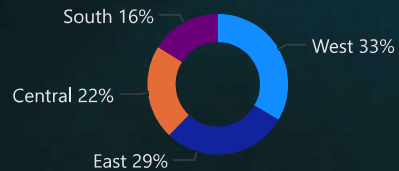
## Sales by Segment



## Sales by Payment mode

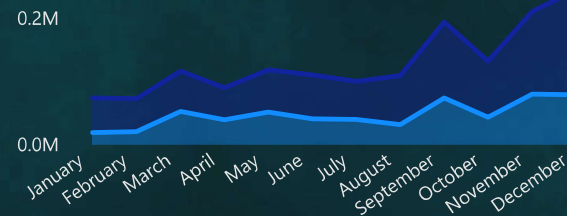


## Sum of Sales by Region



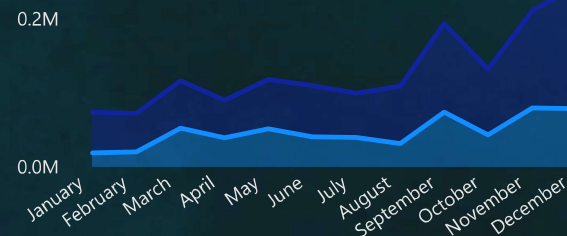
## Monthly Sales by YoY

Year ● 2019 ● 2020

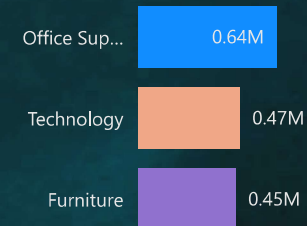


## Monthly Profit by YoY

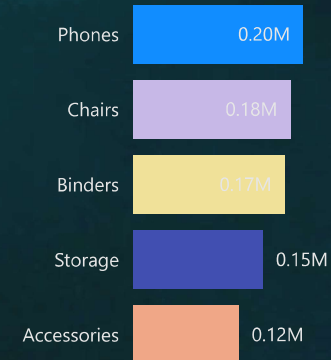
Year ● 2019 ● 2020



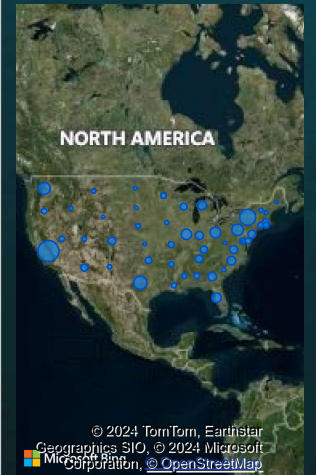
## Sales by Category



## Sales by SubCategory



## Sales and Profit by State



## Sales by SubCategory

