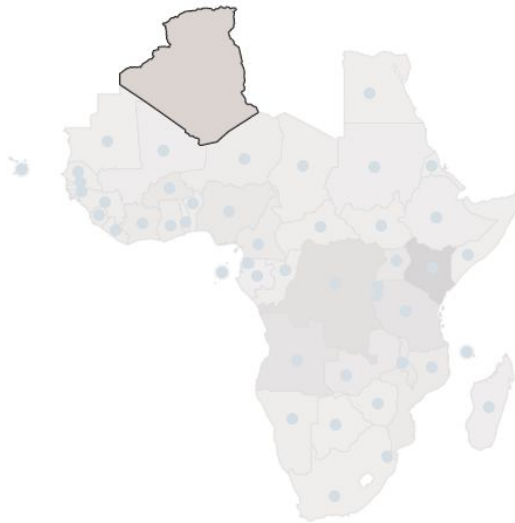


For the democratic Republic of Congo the deaths due to malaria have gone up by 5 times since from 5k to 25k between the years 2000 to 2014. The average number of deaths per year is currently 15k.

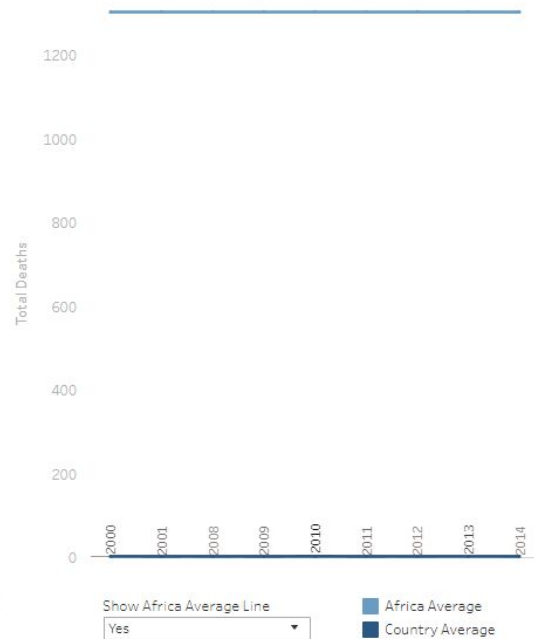
Malaria Deaths in Africa: 2000-2014

Which countries are most affected?



Darker shading marks a higher number of deaths caused by Malaria. Select a country on the map to explore how the number of malaria deaths have changed over time.

How have the number of malaria deaths changed over time in **Algeria**?



Malaria deaths are easily preventable. Help today: <https://www.malariamore.org.uk/>

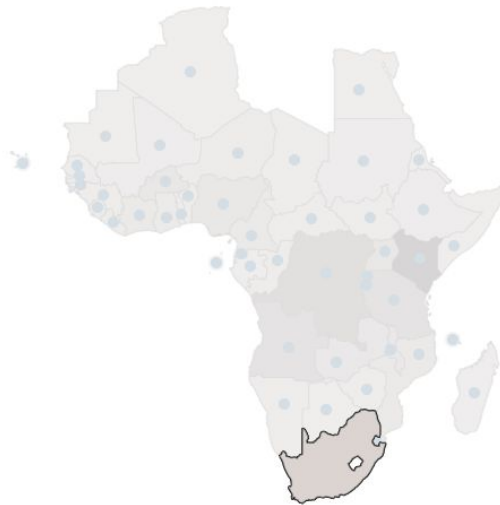
+ a b l e a u

← → ↶ ↷ ↘ ↙

Algeria has had no change in its malaria deaths per year count. It has been very low count of average 1 death per year since 2000 to 2014 , with no change in the numbers for all those years.

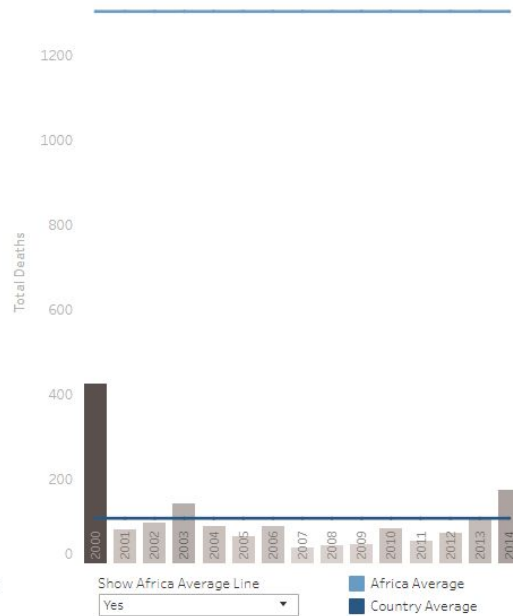
Malaria Deaths in Africa: 2000-2014

Which countries are most affected?



Darker shading marks a higher number of deaths caused by Malaria. Select a country on the map to explore how the number of malaria deaths have changed over time.

How have the number of malaria deaths changed over time in South Africa?



Malaria deaths are easily preventable. Help today: <https://www.malariamore.org.uk/>

tableau

Navigation icons: back, forward, search, etc.

The malaria deaths in South Africa have decreased to less than half since the year 2000 to 2014. In the year 2000 were above 400 and came down to less than 200 in 2014. The average number of deaths per year has been 106 during this time period.