

Sales Report

Country

All

Year

All

January

February

March

April

May

June

2398269.90

Carlota ▲ 21744089.35

Magnum ▲ 19043340.00

Black Monk ▲ 15740516

126.01M

Sum of Total Revenue

122.10M

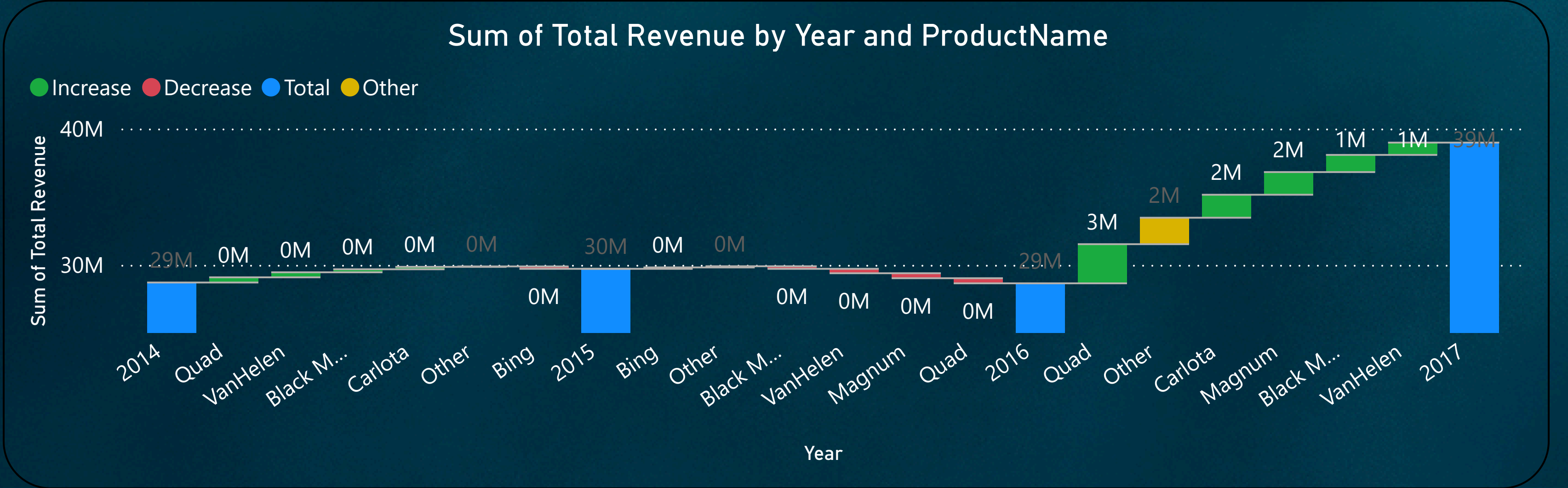
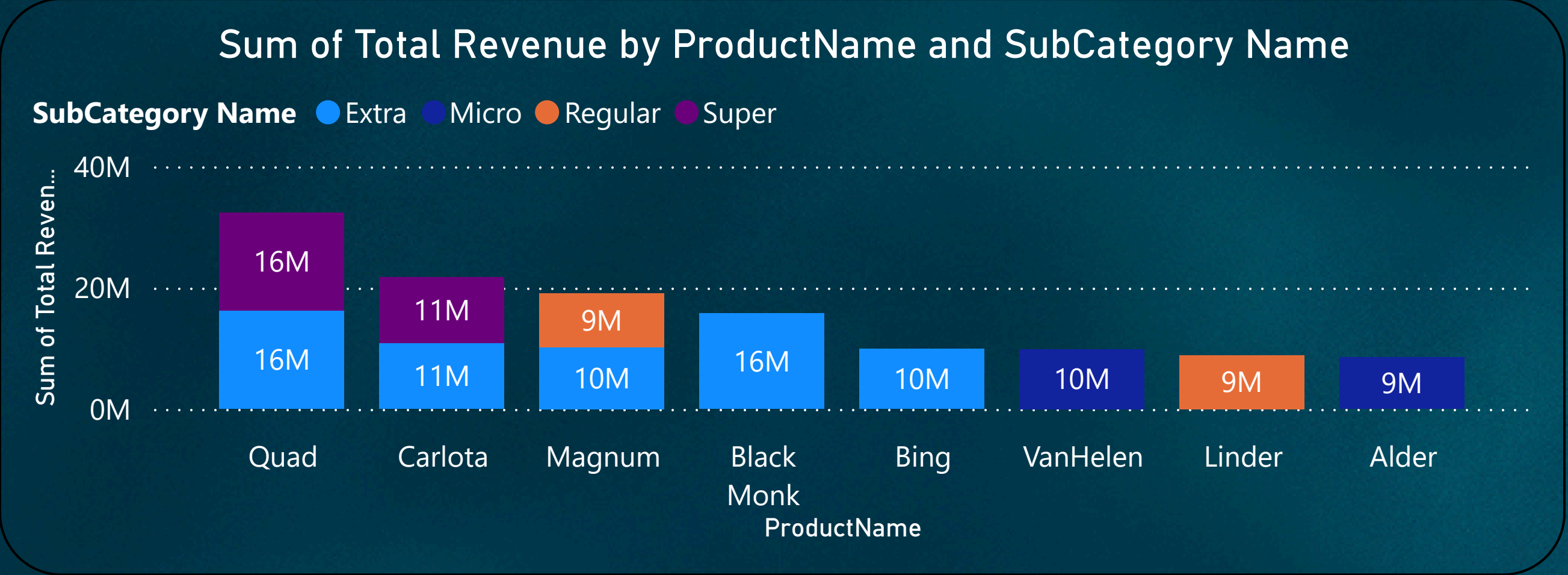
Sum of Gross Profit

4M

Sum of Units

Date	Average of Total Revenue	
02-01-14	▲	2,789.19
03-01-14	▼	1,987.53
04-01-14	▲	2,637.82
07-01-14	↗	2,277.31
08-01-14	↗	2,083.87
09-01-14	↗	2,218.79
10-01-14	↗	2,343.57
11-01-14	↗	2,217.82
13-01-14	▼	1,886.92
14-01-14	↗	2,423.83
15-01-14	↗	2,416.10
16-01-14	↗	2,421.60
17-01-14	↗	2,252.59
21-01-14	↗	2,351.10
22-01-14	▲	2,694.64
Total		2,310.91

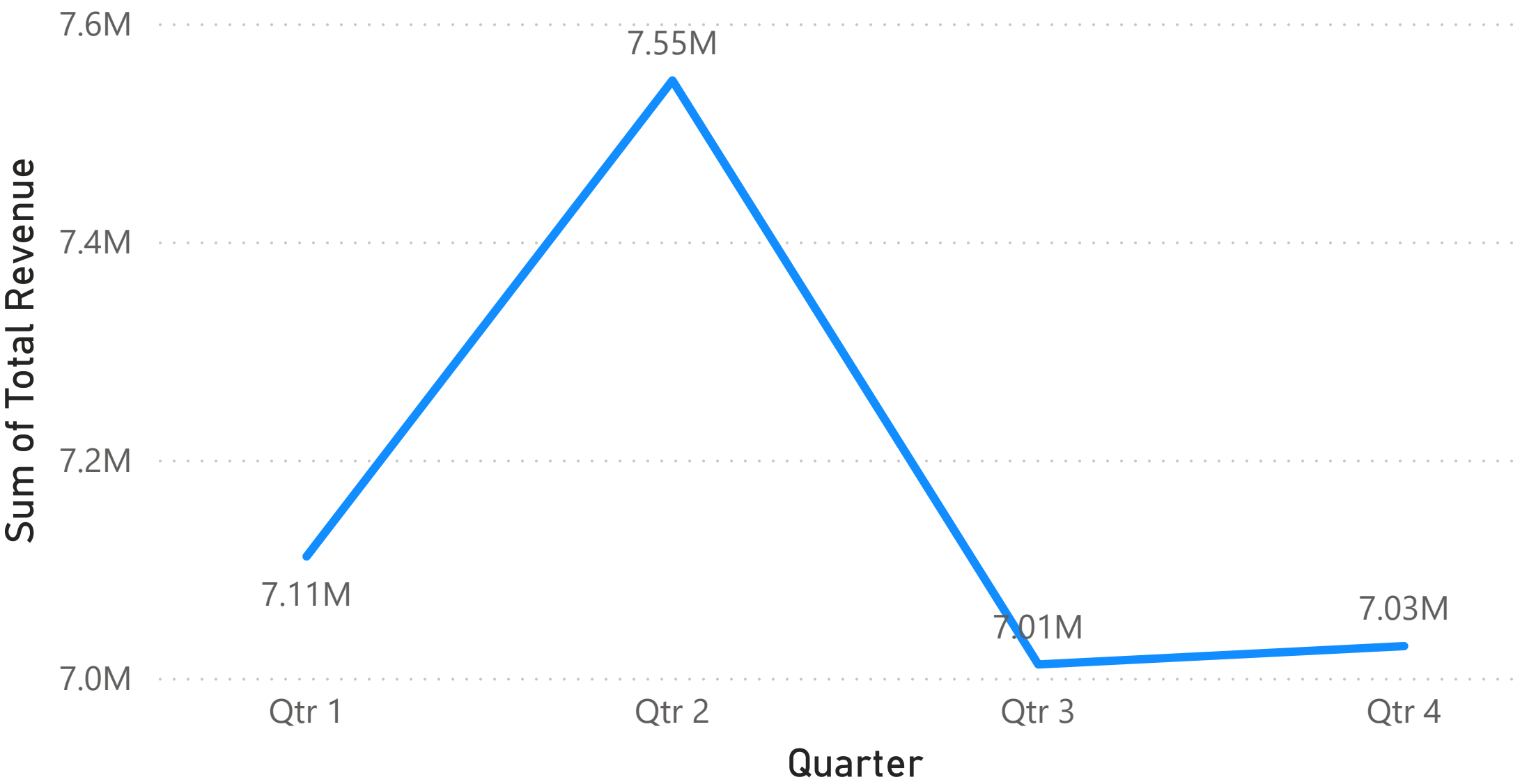
- Sales Rep Name
- ▲
- Bill Muray
- Ellen Woody
- Jan Novotny
- John White
- Mark Spancer



Year

2014	2015	2016	2017
------	------	------	------

Sum of Total Revenue by Quarter



Sum of Gross_Profit by Month

