

Real Estate Analysis Washington

Average Inventory MoM

0.36%

Average Median Days on Market(MoM)

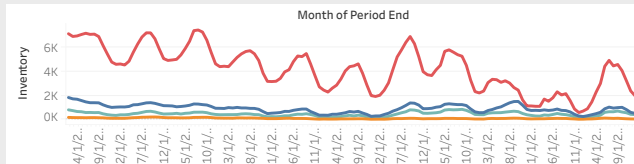
-24.06%

Average Sale Price(MoM)

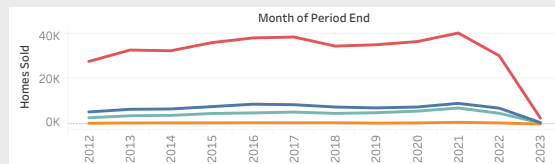
0.84%

Month of Period End
All

Total Inventory by Month



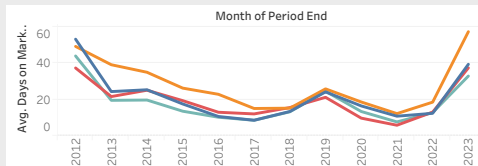
Total Home Sold by Month



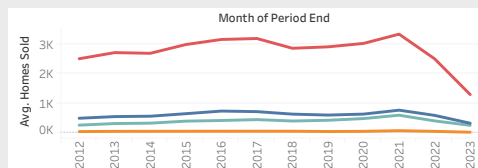
Inventory
To Null

Property type
Condo
Multi Family Home
Single Family Home
Townhouse

Median days on Market(DOM)



Median Homes sold by Month



Median Sales Price by Month

