



# **American International University-Bangladesh (AIUB)**

## **Department of Computer Science and Engineering**

**Course: Software Requirement Engineering**

**Section: A**

**Fall 2021-22**

**Course Teacher: Abhijit Bhowmik**

### **“Assignment on project management tool.”**

<b>Name</b>	<b>ID</b>
Tarif Sadman	18-36466-1
Abu Talha Fahim	18-38125-2
Hamidur Rahman Ullash	18-37501-1
Mahfuzul Hasan Opal	18-37873-2

## Tools for managing project schedules and budgets:

These tools are used to track and monitor the progress of a project. The project manager can delegate numerous tasks to the team members in the project management software. It is possible for a team member to view the assigned works from the project manager, and to change their status. With these tools, a project manager can see at a glance what's going on in the project's progress and make reports on it. There are a wide variety of project management solutions on the market today. They're out there.

- ☐ • Jira
- ☐ • Trello
- ☐ • Asana
- ☐ • Proof-hub

JIRA software is the software management solution that we've chosen from the aforementioned list of project management tools. JIRA has both a free and a paid version for keeping track of the progress of a project.

What are the advantages of JIRA Project Management Tools?


- ☐ JIRA is used to track Bugs, Issues, and Change Requests.

It is possible to utilize JIRA in the Help Desk and Customer Service to create issues and follow their progress.

Project Management, Task Tracking, and Requirement Management can all benefit from JIRA. Workflow and process management can greatly benefit from JIRA. JIRA's Project Management Tools have the following features:

### Starting a New Project:

My coworkers and I are working on this project according to the scrum framework. The [SCRUM](#) template should be chosen.



# Add project details

You can change these details anytime in your project settings.

Name <sup>\*</sup>

Team A

Access Anyone with access to tarifsadman228 can access and administer this project. [Upgrade your plan](#) to customize project permissions.

Key  <sup>\*</sup>









TA



## Connect repositories, documents, and more

Sync your team's work from other tools with this project for better visibility, access, and automation.

## Adding members into the project:

Name ↕	Email	Role
 Fahim, Abu Talha	-	Member  <a href="#">Remove</a>
 Hamidur Rahman Ullash	-	Member  <a href="#">Remove</a>
 Mahfuzul hasan	-	Member  <a href="#">Remove</a>
 TARIF SADMAN	18-36466-1@student.aiub.edu	Administrator  <a href="#">Remove</a>


## Assigning works individually to the members:

The project admin can then assign individual tasks to the project members when they have been added to the project group. It is therefore possible for members of a project to see what tasks have been assigned by the project administrator. Issues can be accepted and the status updated by project members from the dashboard.



### Create issue

[Import issues](#)[Configure fields ▾](#)

Project\*

 Team A (TA) ▾





Issue Type\*

 Story ▾ 

Some issue types are unavailable due to incompatible field configuration and/or workflow associations.

Summary\*

Description

Style ▾ | **B** | *I* | U | A ▾ | <sup>A</sup> ▾ |  ▾ |  ▾ |  |  |  ▾ | **+** ▾ | 

☐ Create another

**Create**

Cancel

## Create issue

[Import issues](#)[Configure fields](#) ▾

Assignee

Hamidur Rahman Ullash ▾

[Assign to me](#)

Labels

▾

Begin typing to find and create labels or press down to select a suggested label.

Sprint

TA Sprint 1 ▾

Jira Software sprint field

Story point estimate

Measurement of complexity and/or size of a requirement.

Reporter\*

TARIF SADMAN

Start typing to get a list of possible matches.

Attachment

Drop files to attach, or [browse](#).

☐ Create another

**Create**

[Cancel](#)

Issues will be posted in the “Backlog” section.

[Projects](#) / [Team A](#)

## Backlog



Epic ▾

Insights

▼ TA Sprint 1 Add dates (3 issues)

0 0 0

**Start sprint**



TA-1 First try out

TO DO ▾

TA-2 ....

TO DO ▾

TA-3 .....

TO DO ▾

[+ Create issue](#)

In the issue creation board an assignee can update the status manually ToDo-> InProgress-> Done.

[Add epic](#) / [TA-6](#)

## Add pictures

[Attach](#) [Add a child issue](#) [Link issue](#) [...](#)

### Description

Add a description...

### Attachments (1)



... +

[Lock](#) [1](#) [Like](#) [Share](#) [...](#) [X](#)

Done

✓ Done

### Pinned fields

Click on the [✳](#) next to a field label to start pinning.

### Details

Assignee [Mahfuzul hasan](#)

Labels [Added](#)

Sprint [TA Sprint 3](#) +1

Story point estimate None

Reporter [TS](#) TARIF SADMAN

## Assign sub issue under issue:

[Add epic](#) / [TA-6](#)

### Description

Add a description...

### Attachments (1)



... +

[Lock](#) [1](#) [Like](#) [Share](#) [...](#) [X](#)

Done

✓ Done

### Pinned fields

Click on the [✳](#) next to a field label to start pinning.

### Details

Assignee [Mahfuzul hasan](#)

Labels [Added](#)

Sprint [TA Sprint 3](#) +1

Story point estimate None

Reporter [TS](#) TARIF SADMAN

Created 23 minutes ago

Updated 6 minutes ago

Resolved 6 minutes ago

[Configure](#)

### Child issues

Order by [...](#) +

0% Done

[TA-7](#) Make collage [TO DO](#)

[TA-8](#) Combine [TO DO](#)

What needs to be done?

[Choose an existing issue](#)

Create

Cancel

[TS](#) Add a comment...

Pro tip: press [M](#) to comment

Activate W

The assignee or administrator can add a child issue section to an issue and assign new tasks within the child issues area.



## Add a Gadget



Search gadgets

All 31

Jira 30

Wallboard 5

Charts 12

Add

filter.

Jira

Charts



### Heat Map

By Atlassian

Add

Displays the matching issues for a project or filter as a heat map.

Jira

Charts



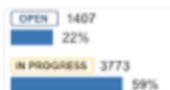
### Introduction

By Atlassian

Add

An introduction to this installation of Jira.

Jira



### Issue Statistics

By Atlassian

Add

Issue Statistics

Jira



### Issues in progress

By Atlassian

Add

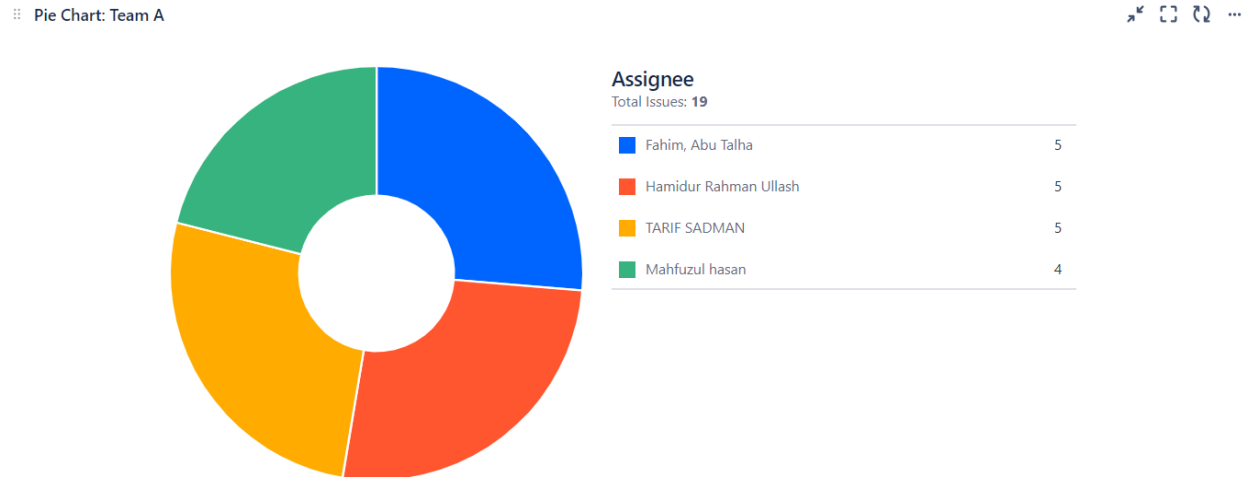
Issues in progress

Jira



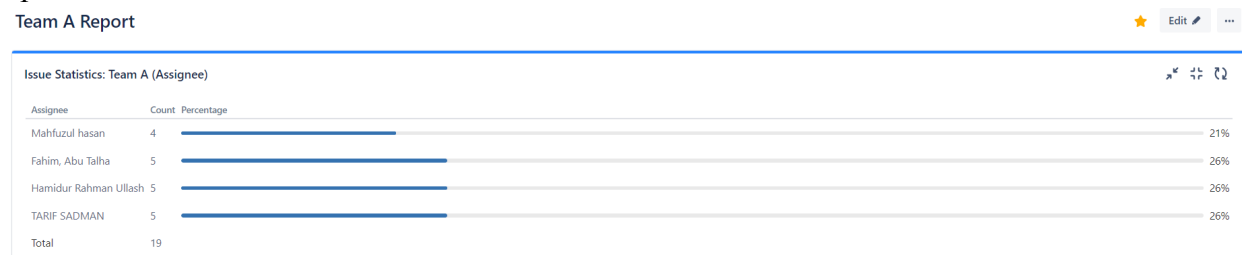
The following is some example of generated reports of our project:

A project manager can create a pie chart showing the contributions of each team member to the project's work and progress.



## Progress report:

The project manager can generate a progress report for each of the issues that have been reported.



## Activity stream:

The activity stream portion of the project can display all of the project members' activities.

## Activity Streams

### Activity Stream

Today

- TARIF SADMAN** changed the Assignee to 'Fahim, Abu Talha' on **TA-7** - Make collage  
 6 minutes ago [Comment](#)
- TARIF SADMAN** changed the Assignee to 'Hamidur Rahman Ullash' on **TA-8** - Combind  
 6 minutes ago [Comment](#)
- TARIF SADMAN** changed the Assignee to 'Mahfuzul hasan' on **TA-13** - Requirements Elicitation  
 6 minutes ago [Comment](#)
- TARIF SADMAN** changed the Assignee to 'TARIF SADMAN' on **TA-14** - Discussion  
 7 minutes ago [Comment](#)
- TARIF SADMAN** changed the Assignee to 'Fahim, Abu Talha' on **TA-14** - Discussion  
 7 minutes ago [Comment](#)
- TARIF SADMAN** changed the Assignee to 'Hamidur Rahman Ullash' on **TA-14** - Discussion  
 7 minutes ago [Comment](#)
- TARIF SADMAN** changed the Assignee to 'Fahim, Abu Talha' on **TA-14** - Discussion  
 7 minutes ago [Comment](#)
- TARIF SADMAN** changed the Assignee to 'TARIF SADMAN' on **TA-14** - Discussion  
 7 minutes ago [Comment](#)
- TARIF SADMAN** changed the Assignee to 'TARIF SADMAN' on **TA-17** - Finalise plans  
 8 minutes ago [Comment](#)
- TARIF SADMAN** changed the status to Done on **TA-19** - Ensuring client involvement with a resolution of 'Done'  
 9 minutes ago [Comment](#)

**Mahfuzul hasan** changed the status to Done on **TA-15** - Review with a resolution of 'Done'  
 Yesterday [Comment](#)

**Hamidur Rahman Ullash** updated the Sprint of **TA-15** - Review  
 Yesterday [Comment](#)

**TARIF SADMAN** created **TA-15** - Review  
 Yesterday [Comment](#)

**Fahim, Abu Talha** updated the Rank of **TA-10** - Elicitation of Requirements  
 Yesterday [Comment](#)

**Fahim, Abu Talha** changed the status to Done on **TA-10** - Elicitation of Requirements with a resolution of 'Done'  
 Yesterday [Comment](#)

**Fahim, Abu Talha** updated the Description of **TA-10** - Elicitation of Requirements  
 Done .  
 Yesterday [Comment](#)

**Hamidur Rahman Ullash** changed the status to Done on **TA-9** - Discussion with a resolution of 'Done'  
 Yesterday [Comment](#)

**Hamidur Rahman Ullash** changed the status to In Progress on **TA-9** - Discussion  
 Yesterday [Comment](#)

**Hamidur Rahman Ullash** commented on **TA-9** - Discussion  
 done.  
 Yesterday [Comment](#)

## Notification:

Project members will be notified in the notification area when issues are assigned to them.

TODAY

Direct

Mark all as read



TARIF SADMAN assigned an issue to you 8 minutes ago

Combine

TA-8 • Done



TARIF SADMAN assigned an issue to you 9 minutes ago

Discussion

TA-14 • Done



TARIF SADMAN changed an issue from To Do to Done 1 hour ago

Collect Pictures

TA-11 • Done



TARIF SADMAN updated an issue 15 hours ago

Collect Pictures

TA-11 • To Do



TARIF SADMAN updated an issue 15 hours ago

Collect Pictures

TA-11 • To Do



TARIF SADMAN updated an issue 15 hours ago

Collect Pictures

TA-11 • To Do



TARIF SADMAN assigned an issue to you 15 hours ago

Collect Pictures

TA-11 • To Do



TARIF SADMAN assigned an issue to you 15 hours ago

Discussion

TA-9 • To Do



TARIF SADMAN updated an issue 15 hours ago

Add pictures

TA-5 • Done



TARIF SADMAN changed an issue from In Progress to Done 15 hours ago

Add pictures

TA-5 • Done

### Benefit of using project management tools:

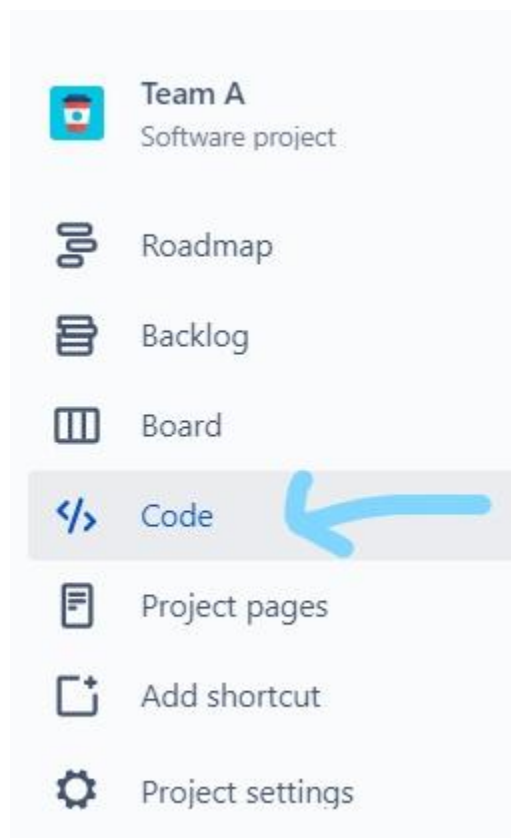
Work on streamlining the project's development, including better planning and scheduling.

- ☐ • The development of a better working environment for the project team.
- ☐ • Tasks can be assigned to a specific team member in an efficient manner.

Access to the other project member can be easily shared with a simple click. An example could be a file, the source code, or anything else. There is a simpler way to identify risk issues, improve the work, and share it with the team.

- ☐ • Create a project report based on their own efforts.
- ☐ • To meet the deadline, adhere to the project schedule.

In the JIRA software, our team has a unique need for one feature. This feature enables the developers and participants of the project to have access to the project's source code. JIRA can also be used to link issues to GitHub commits. As a result, the source code for a project can be shared with other developers so that they can use and modify it as they see fit, and then commit the code to GitHub.



Select a source code management tool

 **Bitbucket** [GET STARTED FREE](#)



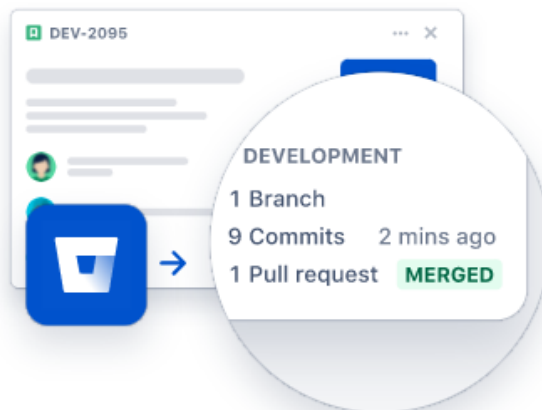
Connect to Bitbucket

Connect to other providers



## Simply copy & paste issue keys to start work in Jira Software

Use issue keys to link development tools to issues. Include an issue key in any branches, commit messages, or pull requests you create sending data back in to your Jira projects.



## Get visibility into your team's work, from issue to code

Create an automated DevOps workflow and minimize context switching between Jira Software and **Bitbucket**, **GitHub**, **GitLab**, and other source code management tools.

