

blinkit

India's last min app

Outlet Location Type

All

Outlet Size

All

Item Type

All

\$1.20M

TOTAL SALES



\$141

AVG SALES



8523

NO OF ITEMS



3.9

AVG RATING



metrics

Total Sales

Avg Sales

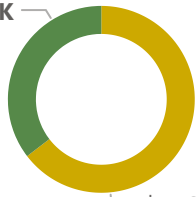
No of Items

Avg Rating

FAT CONTENT

Ite... Low Fat Regular

\$425.36K



\$776.32K


FAT BY OUTLET

Item... Low Fat Regular


Tier 3



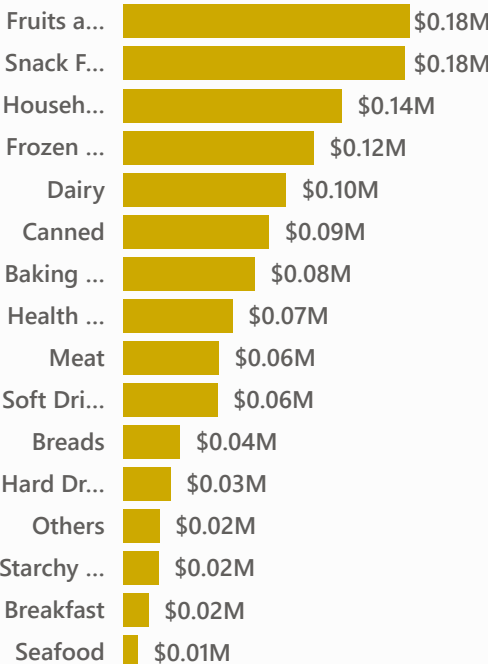
Tier 2



Tier 1



ITEM TYPES



OUTLET ESTABLISHMENT

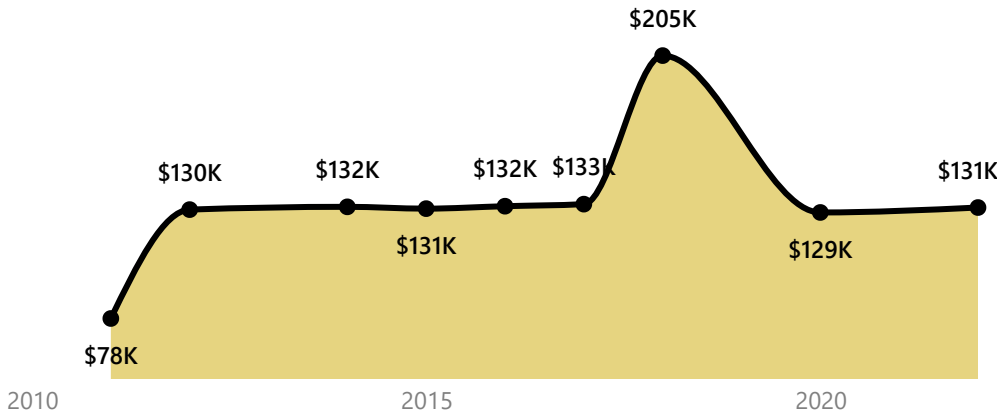
\$250K

\$200K

\$150K

\$100K

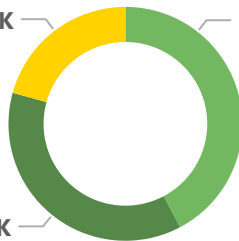
\$50K



OUTLET SIZE

Outlet... Medium Small High

\$248.99K



\$507.90K

\$444.79K

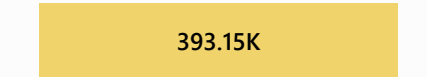
OUTLET LOCATION

100%

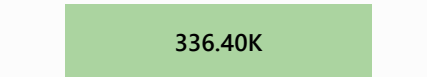
Tier 3



Tier 2



Tier 1



71.3%

OUTLET TYPE

Outlet Type	Total Sales	No of Items	Avg Sales	Avg Rating	Item Visibili
Supermarket Type1	\$787.55K	5577	\$141	4	0.06
Grocery Store	\$151.94K	1083	\$140	4	0.10
Supermarket Type2	\$131.48K	928	\$142	4	0.06
Supermarket Type3	\$130.71K	935	\$140	4	0.06