

Child Welfare Program Performance — 2023 Annual Review

52.20%

Compliance Rate

500

Total Cases

18

Near Misses

9.57

Avg Resolution Days

Compliance Rate by state



Compliance Rate by Month



state

☒ Kentucky

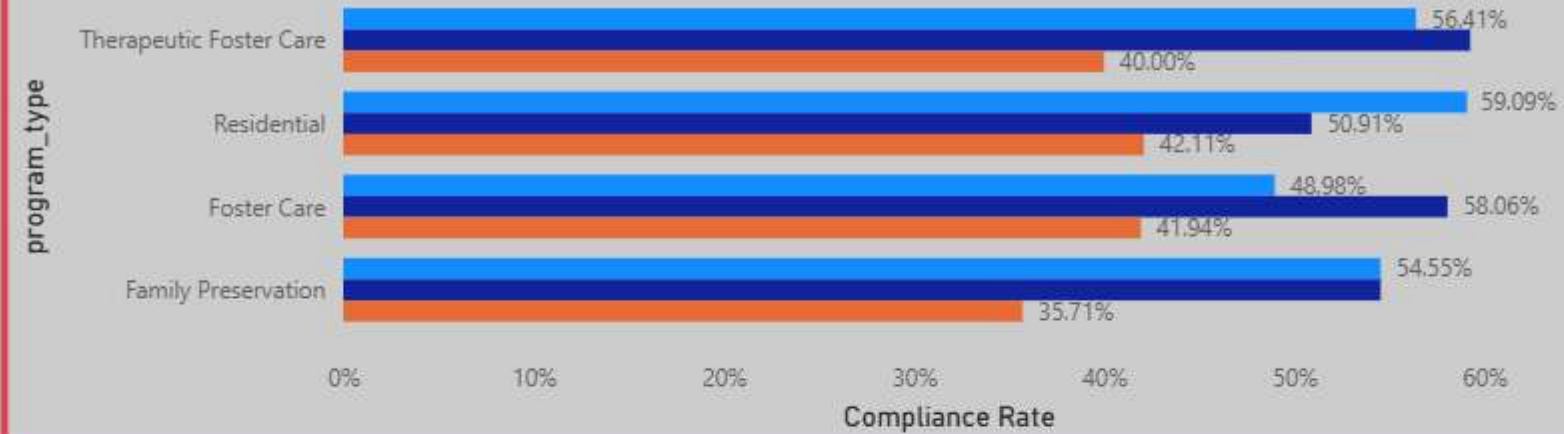
☒ Ohio

☒ West Virginia



Compliance Rate by program_type and state

state ● Kentucky ● Ohio ● West Virginia



worker_id	state	program_type	Sum of caseload_count	Compliance Rate
W002	Kentucky	Family Preservation	16	42.86%
W006	West Virginia	Family Preservation	27	57.14%
W010	Ohio	Family Preservation	14	50.00%
W014	Kentucky	Family Preservation	12	55.56%
W018	West Virginia	Family Preservation	23	40.00%
W022	Ohio	Family Preservation	16	58.33%
W026	Kentucky	Family Preservation	17	60.00%
W030	West Virginia	Family Preservation	22	46.67%
W034	Ohio	Family Preservation	16	66.67%
W038	Kentucky	Family Preservation	13	55.56%
W042	West Virginia	Family Preservation	24	25.00%
W046	Ohio	Family Preservation	16	60.00%
W050	Kentucky	Family Preservation	13	36.36%
W001	Ohio	Foster Care	10	50.00%
W005	Kentucky	Foster Care	20	41.67%
Total			849	52.20%

First program_type by state

Kentucky
Family Preservation

Ohio
Family Preservation

West Virginia
Family Preservation

18

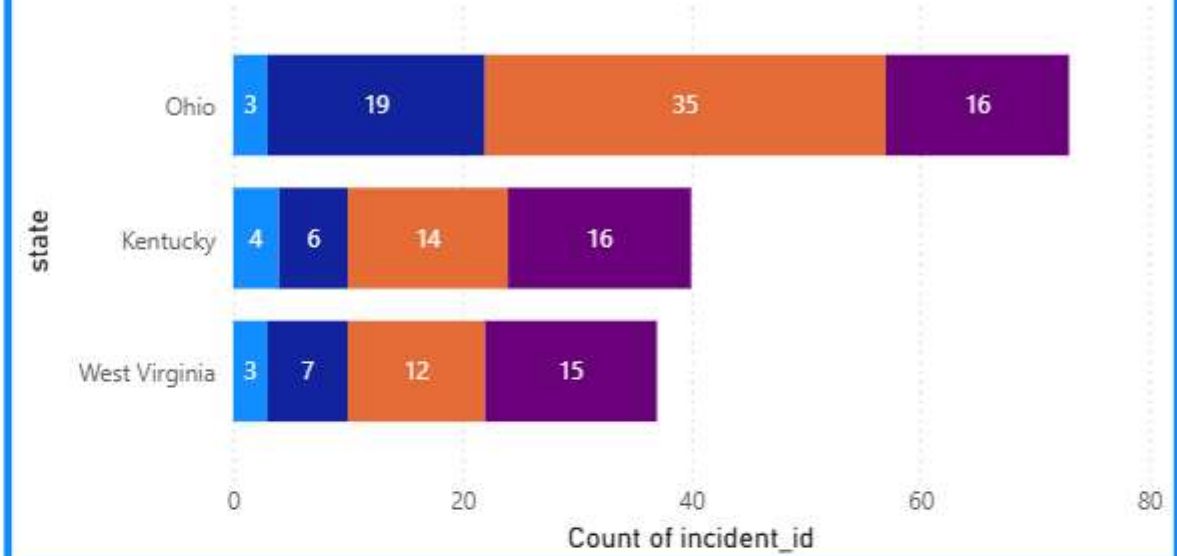
Near Misses

9.57

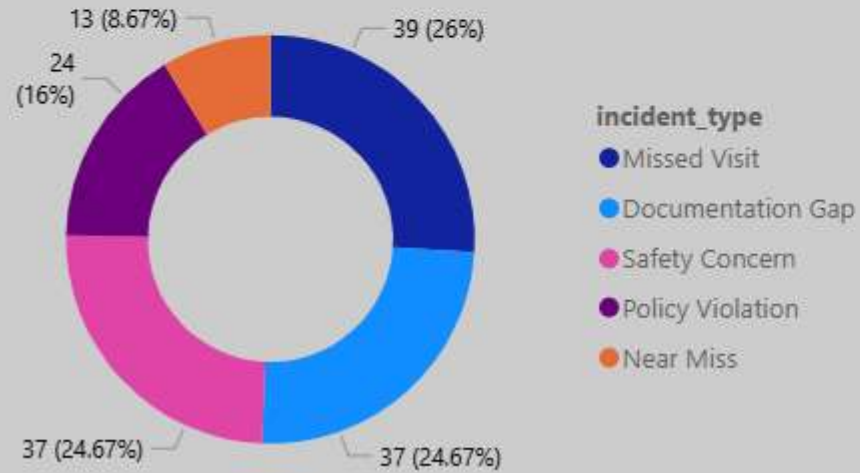
Avg Resolution Days

Count of incident_id by state and severity

severity Critical High Low Medium



Count of incident_id by incident_type



Count of incident_id by Month

