

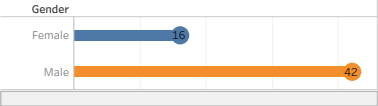
HR Analytics Dashboard

Education
Master's Degree

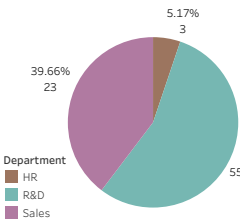
KPI

Attrition Count	Attrition Rate	Employee Count	Active Employees	Avg. Age
58.0	14.57%	398.0	340.0	39.3

Attrition by Gender



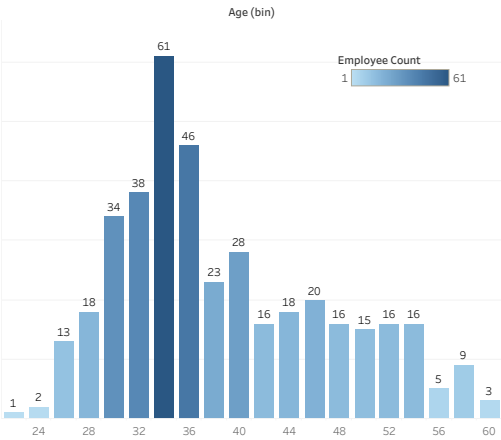
Department Wise Attrition



Job Satisfaction Rating

Job Role	Job Satisfaction				Grand Total
	2	1	3	4	
Healthcare Representative	8	5	18	13	44
Human Resources	3	1	5	1	10
Laboratory Technician	9	13	22	14	58
Manager	8	8	6	7	29
Manufacturing Director	5	8	14	11	38
Research Director	5	2	10	6	23
Research Scientist	13	14	20	32	79
Sales Executive	14	21	27	39	101
Sales Representative	2	2	5	7	16
Grand Total	67	74	127	130	398

Number of Employees By Age Group



Education Field Wise Attrition

