

Customer Purchase Insight

Sales Overview

Growth

Buyers

Summary



Sales Overview

month

April

August

December

February

January

July

June

March

May

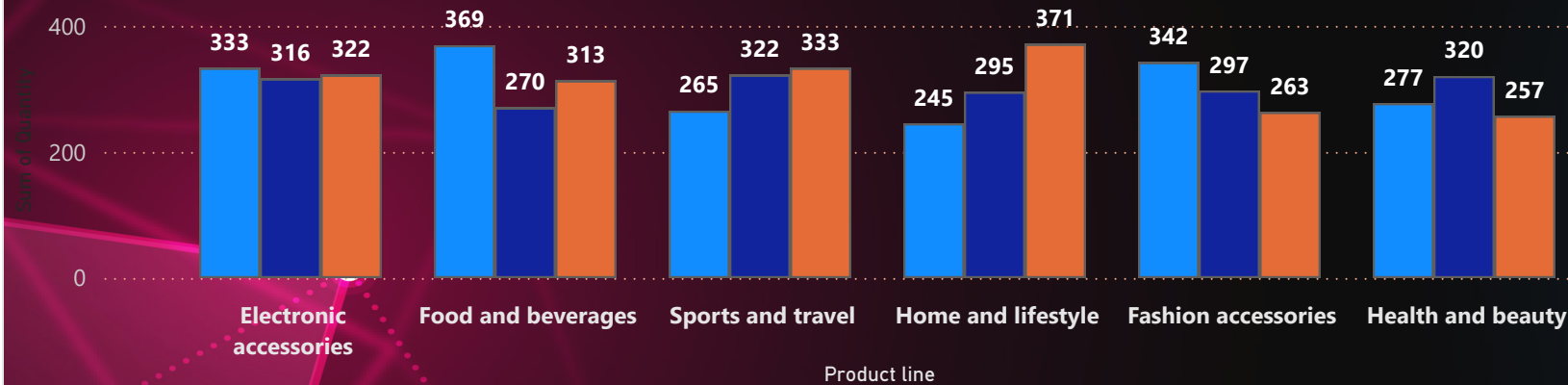
November

October

September

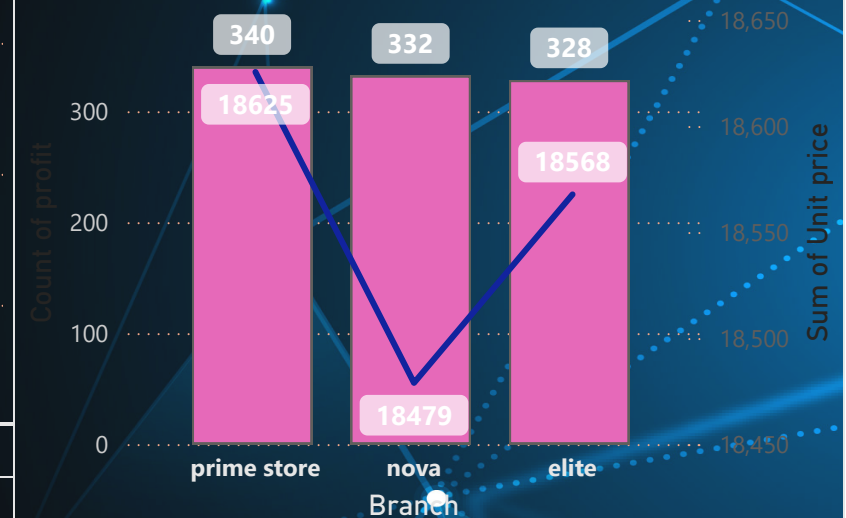
Sum of Quantity by Product line and Branch

Branch elite nova prime store



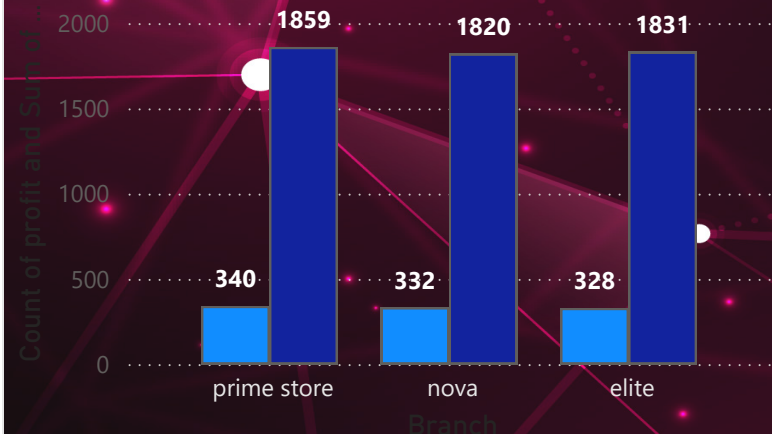
Count of profit and Sum of Unit price by Branch

Count of profit Sum of Unit price

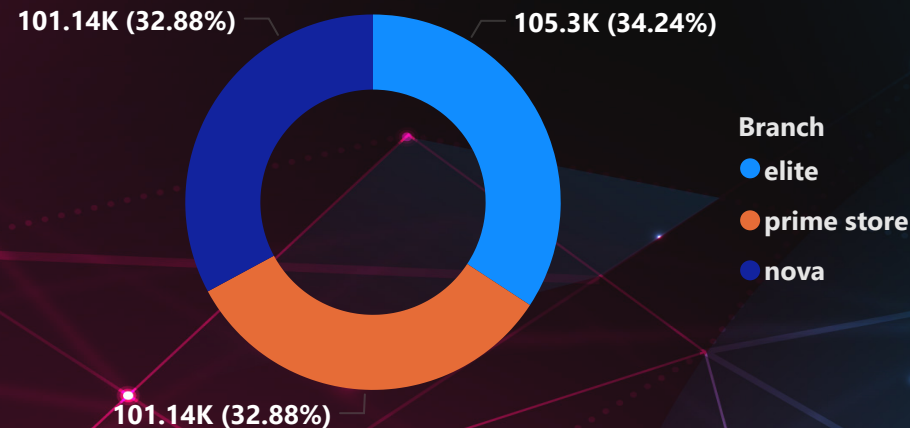


Count of profit and Sum of Quantity by Branch

Count of profit Sum of Quantity



Sum of cogs by Branch



Report

Branch

Count of profit and total Sum of Unit price are positively correlated with each other.

Sum of Unit price and Count of profit diverged the most when the Branch was prime store, when Sum of Unit price were 18,285 higher than Count of profit.

Home and lifestyle in Branch prime store made up 6.73% of Sum of Quantity, and had 333 Count of profit and 1820 Sum of Quantity.

Growth

month

April

August

December

February

January

July

June

March

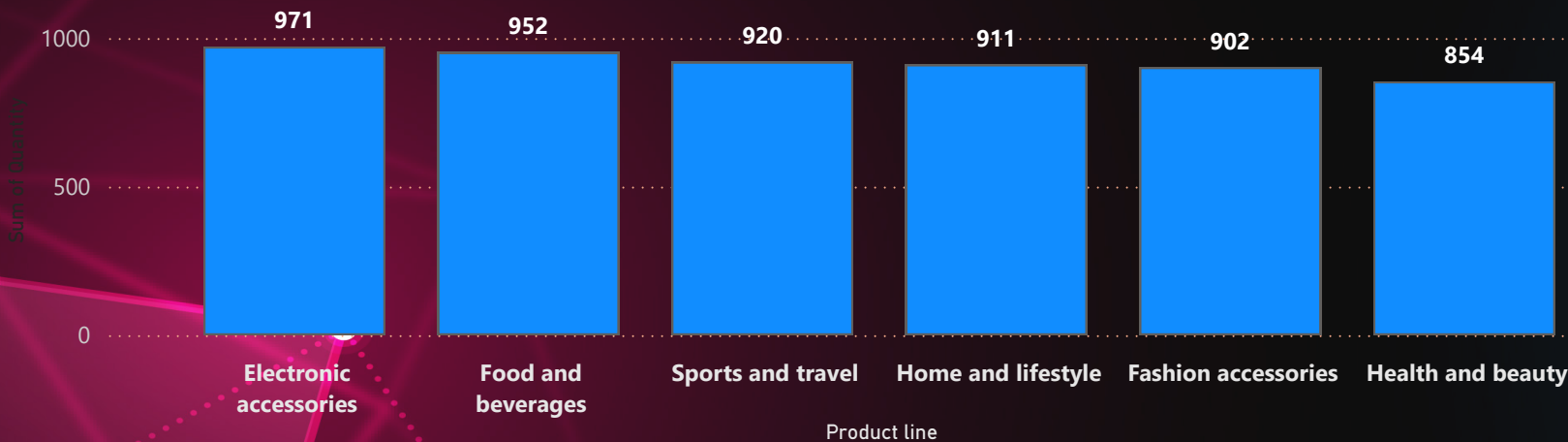
May

November

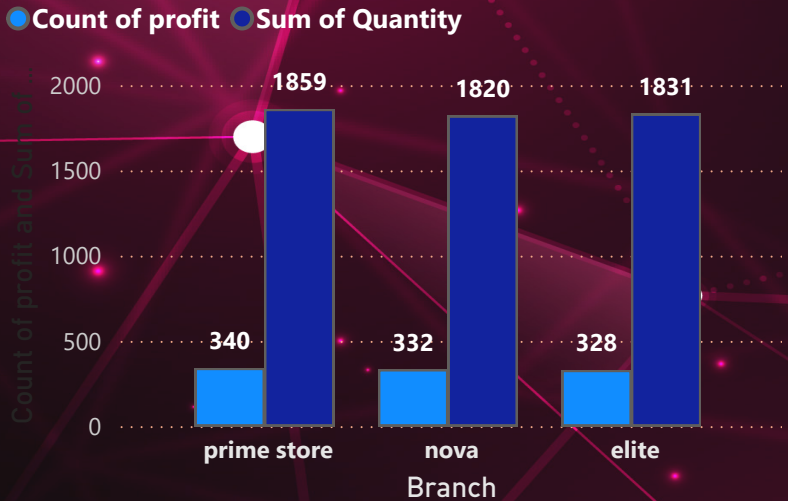
October

September

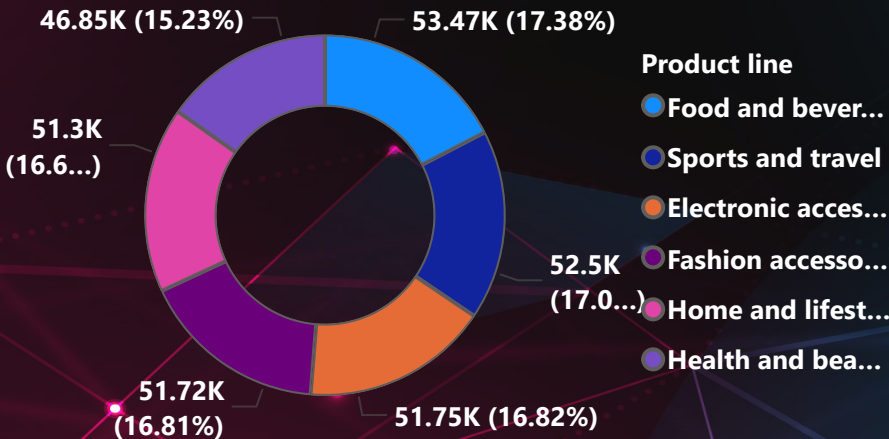
Sum of Quantity by Product line



Count of profit and Sum of Quantity by Branch



Sum of cogs by Product line



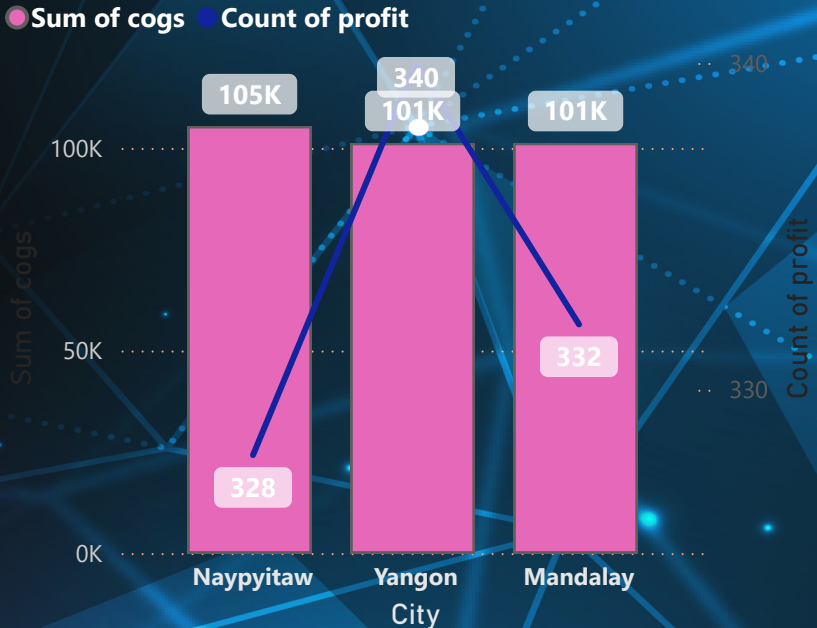
322.97

Average of profit

307.59K

Sum of cogs

Sum of cogs and Count of profit by City



Profit

Gender

Female

Male

5510

Sum of Quantity

55.67K

Sum of Unit price

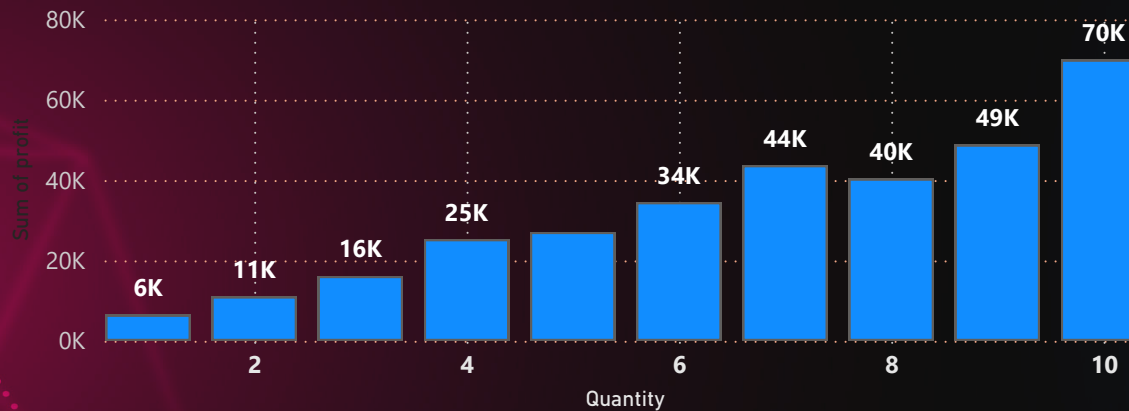
15.38K

Sum of gross income

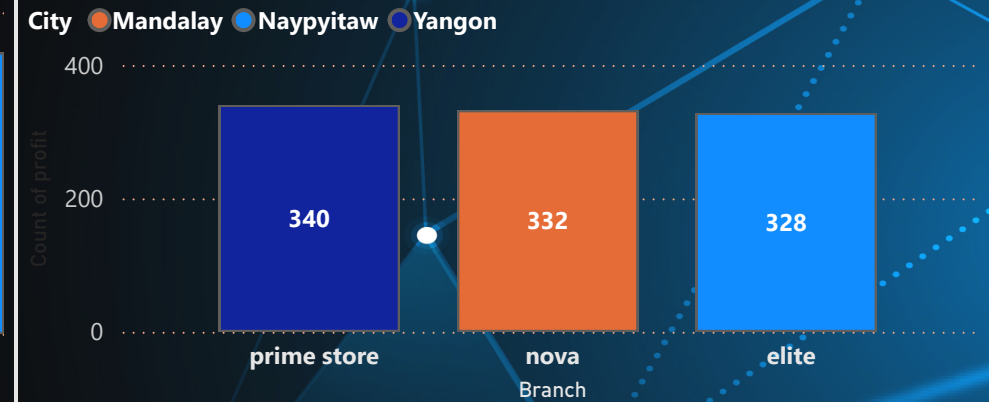
307.59K

Sum of cogs

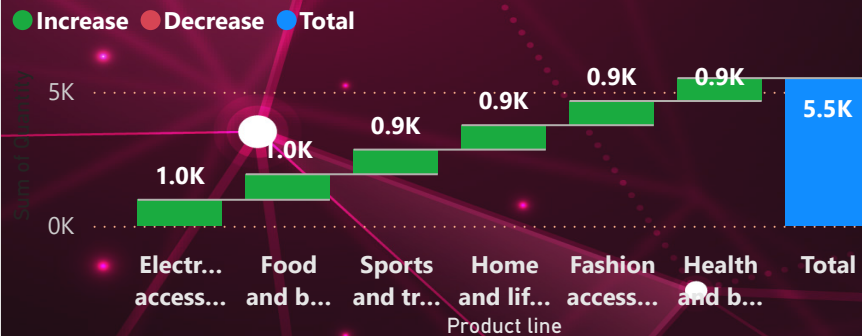
Sum of profit by Quantity



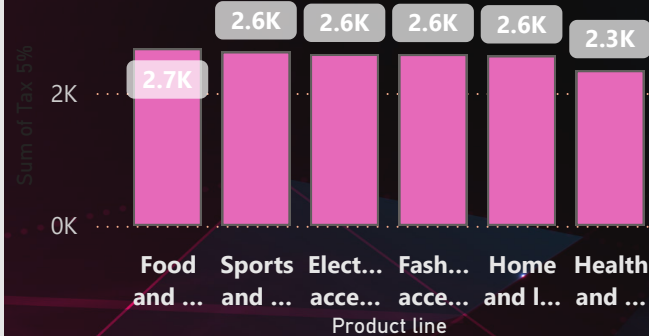
Count of profit by Branch and City



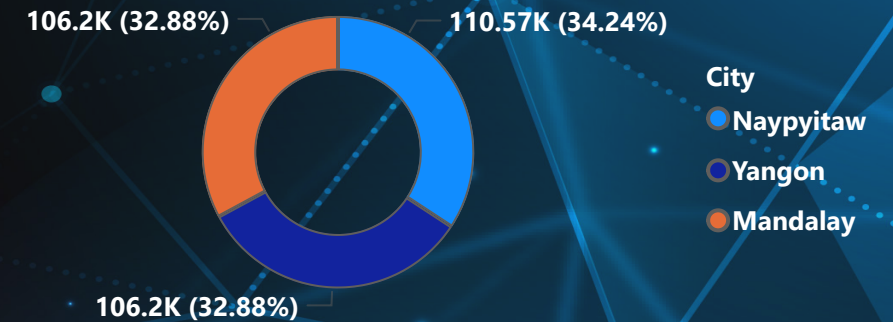
Sum of Quantity by Product line



Sum of Tax 5% by Product line



Sum of profit by City



month

April

August

December

February

January

July

June

March

May

November

October

September

Report

Sales

Count of profit and total Sum of Unit price are positively correlated with each other.

Sum of Unit price and Count of profit diverged the most when the Branch was prime store, when Sum of Unit price were 18,285 higher than Count of profit.

Home and lifestyle in Branch prime store made up 6.73% of Sum of Quantity. nova had 332 Count of profit and 1820 Sum of Quantity. prime store had 340 Count of profit and 1859 Sum of Quantity. elite had 328 Count of profit and 1831 Sum of Quantity.

Report

Growth

At 340, prime store had the highest Sum of cogs and was 3.66% higher than elite, which had the lowest Sum of cogs at 328.

Sum of cogs and total Count of profit are positively correlated with each other.

prime store accounted for 34.00% of Sum of cogs.

Sum of Unit price and Count of profit diverged the most when the City was prime store, when Sum of Unit price were 18,285 higher than Count of profit.

Report

profit

At 340, prime store had the highest Sum of Tax 5% and was 3.66% higher than elite, which had the lowest Sum of Tax 5% at 328. prime store accounted for 34.00% of Sum of Tax 5%. prime store had the highest total Sum of Quantity at 309.83, followed by elite at and prime store at 340.

Home and lifestyle in Product line prime store made up Count of profit of Sum of Quantity.

prime store had the highest average Sum of Quantity at , followed by elite at 1,01,143.21 and nova at 1,01,140.64.