

Credit Card Transaction Report

Revenue

55M

Trans_amt

45M

Interest

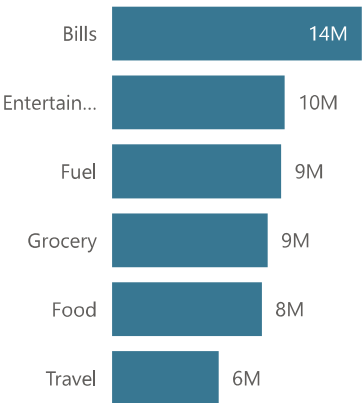
8M

Trans_cnt

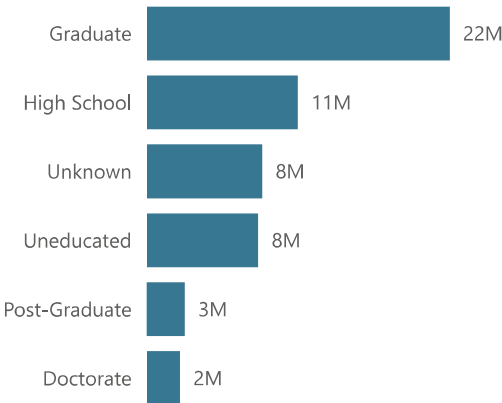
656K

Card_Category	Sum of Revenue	Sum of Total_Trans_Amt	Sum of Interest_Ea
Blue	46139398	36957875	6,495,88
Gold	2454072	2024078	373,78
Platinum	1135608	953314	161,62
Silver	5586332	4586746	812,08
Total	55315410	44522013	7,843,38

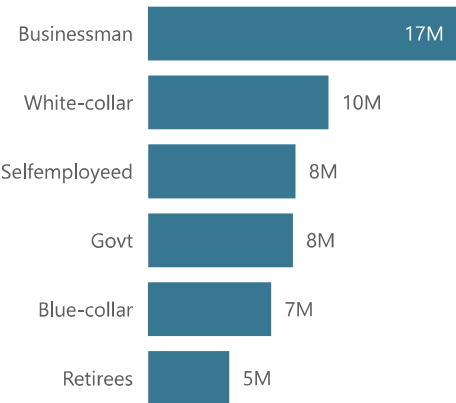
Revenue by Expenditure Type



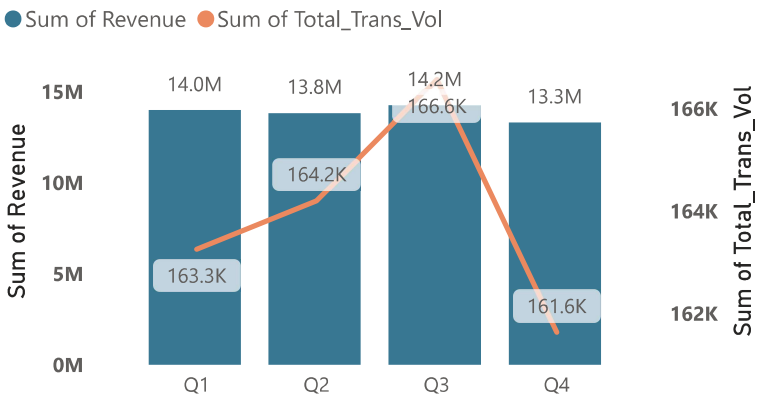
Revenue by Education Level



Revenue by Job Type



QTR Revenue and Total Trans Count



Clear Filters

Week_Start_Date

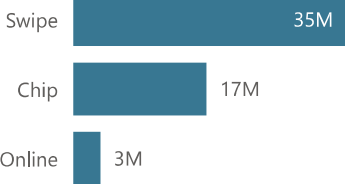
All

F M

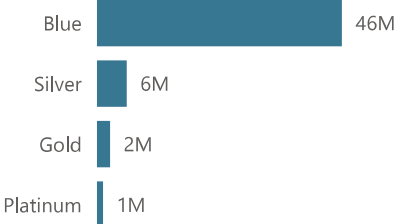
Medium Low High

Silver Blue Gold Platinum

Revenue by Use Chip



Revenue by Card Category



Credit Card Customer Report

Revenue

55M

Income

576M

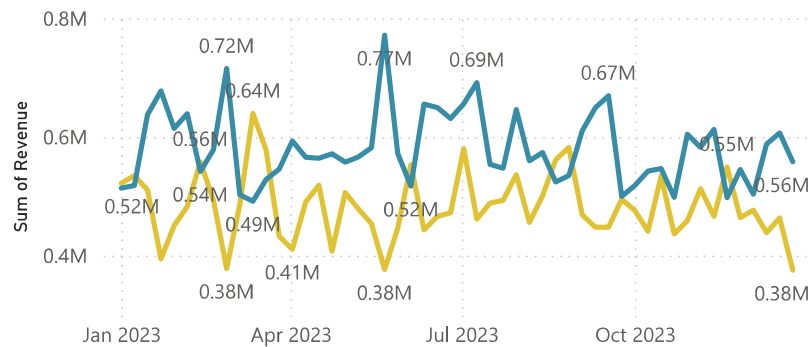
Interest

8M

CSS

3.19

Revenue vs Gender



Q4

Q3

Q2

Q1

Week_Start_Date

All

Swipe

Online

Chip

Silver

Blue

Gold

Platinum

M

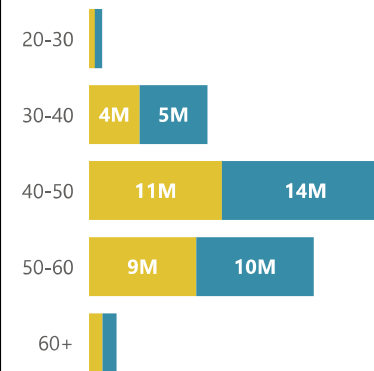
F

30M

25M

Age Group

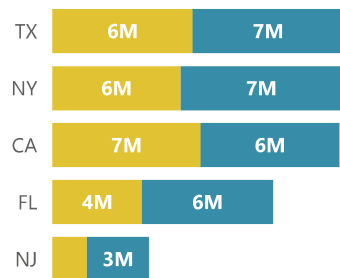
Gender ● F ● M



Customer_Job	Revenue	Total_Trans_Amt	Income
Businessman	17387832	14285412	186959919
White-collar	10114656	8221742	103930055
Selfemployeed	8261758	6395026	75313288
Govt	8111701	6507875	88773989
Blue-collar	6904279	5488838	72262158
Retirees	4535184	3623120	48675030
Total	55315410	44522013	575914439

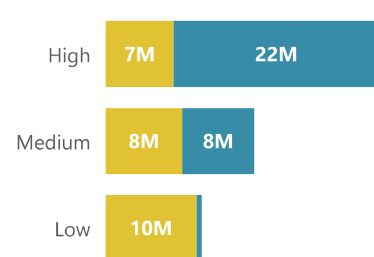
Top 5 States

Gender ● F ● M



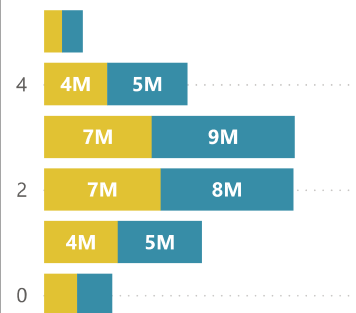
Salary Group

Gender ● F ● M



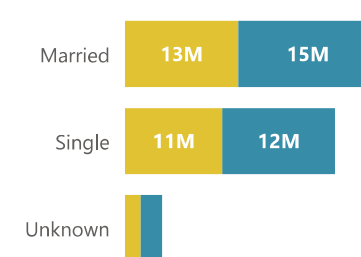
Dependent Count

Gen... ● F ● M



Marital Status

Gender ● F ● M



Education Level

Gen... ● F ● M

