



Super Store Sales Dashboard

Central

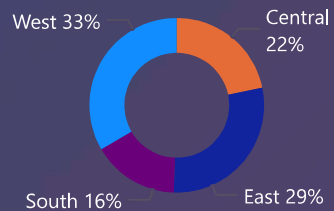
East

South

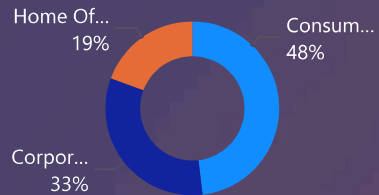
West

Clear Filters

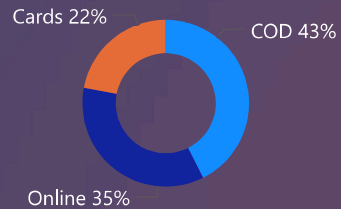
Sum of Sales by Region



Sum of Sales by Segment



Sum of Sales by Payment Mode



Sales

1.6M

Profit

175K

Order

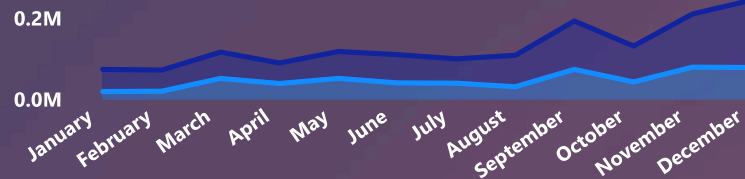
22K

Avg Delivery

4

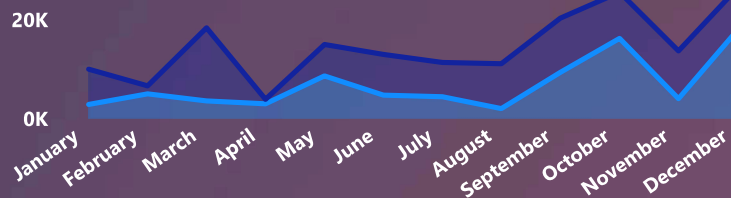
Monthly Sales by YoY

Year ● 2019 ● 2020




Monthly Profit by YoY

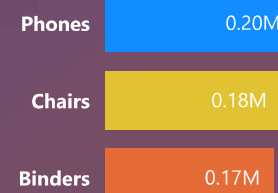
Year ● 2019 ● 2020



Sum of Sales by Category

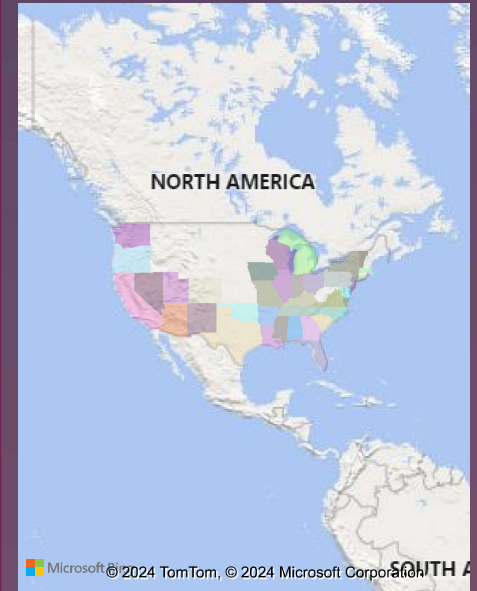


Sum of Sales by Sub-Category



Sum of Sales & Profit by State

Sales ● 0.836 ● 1.192 ● 1.272 ● 1.344



Sum of Sales by Ship Mode

