
Capstone Project 2:

Biodiversity for the National Parks

Name: Tasio Oderkerk
Date: 01-03-2018
Mail: Tasio.Oderkerk@gmail.com

Content

Introducing the data

Significance of
endangered species

Recommendation for
conservationists

Foot and mouth
disease (sample size)

Other graphs

Content

Introducing the data

Significance of
endangered species

Recommendation for
conservationists

Foot and mouth
disease (sample size)

Other graphs

Introduction to the data

Two data sets:

Species

Observations (7 days)

Unique Species:

5541

Key:

“scientific_name”

Species Columns:

category, scientific_name, common_names, conservation_status

Observation Columns:

scientific_name, park_name, observations

Content

Introducing the data

Significance of
endangered species

Recommendation for
conservationists

Foot and mouth
disease (sample size)

Other graphs

Species

Unique Species: 5541
Unique categories: 7 (Mammal, Bird, Reptile
Amphibian, Fish, Vascular Plant
Nonvascular Plant)
Conservation status: 5 (NaN, Species of Concern,
Endangered, Threatened,
In Recovery)

	category	scientific_name	common_names	conservation_status
0	Mammal	Clethrionomys gapperi gapperi	Gapper's Red-Backed Vole	NaN
1	Mammal	Bos bison	American Bison, Bison	NaN
2	Mammal	Bos taurus	Aurochs, Aurochs, Domestic Cattle (Feral), Dom...	NaN
3	Mammal	Ovis aries	Domestic Sheep, Mouflon, Red Sheep, Sheep (Feral)	NaN
4	Mammal	Cervus elaphus	Wapiti Or Elk	NaN

Content

Introducing the data

Significance of
endangered species

Recommendation for
conservationists

Foot and mouth
disease (sample size)

Other graphs

Observations

Unique Species: 5541 (“scientific_name”)
Unique Parks: 4 (“park_name”)

observations.head()

	scientific_name	park_name	observations
0	Vicia benghalensis	Great Smoky Mountains National Park	68
1	Neovison vison	Great Smoky Mountains National Park	77
2	Prunus subcordata	Yosemite National Park	138
3	Abutilon theophrasti	Bryce National Park	84
4	Githopsis specularioides	Great Smoky Mountains National Park	85

Content

Introducing the data

Significance of endangered species

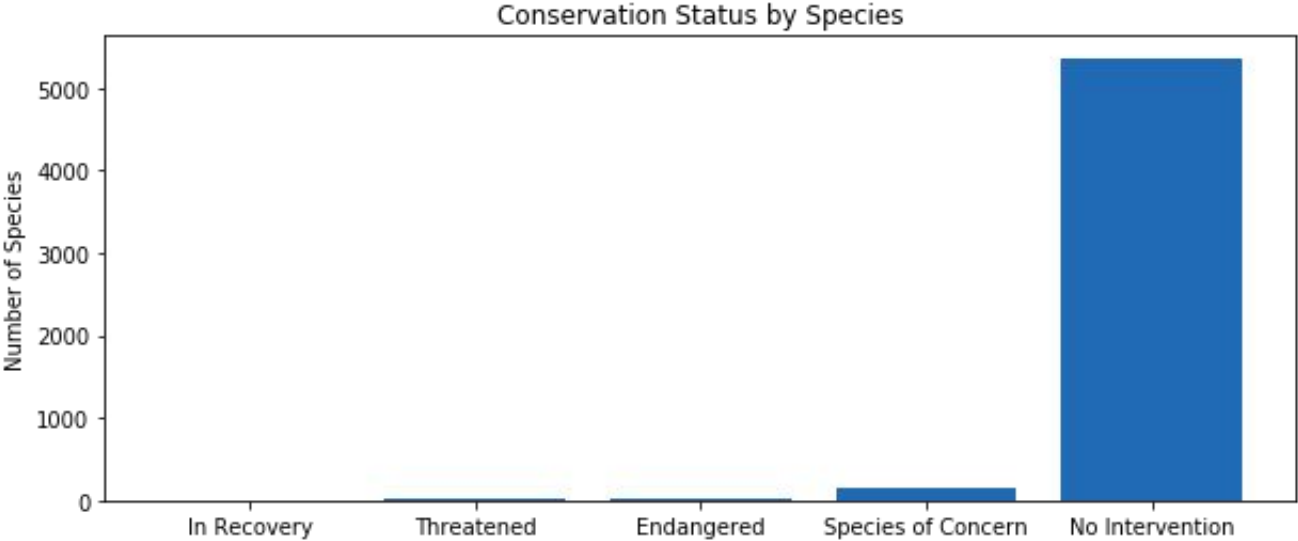
Recommendation for conservationists

Foot and mouth disease (sample size)

Other graphs

Conservation Status

In Recovery	4
Threatened	10
Endangered	15
Species of Concern	151
No Intervention	5363



Content

Introducing the data

Significance of endangered species

Recommendation for conservationists

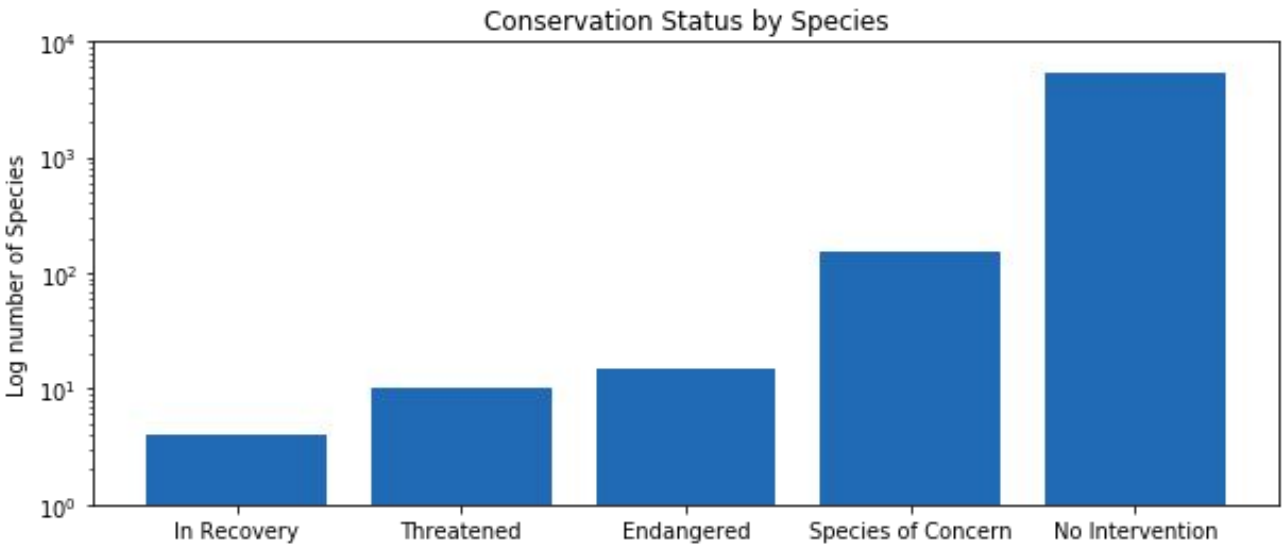
Foot and mouth disease (sample size)

Other graphs

Conservation Status

In Recovery	4
Threatened	10
Endangered	15
Species of Concern	151
No Intervention	5363

(Watch out logarithmic)



Content

Introducing the data

Significance of
endangered species

Recommendation for
conservationists

Foot and mouth
disease (sample size)

Other graphs

Protection status by category

	category	not_protected	protected	percent_protected
0	Amphibian	72	7	0.09
1	Bird	413	75	0.15
2	Fish	115	11	0.09
3	Mammal	146	30	0.17
4	Nonvascular Plant	328	5	0.02
5	Reptile	73	5	0.06
6	Vascular Plant	4216	46	0.01

Content

Introducing the data

Significance of
endangered species

Recommendation for
conservationists

Foot and mouth
disease (sample size)

Other graphs

Birds compared to Mammals

Are Mammals more likely to be Endangered than Birds?

	not protected	protected
Mammal	146	30
Bird	413	75

chi squared test $\rightarrow p=0.69 \rightarrow$ Not significant!!!

Content

Introducing the data

Significance of
endangered species

Recommendation for
conservationists

Foot and mouth
disease (sample size)

Other graphs

Reptiles compared to Mammals

Are Mammals more likely to be Endangered than Reptiles?

	not protected	protected
Mammal	146	30
Reptile	73	5

chi squared test $\rightarrow p=0.04 \rightarrow$ Significant!!!

Content

Introducing the data

Significance of
endangered species

Recommendation for
conservationists

Foot and mouth
disease (sample size)

Other graphs

Focus on the Mammals

Reptiles are less likely to be in need of protection compared to Mammals



Content

Introducing the data

Significance of
endangered species

Recommendation for
conservationists

Foot and mouth
disease (sample size)

Other graphs

Collect data over time

Collecting a batch of data each year can give insight in:

1. The development of species over time
2. Determine significant changes
3. The dependencies of species on each other
4. Combining these data sets with weather data and/or other datasets that monitor external parameters, could be used to indicate external influences on the growth of species

Content

Introducing the data

Significance of endangered species

Recommendation for conservationists

Foot and mouth disease (sample size)

Other graphs

Sample size for FaMD program

Baseline = 15%

Change to detect = 5%

Minimum Detectable Effect = $0.05 / 0.15 \times 100 = \sim 33\%$

Significance = 90%

=> Sample size* = 520

520/507=> ~1 week in Yellowstone

520/250 => ~2 weeks in Bryce

park_name	observations
Bryce National Park	250
Great Smoky Mountains National Park	149
Yellowstone National Park	507
Yosemite National Park	282

Content

Introducing the data

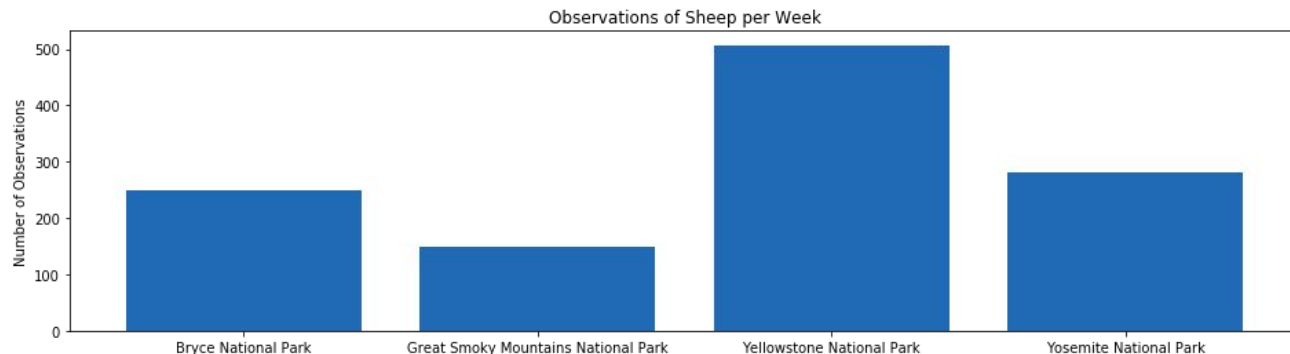
Significance of
endangered species

Recommendation for
conservationists

Foot and mouth
disease (sample size)

Other graphs

Observations of sheep per week



Content

Introducing the data

Significance of endangered species

Recommendation for conservationists

Foot and mouth disease (sample size)

Other graphs

List of endangered species

	category	scientific_name	common_names
8	Mammal	Canis lupus	Gray Wolf
9	Mammal	Canis rufus	Red Wolf
34	Mammal	Myotis grisescens	Gray Myotis
39	Mammal	Myotis sodalis	Indiana Bat, Indiana Or Social Myotis
72	Mammal	Glaucomys sabrinus coloratus	Carolina Northern Flying Squirrel, Northern Fl...
173	Bird	Grus americana	Whooping Crane
276	Bird	Vermivora bachmanii	Bachman's Warbler, Bachman's Wood Warbler
343	Bird	Picoides borealis	Red-Cockaded Woodpecker
540	Fish	Etheostoma percnurum	Duskytail Darter
570	Fish	Noturus baileyi	Smoky Madtom
2497	Vascular Plant	Geum radiatum	Mountain Avens, Spreading Avens
3275	Fish	Chasmistes liorus	June Sucker
4446	Mammal	Ovis canadensis sierrae	Sierra Nevada Bighorn Sheep
4448	Mammal	Canis lupus	Gray Wolf, Wolf
4505	Bird	Gymnogyps californianus	California Condor
4601	Amphibian	Rana sierrae	Sierra Nevada Yellow-Legged Frog