

SEAK / Speakology AI – dokumentacja widoków

Noa Noakowski • 25 lutego 2026

Podsumowanie kluczowych obserwacji

- Onboarding prowadzi użytkownika krok-po-kroku (ponad 15 ekranów) – przydałby się pasek postępu lub tryb skrócony.
- Kreator kursów jest intuicyjny, ale nie ma importu istniejących materiałów ani wskazówek dla nowych nauczycieli.
- Panel Teaching jest kompletny (gradebook, transcripts, insights, assignments, quizzes, roster, settings), lecz bez studentów wszystko jest puste – warto dodać dane demo.
- Wsparcie i dokumentacja (mail/telefon/WhatsApp/szkolenia) są mocno wyeksponowane i dostępne z wielu ekranów.
- Brakuje globalnej wyszukiwarki, responsywnego layoutu dla mobile i jasnego komunikatu o wygaśniętym trialu (baner jest nachalny, ale nic nie da się zrobić z poziomu UI).


Rejestracja nauczyciela

Formularz startowy z logowaniem Google/Microsoft lub e-mailem.



Create your Speakology teacher account

Hi! Welcome to Speakology AI! When you sign up for a teacher account, you'll be able to create your own courses, build the course structure and invite your students.

 Continue with Google

 Continue with Microsoft

Or continue with your email

First name

Last name

Bill

Nye

Email

 bill-nye@the-science-guy.com

Your institution name

 Start typing to search for your institution...

What is your role at the institution?

Select one...

Password

 *****

Confirm Password

 *****

Sign up for Speakology →

Already have an account? [Sign in](#)

Weryfikacja e-mail

Speakology wymusza potwierdzenie adresu lub pozwala je pominąć — warto podkreślić korzyści z weryfikacji.



An email was sent to: noa.noakowski@gmail.com

Please verify your email.

If you didn't receive an email

Check spam or resend. You can also skip verification if needed.

Resend the email


Skip email verification

Sign out of your account



Trial vs kod dostępu


Wyboru pomiędzy darmową wersją próbną a aktywacją kodu od zespołu Speakology.



HomeCoursesAssignmentsYour profile

Get started with Speakology AI


If you have any questions, please contact us at ben@speakology.ai or at (954) 803-1045.



Join Speakology AI

To get access to Speakology AI as a teacher, please enter the access code provided to you by the Speakology AI team.

Access Code

 e.g. NBPS21238

Continue

Cancel

Start a trial


- ✓ No cost
- ✓ Interactive
- ✓ See results
- ✓ Upgrade

from

le to

← Back

[Sign out of your account](#)



Kod dostępu

Modal do wpisania kodu typu „damian8893”. Brakuje podpowiedzi skąd go wziąć.

Sign out

AI conversation partners for your language class

A speaking tutor for every student — available 24/7, instant feedback on mistakes, you control the pedagogy, and a full gradebook to track it all.



Continue

Intro produktowe

Pierwszy ekran onboardingowy – AI tutor 24/7, feedback i gradebook.

[Sign out](#)

AI conversation partners for your language class

A speaking tutor for every student — available 24/7, instant feedback on mistakes, you control the pedagogy, and a full gradebook to track it all.



Continue

Biblioteka tematów

Gotowe scenariusze i kreator własnych tematów, pola ACTFL/Vocab/Grammar.

Sign out



Choose topics from our library, or build your own

Pick from ready-made conversation topics or create custom ones tailored to your curriculum.

TOPIC LIBRARY

Café culture

Start Video Call

When we were kids

Start Video Call

Daily routines

Start Video Call

Identity and relationships

Start Video Call

Travel plans

Start Video Call

Food and cooking

Start Video Call

CUSTOM TOPIC BUILDER

New Conversation Topic

TOPIC

My neighborhood

ACTFL LEVEL

Intermediate Mid

TARGET VOCAB

el vecindario, la cuadra, el parque...

GRAMMAR FOCUS

Estar + location, hay, prepositions

FEEDBACK STYLE

Recast — naturally rephrase errors in context

Continue

Profile AI

Galeria awatarów i akcentów – buduje wiarygodność immersji językowej.

[Sign out](#)



Diverse AI profiles with real accents

Authentic accents, unique personalities, and different cultural backgrounds — so students get real-world speaking exposure, available 24/7.



Continue

Diagnoza wyzwania

Checklist problemów (tema, brak czasu, brak języka docelowego).

[Sign out](#)



What are the biggest challenges in your class right now?



Students are nervous to speak

☐

Not enough class time for speaking

☐

Students avoid using the target language

☐

Grading oral work takes too long

☐

Mixed proficiency levels

☐

We use this to personalize your trial experience.

Continue

Case study UWisc

Historia sukcesu + paski progresu – warto linkować po ten opis.

[Sign out](#)



Students who use Speakology gain confidence faster

Case study

Early tests with students at the University of Wisconsin indicate that consistent Speakology use can increase speaking test scores on nationally used proficiency tests.

Speaking confidence



Proficiency test scores



More speaking practice = more confidence = better results.

Continue

Planowane użycie

Jak nauczyciel zamierza wykorzystać Speakology (domowe, w klasie itd.).

[Sign out](#)



How do you expect to use Speakology with students?



Homework or weekly assignments

☐

In class speaking practice

☐

Short check-ins or assessments

☒

Supplemental or optional practice

☐

Virtual conversation partner

☐

Not sure yet

☐

Continue

Preview gradebook

Mockup ocen i feedbacku – można dodać info o eksporcie CSV.

Sign out



Students get instant feedback. You get the full picture.

After every conversation, students receive detailed feedback on their speaking. You see it all in your gradebook.

Gradebook				
Student	Introducing Yourself	At the Market	Weekend Plans	Giving Directions
Emma S.	92	85		88
Liam R.	78	91	86	
Sofia M.	95	88	92	90
Noah T.		72	80	85
Olivia K.	88		76	92

Student Feedback

After each conversation

92

Great job!

ACTFL: Intermediate Mid

Grammar

88

Vocabulary

92

Pronunciation

85

Task Completion

95

AI Feedback

Great use of past tense verbs

Try using more transition words

Good vocabulary range for this level

Continue

Decydent zakupowy

Segmentacja: kto zwykle kupuje narzędzia w instytucji.

[Sign out](#)



Who typically purchases instructional tools at your institution?



I do



My department



District or school administration



Students



Not sure

Continue

Standardy edukacyjne

Obsługa ACTFL, CEFR, IB, AP, WIDA – ważne dla kompatybilności.

[Sign out](#)



Aligned with the standards you already teach to

Speakology works with leading educational frameworks so it fits right into your classroom.

ACTFL World Languages

WIDA ESL/ELL

CEFR International

AP College Board

IB International Baccalaureate

- ✓ Integrates with your existing lesson plans and curriculum
- ✓ Track student progress against specific proficiency standards
- ✓ AI adapts to individual student levels automatically
- ✓ Prepares students for standardized proficiency assessments

Continue

Timing wdrożenia

Kiedy szkoła przyjmuje nowe narzędzia – dane sprzedażowe.

[Sign out](#)



When does your institution usually adopt new tools?

We'd love to support your adoption process at the right time — no spam, we promise.

Jan	Feb	Mar	Apr
May	Jun	Jul	Aug
Sep	Oct	Nov	Dec

or

Any time

Continue

Kana■y wsparcia

Mail, telefon, WhatsApp, szkolenia – buduje zaufanie.

Sign out



Need help at any point? We've got you.

Want a platform walkthrough? Need help setting up topics or inviting students? Training session for your team? Just let us know.

✉ Email us: contact@speakology.ai

☎ Call or text: [\(954\) 803-1045](tel:(954)803-1045)

💬 WhatsApp: [+56 9 7752 6149](tel:+56977526149)

📅 Schedule a free training session: [Book here](#)

Continue

Podsumowanie onboarding


Opis AI asystenta, możliwości konfiguracji, CTA start trial.

Sign out



Your AI teaching assistant, following your lead

Spend less time grading and giving feedback, and more time with your students.



Topic

Scenario

Roles

Design speaking activities — set the topic, scenario, roles, and learning objectives

ACTFL

WIDA

CEFR

AP

IB

Pick your rubric — ACTFL, WIDA, CEFR, AP, IB, or your own

Who leads

AI

Student

Mixed

Recast errors

☒

Bilingual AI speech

☐

Show captions

☒

Configure conversation content and settings

Grammar

92

Vocabulary

85

The AI grades and gives feedback on every conversation

Start my trial

Konfiguracja konta

Wybór języka ojczystego i płać – długi scroll, przydałaby się wyszukiwarka.



Hi Noa! Let's set up your account

Select your native language

 Mój język ojczysty to polski


 My native language is English

 Mi lengua nativa es español

 Minha língua nativa é o português

 Ma langue maternelle est le français

 Meine Muttersprache ist Deutsch

 La mia lingua madre è l'italiano

What's your gender?

 Select one...

We ask this so our AI instructors can address you correctly as some languages use gendered words.

Let's go →

[Sign out of your account](#)



Pusty Home

CTA „Start creating your course”, brak szybkiego tutorialu.



Welcome to Speakology!


Try it out right now by building your course!

Start creating your course →



Kreator kursu – krok 1

Nazwa kursu i język + dynamiczna lista instruktorów AI.



[Home](#)[Courses](#)[Assignments](#)[Your profile](#)

Course name and language

Class periods and sections

Course structure

Finish

Let's start by filling out some basic information about your course.


What is the name of your course?

e.g. Spanish 101

What language is this course?

Select one...

Continue to Class periods →



Lista kursów

Widok „Your courses”. Przydałoby się hint dla nowych użytkowników.


Your courses 





+ New course ▾



Okresy lekcyjne

Opcjonalne dodawanie periods, na razie bardzo basic.




 Home  Courses  Assignments  Your profile

Course name and language

Class periods and sections

Course structure

Finish


 Remove course

Does this course have class periods?

+ Add period

← Back to Course name

Continue to Course structure →



Szablony kursów

English 1-3, Aviation, Business – warto dodać poziomy CEFR w nazwach.

Course name and language

Class periods and sections

Course structure

Finish

Remove course

Pick your starting template

Choose a course template to get started quickly. You can always customize it later from your Teaching Dashboard.

English 1

The beginner course (A1–A2) teaches basic English for everyday life.

51 modules, grouped in 12 chapters

WIDA level: Level 1: Entering to Level 2: Emerging ⓘ

Select as template

English 2

This intermediate course (A2–B1) builds confidence for longer conversations.

48 modules, grouped in 11 chapters

WIDA level: Level 2: Emerging to Level 3: Developing ⓘ

Select as template

English 3

This advanced course (B2–C1) develops fluency and accuracy for complex conversations.

40 modules, grouped in 10 chapters

WIDA level: Level 4: Expanding to Level 5: Bridging ⓘ

Select as template

Professional English for Business and Administration

This advanced course develops professional English for the workplace across different fields.

26 modules, grouped in 5 chapters

WIDA level: Level 5: Bridging to Level 5: Bridging ⓘ

Select as template

Aviation English

Master real aviation communication.

29 modules, grouped in 9 chapters

WIDA level: Level 3: Developing to Level 5: Bridging ⓘ

Select as template

✔

← Back to Class periods

Set up your course →

Kurs gotowy

Kod zaproszenia + tipy, link do Tips & Tricks.



- Course name and language
- Class periods and sections
- Course structure
- Finish



"English 101 - Noakowski" course is ready!

You can now invite students to this course. When they sign up, they can enroll using the following access code: `english101-314690`

[Create another course](#)

[View my course](#) →

Tips and Tricks From Educators Using Speakology AI

- **Getting Started:** We recommend instructing your students to start with simpler lessons like "Introduce Yourself" to get comfortable with the platform. The "Talk About Anything" lesson is often difficult for beginners. Speak loudly, slowly, and clearly.
- **Environment:** Speakology AI performs best in quiet settings. Encourage students to use it at home rather than in the classroom, where background noise and distractions can interfere with focus and the AI's accuracy.
- **Accountability:** Remind students that you can view their conversation transcriptions. This helps reduce the initial "messing around" phase and encourages them to engage more seriously.
- **How to Speak:** Pressing the spacebar while talking can be easier than holding the button.
- **Frequency:** We recommend assigning the platform as homework at least once every two weeks for consistent practice. Expect mixed results the first 2-3 assignments as students get familiar with the platform.
- **Use the Translator:** Students can tap on words to quickly translate them while practicing.



Widok kursanta

Dashboard ucznia, random instructor, progres w rozdziałach.

Speakology AI

[Home](#) [Courses](#) [Assignments](#) [Your profile](#) [Teaching](#)

0 Day Streak

0 modules completed

All time: 0 sec

Your Instructor

Random Instructor

Meet someone new every session. Exposure to variety improves comprehension!

Switch

Course: English 101 - Noakowski

Search

Chapter 1 Welcome!

0/1

Chapter 2 Daily Life Basics

0/4

Chapter 3 Family and Friends

0/8

Chapter 4 Food & Drink

0/4

Chapter 5 Home and Everyday Objects

0/5

Chapter 6 Free Time & Hobbies

0/4

Chapter 7 Around Town

0/3

Chapter 8 Weather & Seasons

0/4

Chapter 9 Past Experiences & Stories

0/4

Chapter 10 Future Plans & Predictions

0/4

Chapter 11 Technology & Communication

0/4

Chapter 12 Review & Real-Life English

0/4

Lista lekcji


Lekcje z CTA Learn More/Start Call w rozdziale.

0 Day Streak

0 modules completed

All time: 0 sec

Your Instructor



Random Instructor

Meet someone new every session. Exposure to variety improves comprehension!

Switch

Speakology AI

[Home](#) [Courses](#) [Assignments](#) [Your profile](#) [Teaching](#)

Search

Chapter 1 Welcome!

0/1

LESSON

How to Use Speakology AI

Learn More

LESSON

Nice to meet you!

Start Call

Chapter 2 Daily Life Basics

0/4

Chapter 3 Family and Friends

0/8

Chapter 4 Food & Drink

0/4

Chapter 5 Home and Everyday Objects

0/5

Chapter 6 Free Time & Hobbies

0/4

Chapter 7 Around Town

0/3

Chapter 8 Weather & Seasons

0/4

Chapter 9 Past Experiences & Stories

0/4

Chapter 10 Future Plans & Predictions

0/4

Chapter 11 Technology & Communication

0/4

Chapter 12 Review & Real-Life English

0/4

Teaching – Gradebook

Dziennik ocen z filtrami All activities/My assignments.

English 101 - Noakowski

+ Add content

GRADING

Gradebook

Transcripts

Insights BETA

CURRICULUM

Organize

Assignments

Quizzes

MANAGE COURSE

Roster

Invite Students

Settings

Home

Courses

Assignments

NN

Your profile

Teaching

Gradebook

All Activities

My Assignments


There are no grades to show because there are no students enrolled in this course.

Invite students with an access code

Teaching – Transcripts

Drzewo rozdziałów do podglądu rozmów i transcription audit.

⚠ Your trial has expired. [Upgrade now](#) to continue using Speakology AI.



Home

Courses

Assignments

NN

Your profile

Teaching

English 101 - Noakowski

+ Add content

GRADING

Gradebook

Transcripts

Insights BETA

CURRICULUM

Organize

Assignments

Quizzes

MANAGE COURSE

Roster

Invite Students

Settings

Transcripts

Chapter 1 Welcome!

Chapter 2 Daily Life Basics

Chapter 3 Family and Friends

Chapter 4 Food & Drink

Chapter 5 Home and Everyday Objects

Chapter 6 Free Time & Hobbies

Chapter 7 Around Town

Chapter 8 Weather & Seasons


Chapter 9 Past Experiences & Stories

Chapter 10 Future Plans & Predictions

Chapter 11 Technology & Communication

Chapter 12 Review & Real-Life English

Other



Teaching – Insights

Wykresy aktywności uczniów, słownictwa i poziomów WIDA.

English 101 - Noakowski

▼

+ Add content

GRADING

Gradebook

Transcripts

Insights

BETA

CURRICULUM

Organize

Assignments

Quizzes

MANAGE COURSE

Roster

Invite Students

Settings

Home

Courses

Assignments

NN

Your profile

Teaching

Weekly

Monthly

New in Speakology AI

Track student engagement and practice patterns at a glance.

Practice Activity

Weekly conversations over the last 6 months.

4

3

2

1

0

Sep 01

Oct 06

Nov 10

Dec 15

Jan 19

Feb 23

Student Engagement

How often students practiced in the last 30 days.

Daily — 15+ active days

Weekly — 4-14 active days

Sporadic — 1-3 active days

Inactive — 0 active days

No student data available

WIDA Proficiency Distribution

Weekly breakdown of proficiency levels over the last 6 months.

No WIDA assessment data available

Avg Words per Conversation

Average student words per conversation over the last 6 months.

4

3

2

1

0

Sep 01

Oct 06

Nov 10

Dec 15

Jan 19

Feb 23

Avg Words per Utterance

Average words per student utterance over the last 6 months.

4

3

2

1

0

Sep 01

Oct 06

Nov 10

Dec 15

Jan 19

Feb 23

Organize curriculum

Edycja modułów, kolejności i globalnych toggle (Talk about Anything).

⚠ Your trial has expired. [Upgrade now](#) to continue using Speakology AI.

English 101 - Noakowski

+ Add content

GRADING

Gradebook

Transcripts

Insights BETA

CURRICULUM

Organize

Assignments

Quizzes

MANAGE COURSE

Roster

Invite Students

Settings

Organize

[< Previous](#)

Chapter 1: Welcome! [⌵](#) [⚙](#)

[Next >](#)

How to Use
Speakology AI

[Assign](#)

[Learn More](#)

Nice to
meet you!

[Assign](#)

[Start Call](#)

[+](#)

Add new
activity

Show chapter numbers

Controls whether chapter numbers (e.g., "Chapter 1:") are displayed to students when viewing the course.

☒

[💬](#)

Enable "Talk about Anything" module


This is a global module that allows students to start a video conversation about any topic, and is enabled for all courses by default. Disabling it will prevent students from starting new conversations, but will not affect past conversations. If you re-enable it, you will still be able to see the conversations and grades from the past.

☐

Teaching – Assignments

Panel z CTA „Create a new assignment” – bez żadnych draftów.

Your trial has expired. [Upgrade now](#) to continue using Speakology AI.

 Speakology AI

Home

Courses

Assignments

NN

Your profile

Teaching

English 101 - Noakowski

+ Add content

GRADING

Gradebook

Transcripts

Insights

BETA

CURRICULUM

Organize

Assignments

Quizzes

MANAGE COURSE

Roster

Invite Students

Settings


Assignments

+ Create a new assignment

Teaching – Quizzes

Analagiczny widok dla quizów z przyciskiem dodawania.

Your trial has expired. [Upgrade now](#) to continue using Speakology AI.

 Speakology AI

Home

Courses

Assignments

NN

Your profile

Teaching

English 101 - Noakowski

+ Add content

GRADING

Gradebook

Transcripts

Insights

BETA

CURRICULUM

Organize

Assignments

Quizzes

MANAGE COURSE

Roster

Invite Students

Settings


Quizzes

+ Create a new quiz

Teaching – Roster

Sekcja z zakładkami Roster/Class Periods, zaproszenia uczniów.

⚠ Your trial has expired. [Upgrade now](#) to continue using Speakology AI.





English 101 - Noakowski


▼

+ Add content


GRADING


 Gradebook


 Transcripts

 Insights BETA


CURRICULUM


 Organize


 Assignments

 Quizzes

MANAGE COURSE


 Roster

 Invite Students


 Settings

Roster

Class Periods



No students have been enrolled in this course.

 Invite students with an access code

Home

Courses

Assignments

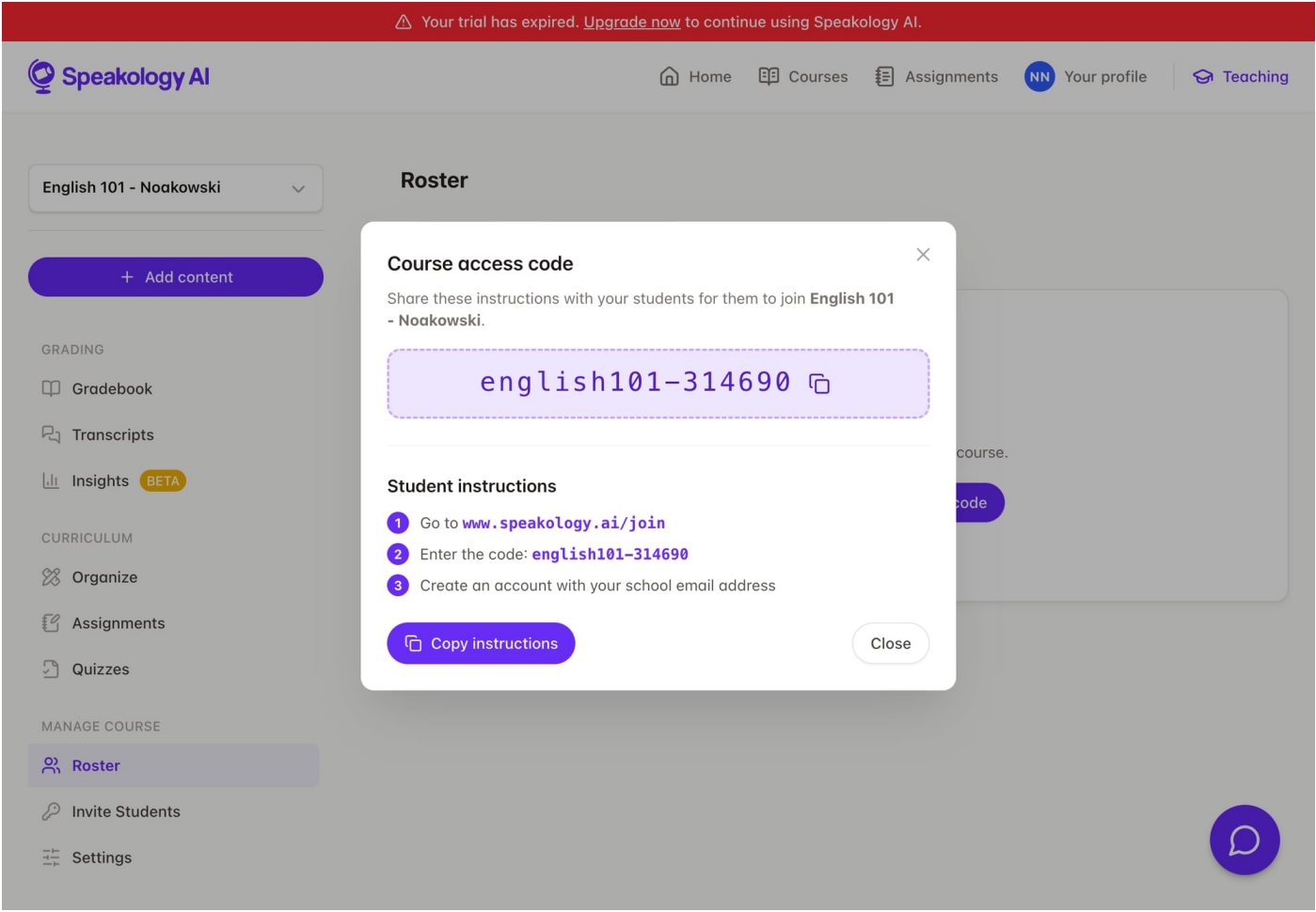
NN

Your profile

Teaching

Invite code modal

Instrukcje dla uczniów + kod english101-314690 + kopiowanie.



Teaching – Settings

Pełny ekran opcji: tłumaczenia, grading threshold, captions, feedback, speech recognition.

English 101 - Nowakowski

+ Add content

Gradingbook

Transcripts

Insights

CURRICULUM

Organize

Assignments

Quizzes

MANAGE COURSE

Reorder

Invite Students

Settings

Settings

General

Allow module translation

Grading

Utterances required for grading

WIDA levels

WIDA Grading Thresholds

Video calls

Default Call Settings

Avatar voice rate

Speech Recognition

Allow module translation

If enabled, students will be able to translate text modules from English to their native language.

☒

Grading

Show AI score to students

If enabled, an AI score will appear on the summary pages for your students. Disabling this will not prevent the scores from appearing in your gradingbook.

☒

Display AI scores on summary pages

Utterances required for grading

When more student utterances are required for students to receive a grade? This is a global setting for all modules in this course. You can override this per module by creating an assignment with specific requirements. Changing this setting will not affect past grades.

Number of utterances (0-100)

5

WIDA levels

Set the starting and target WIDA levels for this course.

Starting WIDA proficiency level of students in the course

Target WIDA proficiency level of students when they complete the course

WIDA Grading Thresholds

Adjust WIDA level thresholds for new grades. Past grades remain unchanged.

Reset to Defaults

Thresholds For Below

Below

Approaching

Exceeds

Grade Ranges

Far Below Expectations 68 - 79

Below Expectations 80 - 84

Approaching Expectations 85 - 99

Exceeds Expectations 100 - 100

Video calls

Captions

Captions are automatically shown during the call when a student speaks. This helps students follow along with the conversation and understand what is being said, especially in noisy environments or when they have difficulty hearing.

☒ Allow students to toggle captions on and off

Students can toggle captions on and off, and reply any message by clicking the reply button.

☐ Hide captions, but show the reply button

Students can reply any message by clicking the reply button, but captions are hidden.

☐ Hide captions

Students can verbally ask the AI instructor to repeat or clarify. Reply button is not shown.

Default Call Settings

Set defaults for all call activities. These can be overridden on individual activities.

Who leads the conversation?

☒ AI

After each utterance, the AI instructor will ask a question to keep the conversation flowing.

☐ Mixed

AI generates prompts, but leaves space for the learner to ask their own questions.

☐ Student

The learner drives the conversation. The AI answers naturally and only questions when needed.

How should AI correct the student?

How should the AI deliver feedback?

☒ Explicitly

The AI states the correction outright, using cues like "It's more natural to say..." Ideal when you want very clear, direct feedback.

☐ Recast (embed the correction inside your reply)

The AI also corrects from naturally this in response without flagging it as a correction. Learners hear the right version in context.

☐ Ask for clarification

The AI first asks a short clarifying question to be sure it understood, then provides the correction if needed. Promotes effective before/after prompts.

☐ Let the AI instructor decide

The AI chooses the most suitable feedback style moment-to-moment. Great for a more organic feel.

Make the student repeat the phrase correctly before advancing ☐

Allow clarification in student's native language ☐

Avatar voice rate

Customize how fast the AI instructor speaks to your students. If you don't select a value, avatar will default to whatever the student's setting is. However, you can override this setting for this course to explicitly set the voice rate.

Speech Recognition

Choose how speech recognition works for you and your students in this course. This setting affects how the system processes and transcribes spoken audio.

☒ Let Student Decide

Students can toggle voice cancellation on/off during conversations. OFF (default) is best for noisy environments and adding multilingual utterances. ON (toggle) is best for noisy environments with consistent target language recognition.

☐ Require Sensitive Mode

Best for quiet environments. Adapts when students switch languages or struggle with pronunciation, and more easily catches regional dialects and subtle errors.

☐ Require Noise Cancellation

Best for noisy environments. Prioritizes voice recognition in the target language and reduces background noise, with less granular error detection than Sensitive mode.