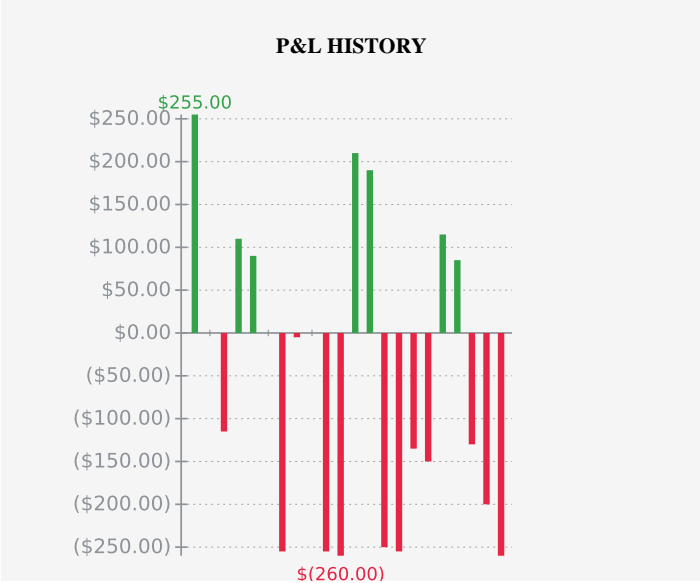


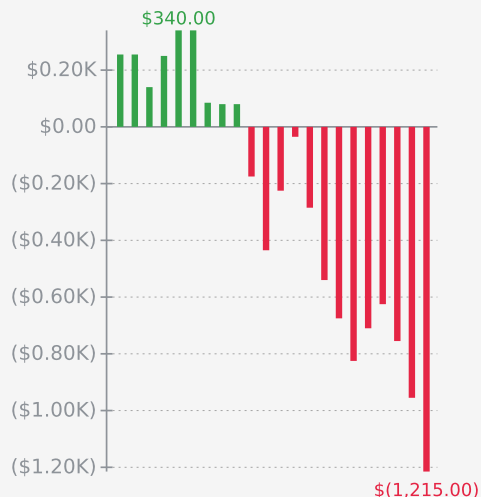
ALL TRADES	
Gross P/L	\$(1,215.00)
# of Trades	22
# of Contracts	44
Avg. Trade Time	1min 28sec
Longest Trade Time	6min 15sec
% Profitable Trades	31.82%
Expectancy	\$(55.23)
Trade Fees & Comm.	\$(68.20)
Total P/L	\$(1,283.20)

PROFIT TRADES	
Total Profit	\$1,055.00
# of Winning Trades	7
# of Winning Contracts	7
Largest Winning Trade	\$255.00
Avg. Winning Trade	\$150.71
Std. Dev. Winning Trade	\$61.96
Avg. Winning Trade Time	2min 29sec
Longest Winning Trade Time	6min 15sec
Max Run-up	\$398.45
Max Run-up, from	11/30/2025 21:15:55
Max Run-up, to	11/30/2025 21:15:55

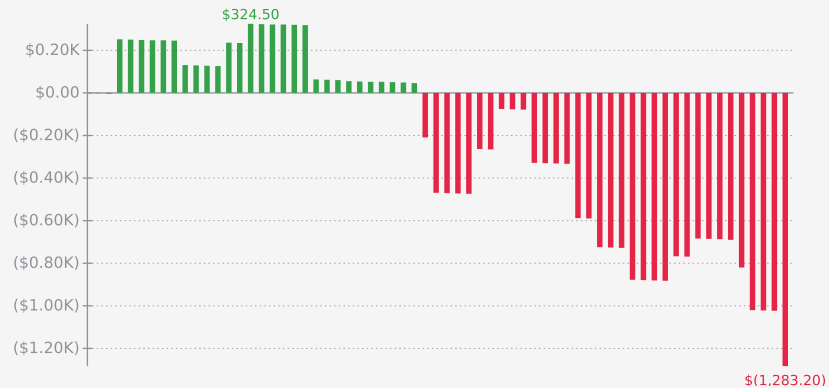
LOSING TRADES	
Total Loss	\$(2,270.00)
# of Losing Trades	12
# of Losing Contracts	12
Largest Losing Trade	\$(260.00)
Avg. Losing Trade	\$(189.17)
Std. Dev. Losing Trade	\$78.66
Avg. Losing Trade Time	1min
Longest Losing Trade Time	2min 53sec
Max Drawdown	\$(1,607.70)
Max Drawdown, from	11/30/2025 20:36:24
Max Drawdown, to	11/30/2025 21:37:55



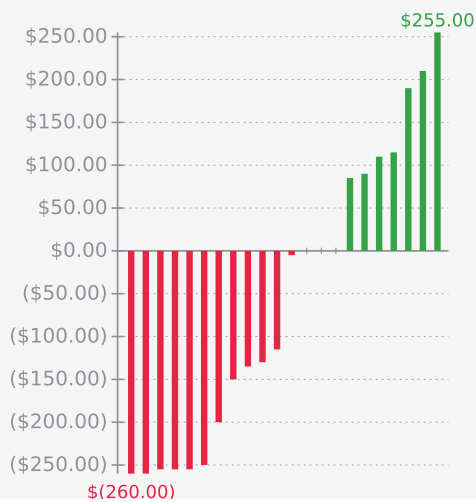
**P&L HISTORY (CUMULATIVE WITHOUT FEES)**



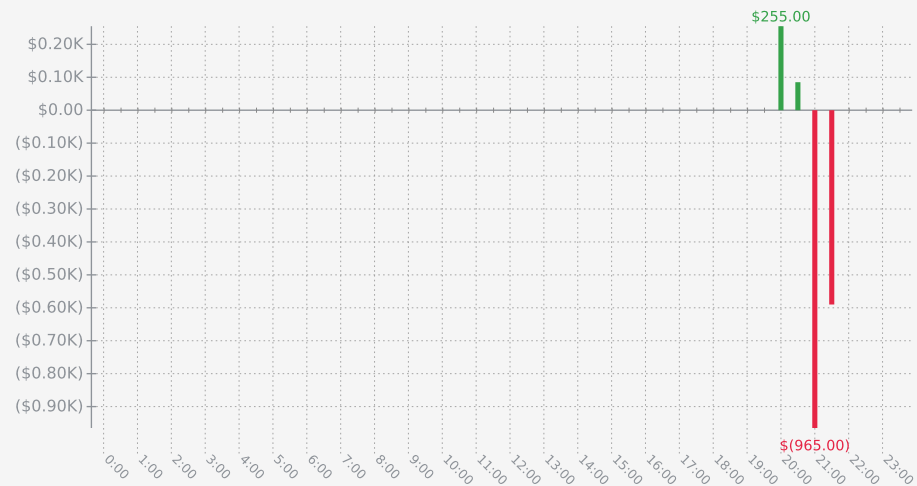
**P&L HISTORY (CUMULATIVE WITH FEES)**



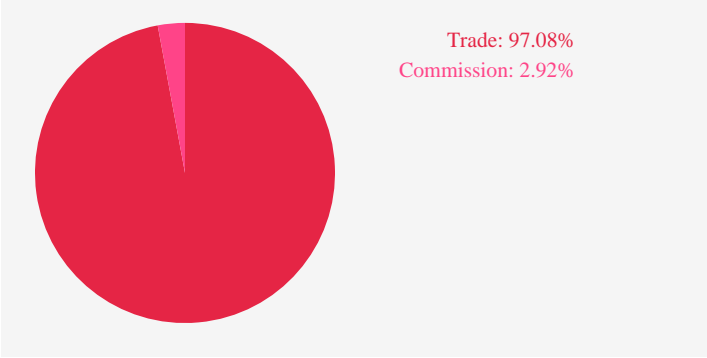
**P&L DISTRIBUTION**



**P&L PER TIME OF DAY**



GROSS LOSS BREAKDOWN (LOSS TRADES, TRADE FEES & COMM.)



TRADES							
Symbol	Qty	Buy Price	Buy Time	Duration	Sell Time	Sell Price	P&L
NQZ5	1	25501.00	11/30/2025 20:15:41	6min 15sec	11/30/2025 20:21:56	25513.75	\$255.00
NQZ5	1	25473.75	11/30/2025 20:32:29	1min 32sec	11/30/2025 20:34:02	25473.75	\$0.00
NQZ5	1	25479.50	11/30/2025 20:33:49	13sec	11/30/2025 20:34:02	25473.75	\$(115.00)
NQZ5	1	25467.75	11/30/2025 20:34:20	2min 3sec	11/30/2025 20:36:24	25473.25	\$110.00
NQZ5	1	25468.75	11/30/2025 20:35:36	47sec	11/30/2025 20:36:24	25473.25	\$90.00
NQZ5	1	25445.75	11/30/2025 21:04:39	15sec	11/30/2025 21:04:54	25445.75	\$0.00
NQZ5	1	25448.50	11/30/2025 21:05:02	22sec	11/30/2025 21:05:25	25435.75	\$(255.00)
NQZ5	1	25416.50	11/30/2025 21:08:20	31sec	11/30/2025 21:08:52	25416.25	\$(5.00)
NQZ5	1	25417.75	11/30/2025 21:08:57	55sec	11/30/2025 21:09:53	25417.75	\$0.00
NQZ5	1	25414.75	11/30/2025 21:10:41	37sec	11/30/2025 21:11:18	25402.00	\$(255.00)
NQZ5	1	25415.00	11/30/2025 21:10:41	37sec	11/30/2025 21:11:18	25402.00	\$(260.00)
NQZ5	1	25409.50	11/30/2025 21:11:57	3min 57sec	11/30/2025 21:15:55	25420.00	\$210.00
NQZ5	1	25410.50	11/30/2025 21:14:21	1min 33sec	11/30/2025 21:15:55	25420.00	\$190.00
NQZ5	1	25394.75	11/30/2025 21:22:02	25sec	11/30/2025 21:22:27	25382.25	\$(250.00)
NQZ5	1	25390.50	11/30/2025 21:24:06	1min 7sec	11/30/2025 21:25:14	25377.75	\$(255.00)
NQZ5	1	25384.50	11/30/2025 21:24:40	33sec	11/30/2025 21:25:14	25377.75	\$(135.00)
NQZ5	1	25377.00	11/30/2025 21:26:28	44sec	11/30/2025 21:27:12	25369.50	\$(150.00)
NQZ5	1	25377.25	11/30/2025 21:27:26	1min 24sec	11/30/2025 21:28:51	25383.00	\$115.00
NQZ5	1	25378.75	11/30/2025 21:27:28	1min 23sec	11/30/2025 21:28:51	25383.00	\$85.00

Symbol	Qty	Buy Price	Buy Time	Duration	Sell Time	Sell Price	P&L	
NQZ5	1	25387.75	11/30/2025 21:30:42	2min 7sec	11/30/2025 21:32:49	25381.25	\$(130.00)	
NQZ5	1	25391.25	11/30/2025 21:29:56	2min 53sec	11/30/2025 21:32:49	25381.25	\$(200.00)	
NQZ5	1	25386.25	11/30/2025 21:35:57	1min 57sec	11/30/2025 21:37:55	25373.25	\$(260.00)	