



Sales Dashboard

Delivery Country ▾

Coupon Code ▾

SKU ▾

Buyer ▾

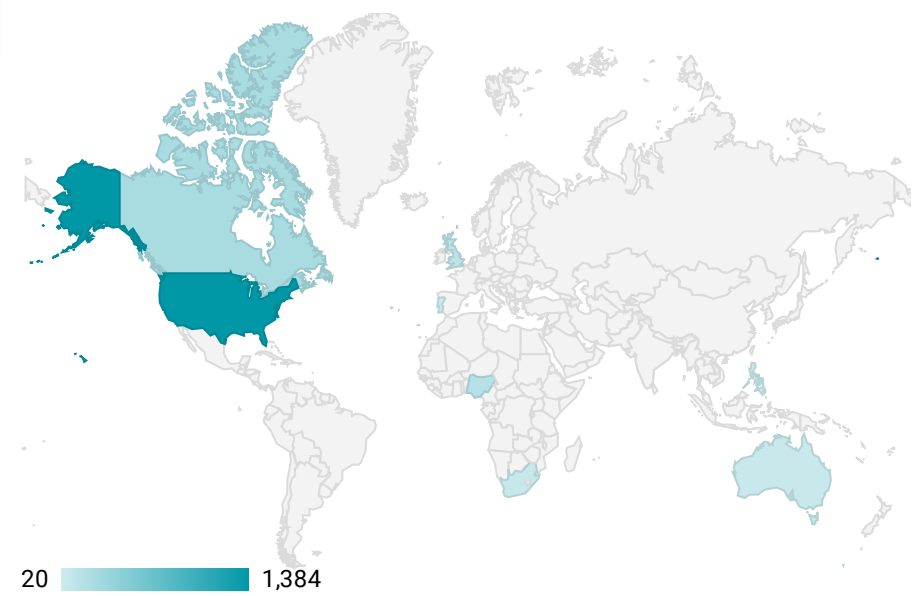
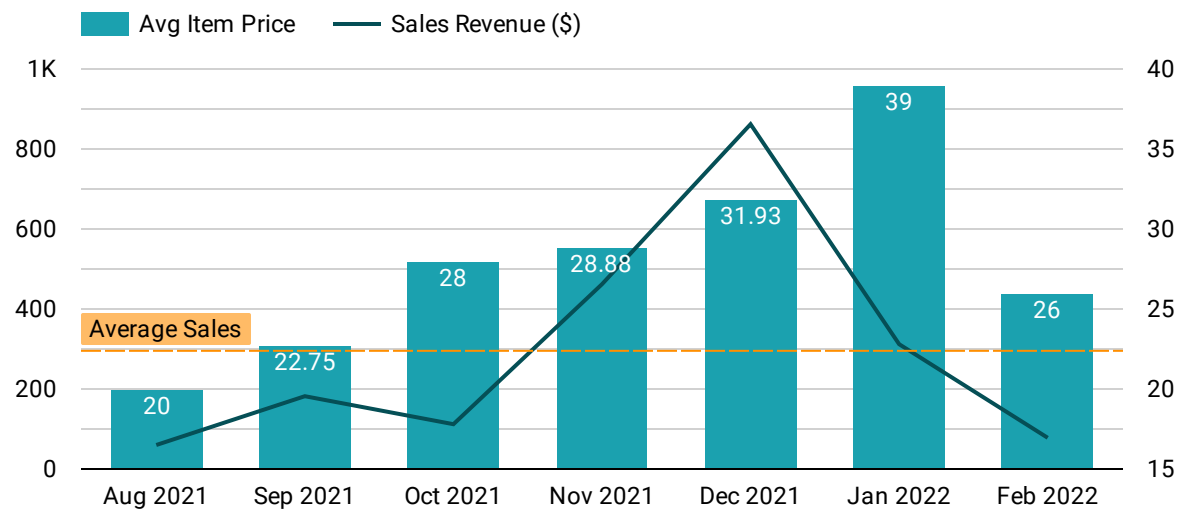
Select date range ▾

Sales Revenue (\$)2,068

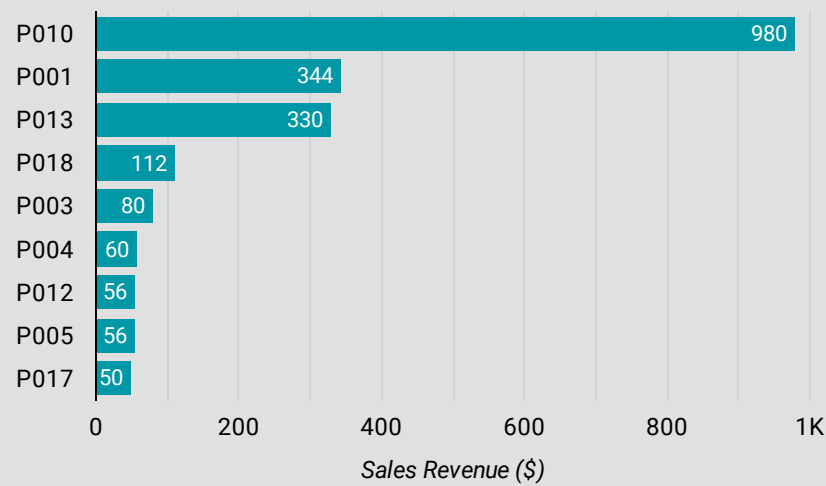
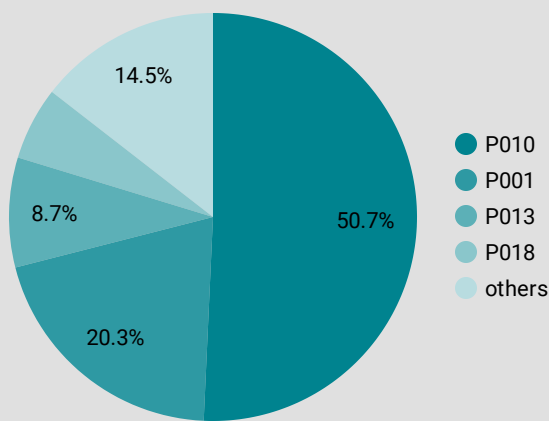
Avg Item Price (\$)29.97

Buyer29

Total Items Sold69



PRODUCT INSIGHTS



CAMPAIGN INSIGHTS

	Coupon Code	Sales revenue (\$) ...	Discount Amount	Total Buyers
1.	null	1,674	0.0	28
2.	CYBER2021	224	56.0	8
3.	SALE111121	70	17.5	2
4.	FLASH20	60	12.0	2
5.	SALE01	20	4.0	1
6.	OPENINGSALE08082021	20	4.0	1

1 - 6 / 6

Promo code(cleaned) / Revenue

	Delivery Co...	null	CYBER2021	SALE111121	FLASH20	OPENINGS...
	United States	1,158	56	70	60	20
	United Kingd...	56	56	-	-	-
	South Africa	-	56	-	-	-
	Portugal	28	-	-	-	-
	Philippines	20	-	-	-	-
	Nigeria	166	-	-	-	-
	Canada	196	56	-	-	-
	Australia	50	-	-	-	-