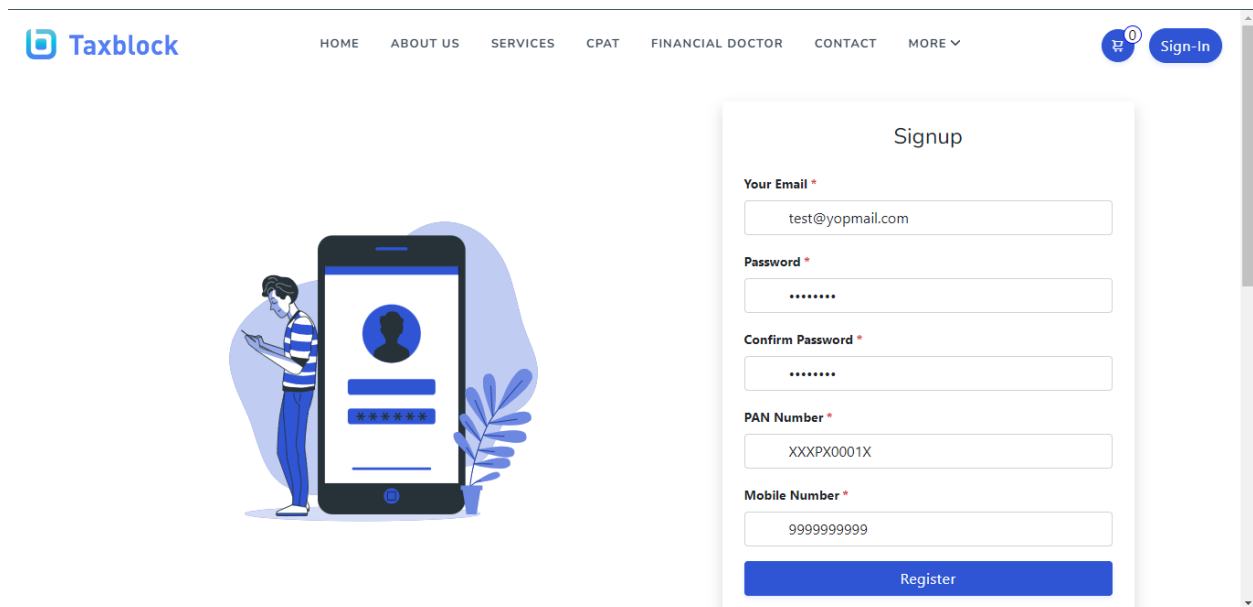


Welcome to Taxblock!

Steps to Register:-

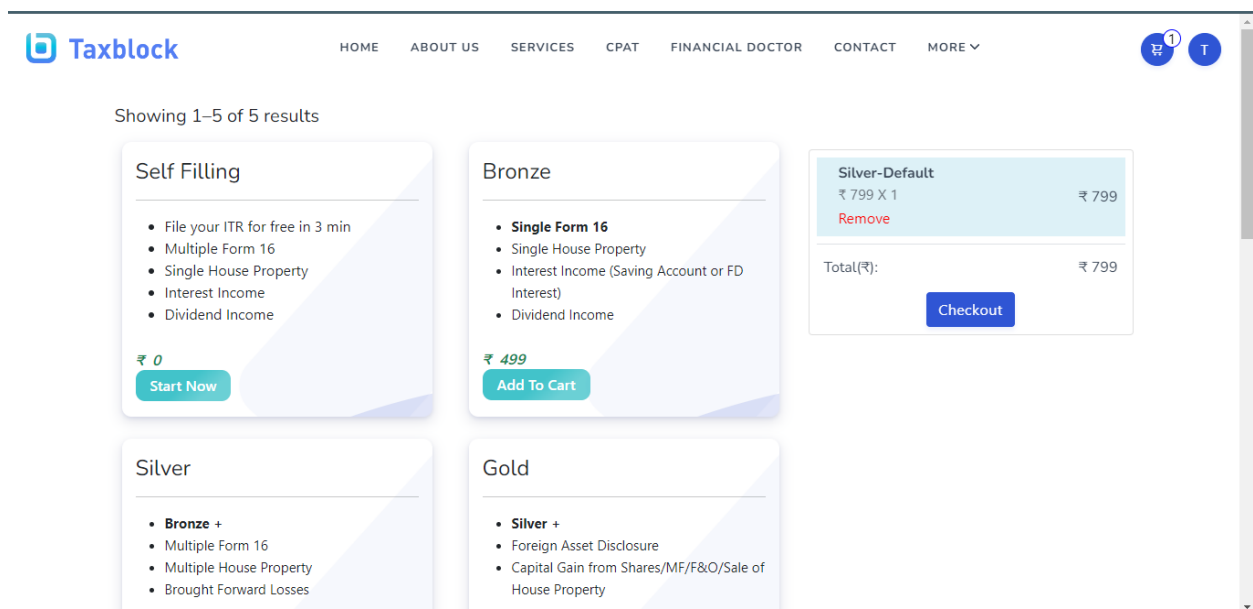
Step 1:- Go to <https://taxblock.in/#/home>

Step 2:- Click on **Sign Up/Sign In**



The screenshot shows the Taxblock website's registration page. The header includes the Taxblock logo and navigation links: HOME, ABOUT US, SERVICES, CPAT, FINANCIAL DOCTOR, CONTACT, and MORE. A 'Sign-In' button is in the top right. The main content area features an illustration of a person using a smartphone on the left and a 'Signup' form on the right. The form fields are: Your Email (test@yopmail.com), Password (masked with dots), Confirm Password (masked with dots), PAN Number (XXXXP0001X), and Mobile Number (9999999999). A blue 'Register' button is at the bottom of the form.

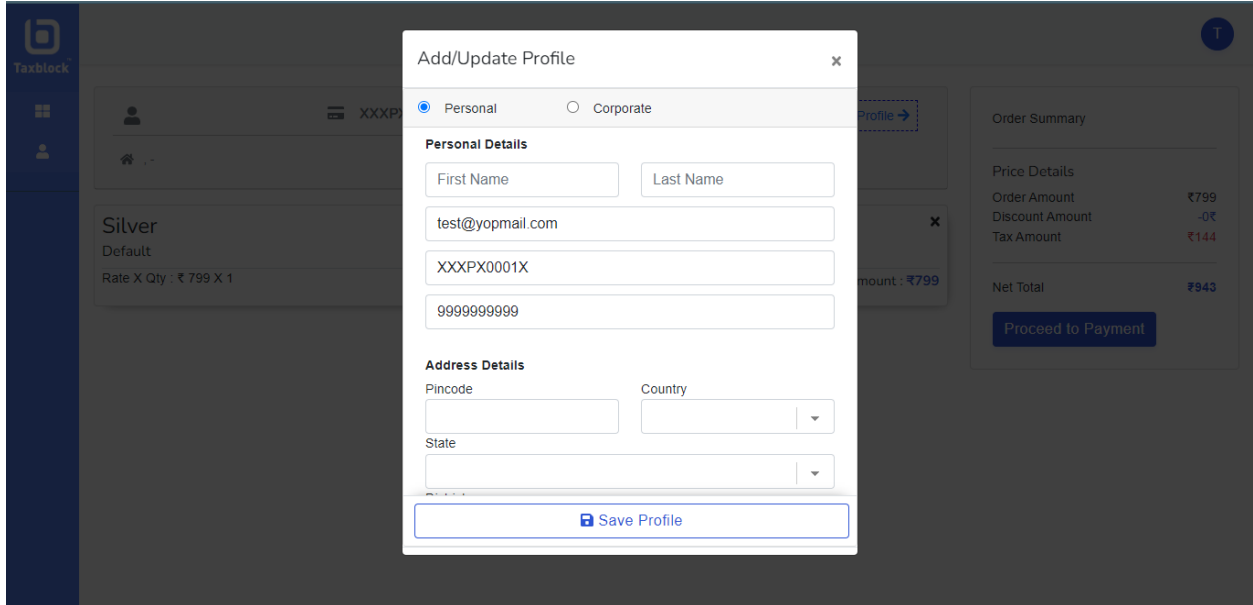
Step 3:- Register and select the service that you want to opt for



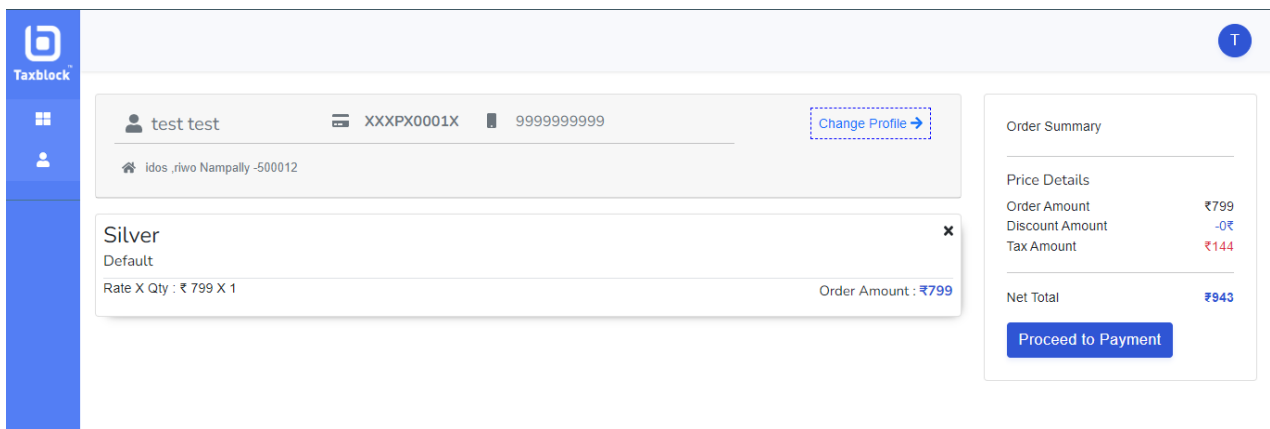
The screenshot shows the Taxblock website's service selection page. The header is identical to the previous page. Below the header, it says 'Showing 1-5 of 5 results'. There are five service cards: 'Self Filing' (₹ 0, Start Now), 'Bronze' (₹ 499, Add To Cart), 'Silver-Default' (₹ 799 X 1, Remove), 'Silver' (Bronze +, Multiple Form 16, Multiple House Property, Brought Forward Losses), and 'Gold' (Silver +, Foreign Asset Disclosure, Capital Gain from Shares/MF/F&O/Sale of House Property). A 'Checkout' button is visible next to the 'Silver-Default' card.

Step 4:-Click on Checkout

Step 5:-Fill the Profile and Click on Save Profile



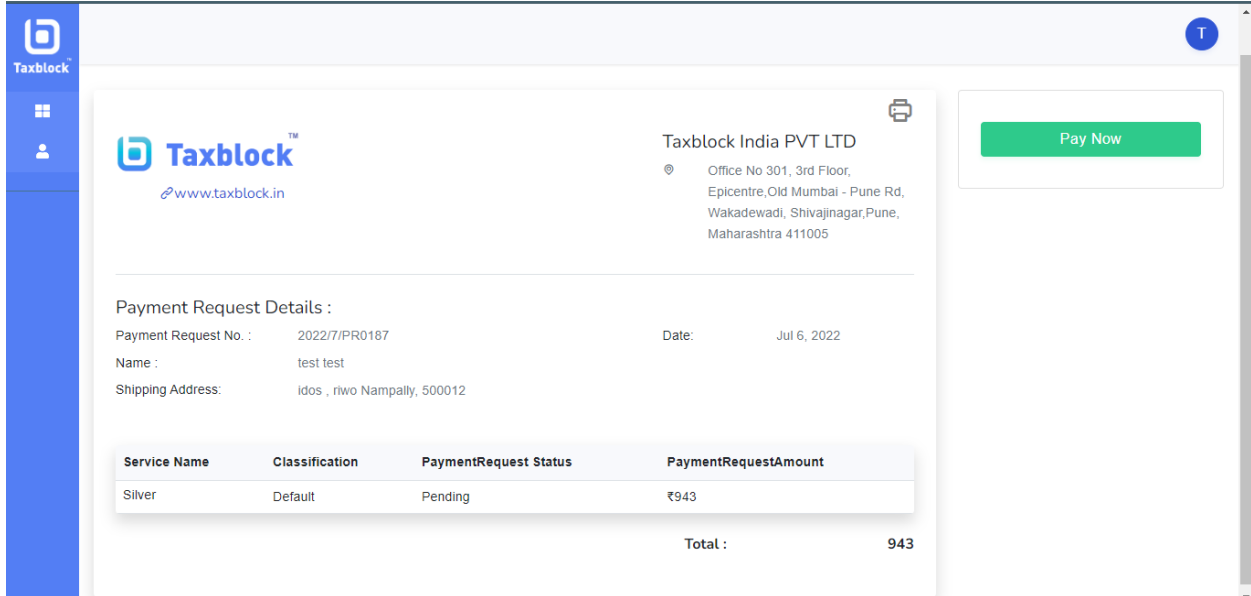
Step 6: -Click on Proceed to Payment



Price Details	
Order Amount	₹799
Discount Amount	-0₹
Tax Amount	₹144
Net Total ₹943	

[Proceed to Payment](#)

Step 7:-Click on **Pay Now**



Taxblock India PVT LTD
Office No 301, 3rd Floor,
Epicentre, Old Mumbai - Pune Rd,
Wakadewadi, Shivajinagar, Pune,
Maharashtra 411005

Payment Request Details :

Payment Request No. : 2022/7/PR0187 Date: Jul 6, 2022

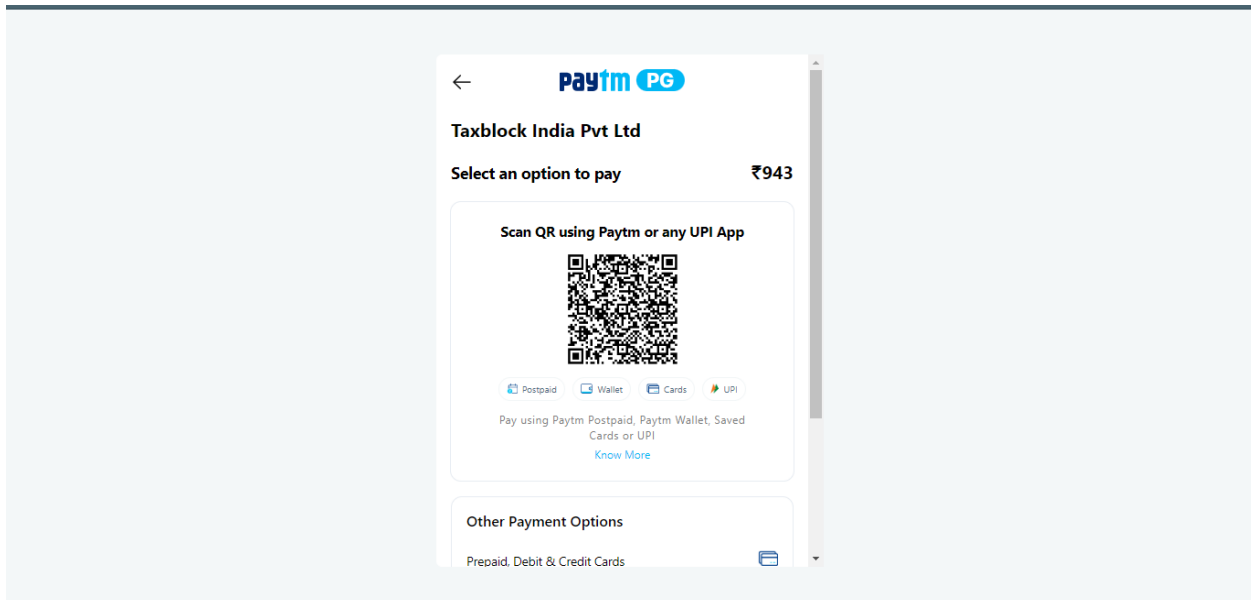
Name : test test

Shipping Address: Idos , riwo Nampally, 500012

Service Name	Classification	PaymentRequest Status	PaymentRequestAmount
Silver	Default	Pending	₹943
Total :			943

Pay Now

Step 8:- Then do the payment process




paytm PG

Taxblock India Pvt Ltd

Select an option to pay ₹943

Scan QR using Paytm or any UPI App



Postpaid Wallet Cards UPI

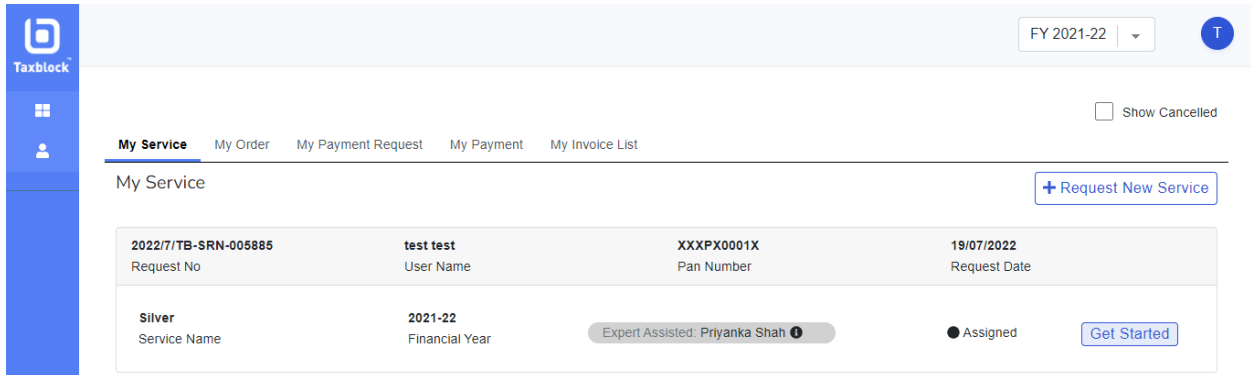
Pay using Paytm Postpaid, Paytm Wallet, Saved Cards or UPI
[Know More](#)

Other Payment Options

Prepaid, Debit & Credit Cards

The screenshot shows the 'My Service' page in the Taxblock application. A modal titled 'Select Profile' is open in the center. The modal has a close button (X) in the top right corner. Inside the modal, there is a text input field containing 'FY 2021-22'. Below this, there is a section titled 'test test' with a radio button next to the text 'test.test' and 'Nampally-500012'. At the bottom of the modal is a button labeled '+ Add New Profile'. The background page shows the 'My Service' header with tabs for 'My Service', 'My Order', and 'My Payment'. Below the header, there is a section for '2022/7/TB-SRN-000030' with 'Request No' and 'SILVER Service Name'. To the right, there is a 'Request Date' of '05/07/2022' and a status 'Assigned' with a 'Select Profile' button. A '+ Request New Service' button is also visible in the top right of the page.

Step 11:- Then **Get Started** button will appear click on it



FY 2021-22 T

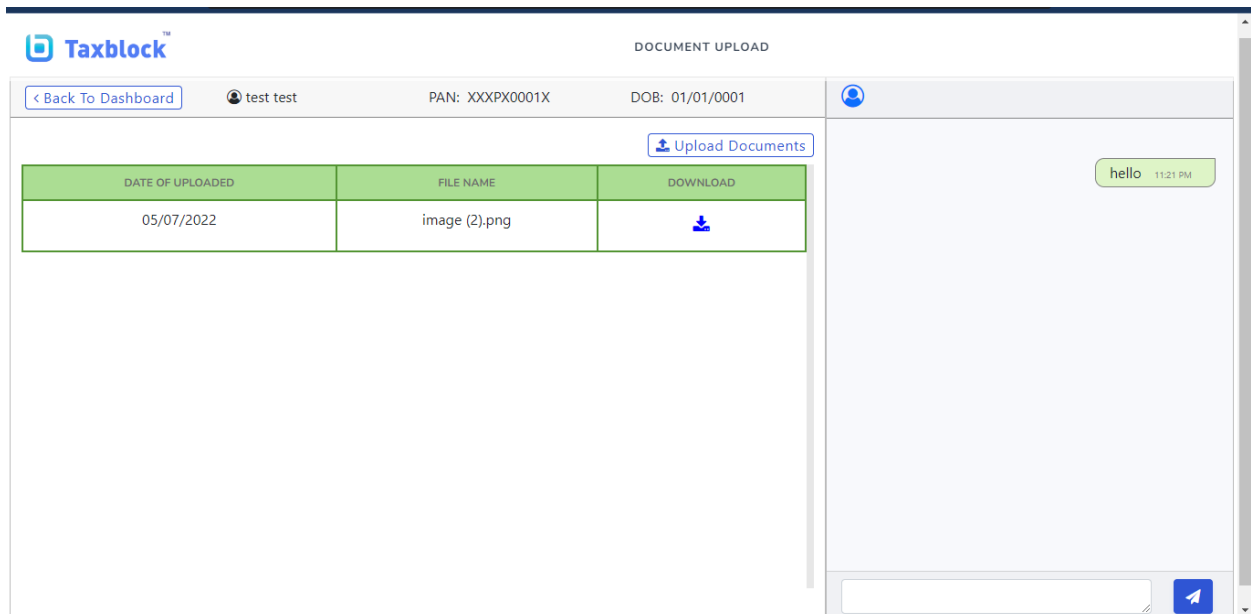
☐ Show Cancelled

My Service My Order My Payment Request My Payment My Invoice List

My Service [+ Request New Service](#)

2022/7/TB-SRN-005885 Request No	test test User Name	XXXPX0001X Pan Number	19/07/2022 Request Date
Silver Service Name	2021-22 Financial Year	Expert Assisted: Priyanka Shah ⓘ	● Assigned Get Started


Step 12:-Then the User will be able upload there Document and chat with the Advisors and also on same page the User will able to see the document which will be provided by our experts.



Taxblock DOCUMENT UPLOAD

[← Back To Dashboard](#) test test PAN: XXXPX0001X DOB: 01/01/0001

[Upload Documents](#)

DATE OF UPLOADED	FILE NAME	DOWNLOAD
05/07/2022	image (2).png	

hello 11:21 PM

Step 13:-Then click on **Back to Dashboard**

Step 16:- Go to Bank Details and click on Add for adding bank Details




Profile

Address

Bank Details

+

Add Bank Details



Profile

Address

Bank Details

User Name

XXX

Account No

XXXXXXXX0239

IFSCCode

SBIN0XXXXXX

Bank Branch Name

XXXXX

BankName

SBI


Profile List

test test

Close

Save

NOTE:-If the Order is in **Pending Condition** then go to **My Payment Request** Dashboard - >click on **View Details**->Click on **Pay Now**



My Service

My Order

My Payment Request

My Payment

My Invoice List

2022/7/PR0018 Payment Request No	test test User Name	589 Payment Request Amount	06/07/2022 Payment Request Date
0 Paid Amount	589 Balance Amount	● Pending	View Details



Taxblock India PVT LTD

Office No 301, 3rd Floor, Epicentre, Old Mumbai - Pune Rd, Wakadewadi,
Shivajinagar, Pune, Maharashtra 411005www.taxblock.in

Payment Request Details :

Payment Request No 2022/7/PR0018	Name test test	Shipping Address oeisj , lewue Pune City, 411009	Date Jul 6, 2022
-------------------------------------	-------------------	---	---------------------

Service Name	Classification	PaymentRequest Status	PaymentRequestAmount
BRONZE	Default	Pending	₹589

Total : 589

[Pay Now](#)