

Ecommerce Sales and Trends Overview

1.38M

Total Sales

1000

Total Orders

1.37M

Total Profit

3008

Total Quantity Sold

1.38K

AOV

99.10

Profit Margin (%)

gender

☐ Female

☐ Male

Age Group

☐ 18-24

☐ 25-39

☐ 40-59

☐ 60+

region

☐ East

☐ North

☐ South

☐ West

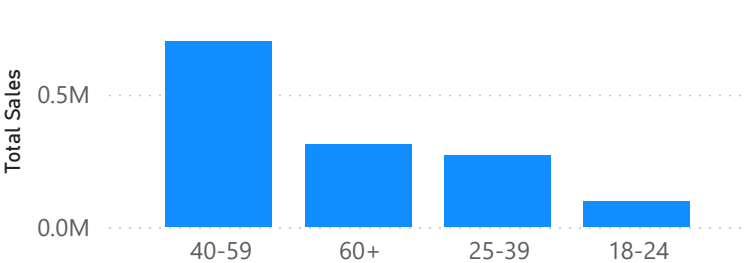
category

☐ Accessories

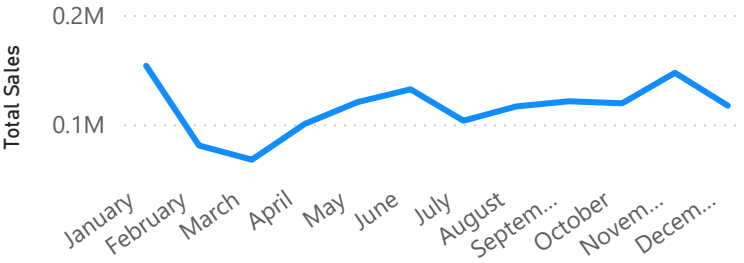
☐ Electronics

☐ Wearables

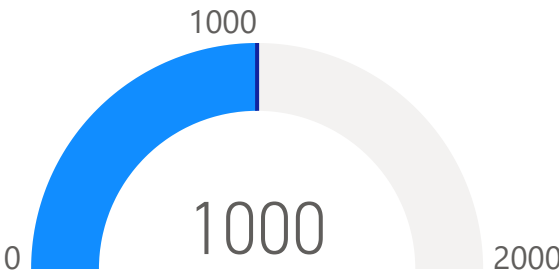
Total Sales by Age Group



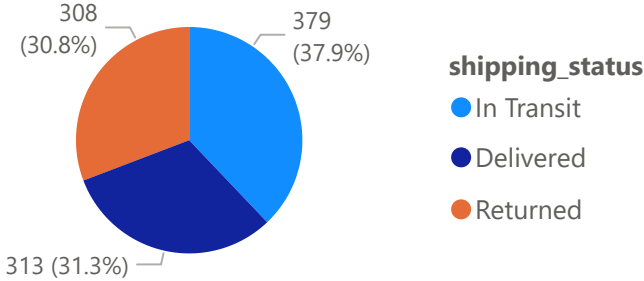
Total Sales by Month



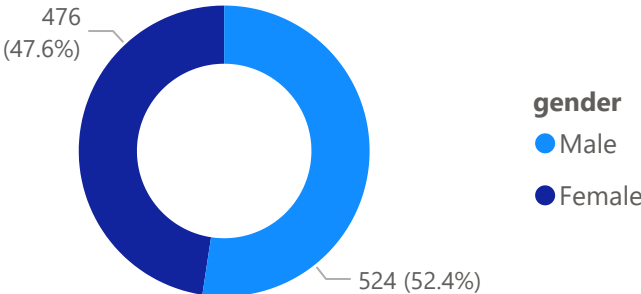
Total Orders and Count of shipping_status



Total Orders by shipping_status



Count of Age Group by gender



Total Sales by category

