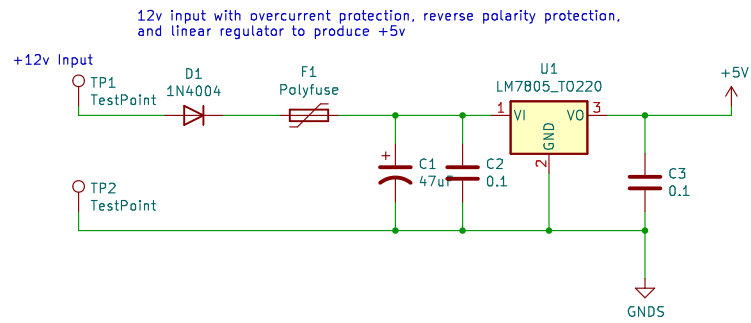
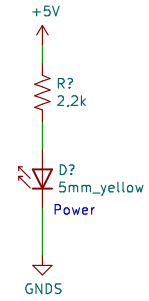


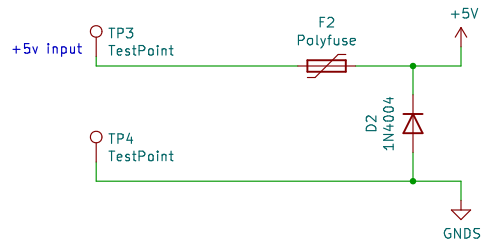
Power Input. Chose either 12v input and regulator
or 5v input and protection



Power ON Indicator



5v input with overcurrent protection and reverse polarity protection



One or more identical channels, each with connector and basic LED circuit

