

LOK SABHA ANALYSIS - 2019

TOTAL WINNER

TOTAL WINNERS
539

TOTAL CRIMINAL CASES

TOTAL CRIMINAL CASES
2,018

TOTAL VOTERS

TOTAL VOTERS
594,240,703

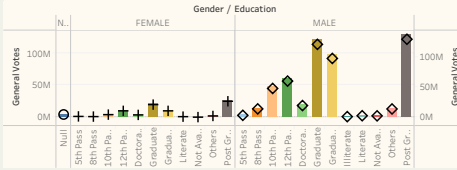
Measure Names
Total Electors
Winner

Party
AITC
BJD
BJP
BSP
DMK
INC
JD(U)
SHS
TRS
YSRCP

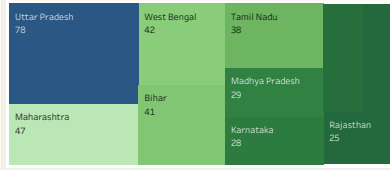
Category
Null
GENERAL
SC
ST

Party
☒ AAM
☒ AAP
☒ ABGP
☒ ABSKP
☒ ADAL
☒ AGP
☒ AHFBK
☒ AHPN
☒ AIADMK
☒ AIFB
☒ AINRM
☒ AINRC
☒ AIPF
☒ AITC
☒ AIUDF
☒ AJP
☒ AJSUP
☒ AKBMP
☒ ANC
☒ APol
☒ ASDC
☒ BARESP
☒ BBMP
☒ BDJS
☒ BJP
Limit
Top 10 by SUM([zero])

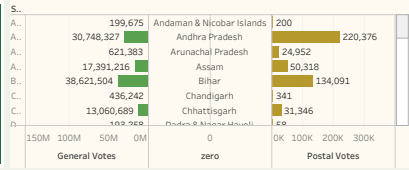
GENDER & EDUCATIONAL WISE GENERAL VOTES



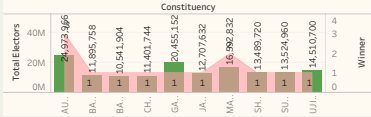
STATE WISE WINNER



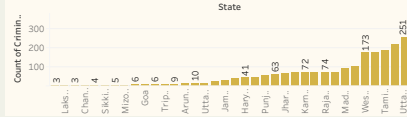
STATE WISE GENERAL VOTES AND POSTAL VOTES



CONSTITUENCY WISE WINNERS AND ELECTORS



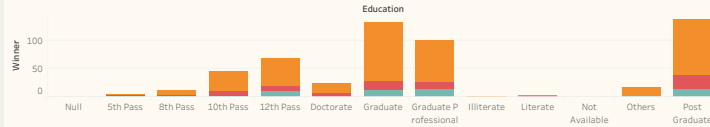
STATE WISE CRIMINAL CASES



PARTY WISE WINNER



WINNERS BY EDUCATION AND CATEGORY



PARTY WISE POSTAL VOTES

