

Credit Card Customer Report

Revenue

57M

Total Interest

7.98M

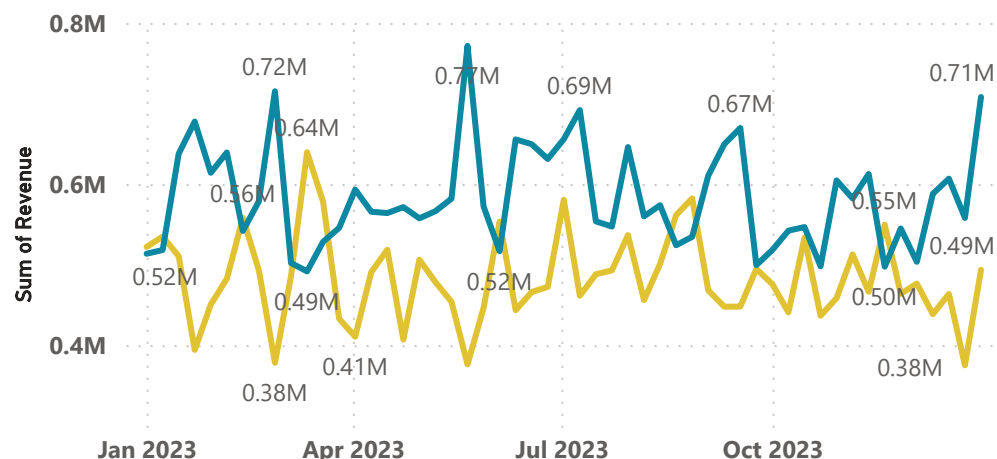
Income

588M

CSS

3.19

Revenue vs Gender



Q4

Q2

Q3

Q1

Week_start_date

All

M

31M

F

26M

Gold

Silver

Blue

Platinum

Low

Med

High

Age Group

40-50

11.0M

13.7M

50-60

8.8M

9.8M

30-40

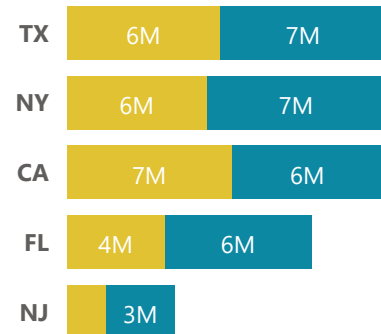
5.7M

60+

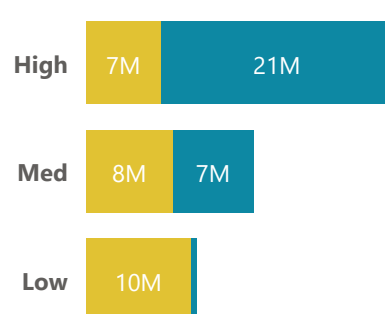
20-30

customer_job	Revenue	Sum of income	Sum of total_trans_amt
Blue-collar	7040606	73516911	5602930
Businessman	17697472	190350431	14538883
Govt	8335534	90834727	6701573
Retirees	4617448	49619308	3689646
Selfemployed	8542826	77659931	6640301
White-collar	10283124	105618475	8359688
Total	56517011	587599783	45533021

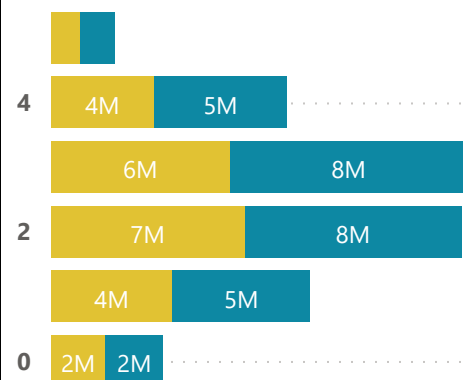
Top 5 States



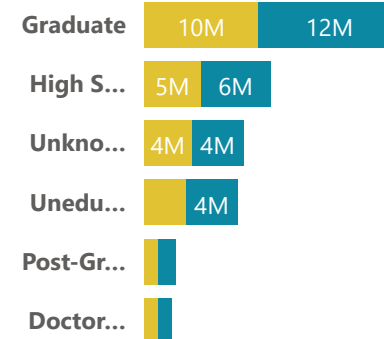
Income Group



Dependent Count



Marital Status



Education Level

