

Monthly

- ☐ April
- ☐ August
- ☐ December
- ☐ February
- ☐ January
- ☐ July

Country

- ☐ Australia
- ☐ Canada
- ☐ France
- ☐ Germany
- ☐ United Ki...

Year

- Fiscal Year ▾
- ☐ 2005
 - ☐ 2006
 - ☐ 2007
 - ☐ 2008
 - ☐ 2009
 - ☐ 2010

MR TEE & PARTNERS LIMITED

18.55T

Revenue

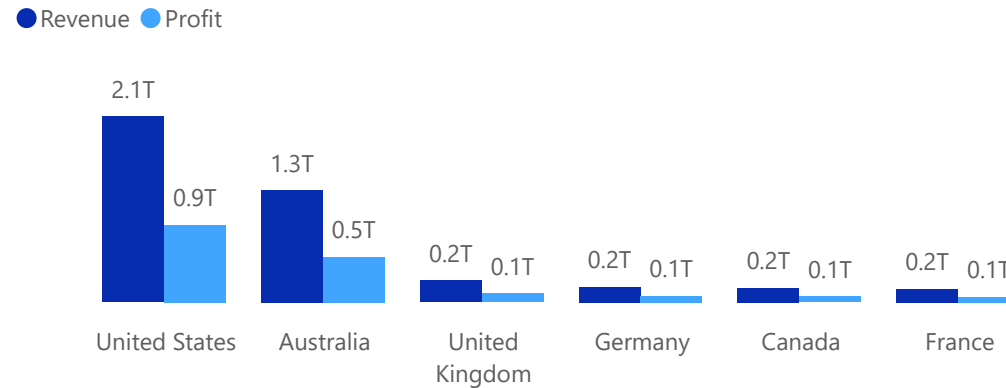
7.63T

Profit

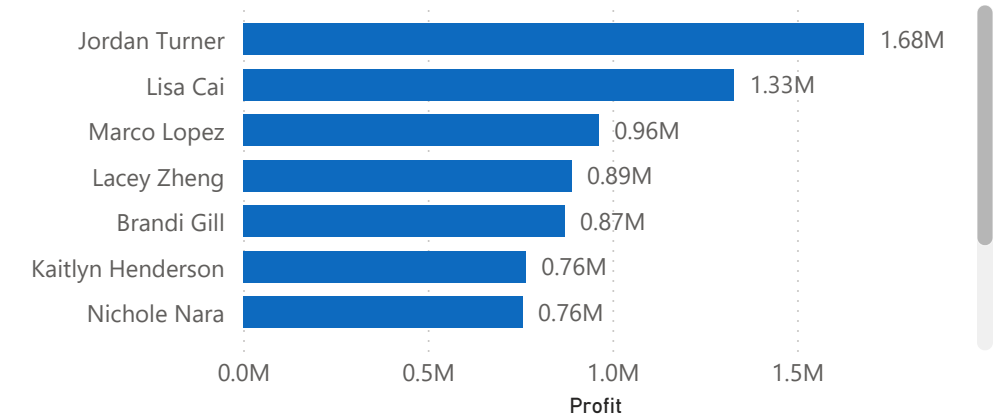
18K

Total Customer

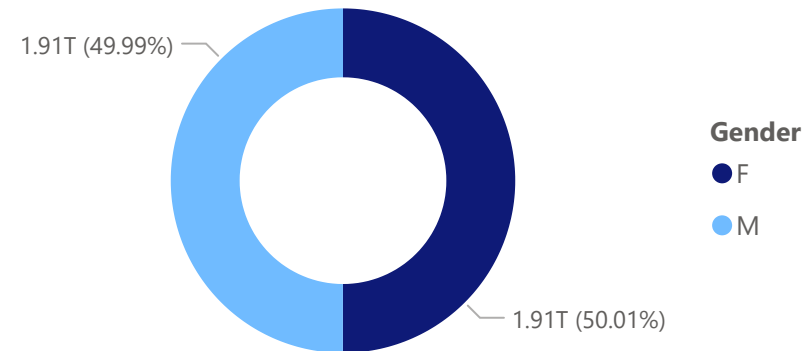
Revenue and Profit by Country



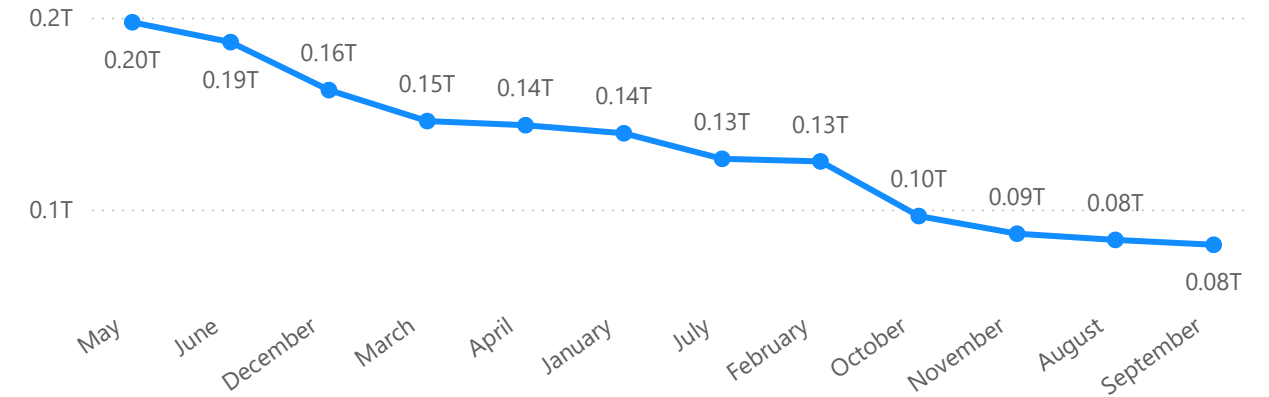
Top 10 Profit by Customers



Profit by Gender



Monthly Profits



Monthly

Month ▾

- ☐ April
- ☐ August
- ☐ December
- ☐ February
- ☐ January
- ☐ Julv

Country

Country ▾

- ☐ Australia
- ☐ Canada
- ☐ France
- ☐ Germany
- ☐ United Ki...

Year

Fiscal Year ▾

- ☐ 2005
- ☐ 2006
- ☐ 2007
- ☐ 2008
- ☐ 2009
- ☐ 2010

MR TEE & PARTNERS LIMITED

18.55T

Revenue

7.63T

Profit

18K

Total Customer

Country	2005	2006	2007	2008	Total
⊟ Australia	2,140,176,504.95	8,163,340,766.40	69,570,814,184.22	72,433,149,489.69	513,793,454,215.98
F	539,513,368.09	2,265,569,032.49	17,379,214,918.83	18,529,947,997.55	131,348,330,514.10
M	530,580,549.95	1,827,759,454.47	17,404,841,537.33	17,683,405,008.79	125,543,388,044.40
⊟ Canada	29,531,710.51	624,033,480.90	7,538,393,847.76	12,987,979,712.79	66,465,923,266.60
F	11,139,733.38	169,159,851.29	1,569,132,056.66	3,337,363,615.88	16,068,290,588.18
M	4,391,281.98	143,268,667.32	2,228,052,619.72	3,147,895,090.84	17,130,945,019.60
⊟ France	39,709,960.41	507,552,659.04	9,987,175,660.29	11,670,848,025.84	62,039,837,056.16
F	8,607,615.16	122,989,951.56	2,247,389,805.36	3,006,259,101.81	15,113,449,791.53
M	11,289,800.75	130,735,312.84	2,755,748,030.48	2,827,495,605.91	15,898,862,760.36
⊟ Germany	80,186,162.56	520,433,494.25	10,299,213,255.98	14,431,154,003.17	70,387,338,949.20
F	14,435,914.45	161,672,239.22	2,810,546,197.42	3,856,175,633.55	18,947,103,200.90
M	26,558,672.41	101,590,722.49	2,348,363,815.40	3,353,772,499.05	16,264,970,987.97
⊟ United Kingdom	124,638,160.92	658,610,852.57	16,648,822,928.35	18,814,229,895.38	101,085,898,579.04
F	28,350,028.87	130,090,078.31	4,293,859,017.19	4,058,493,811.42	23,636,434,092.28
M	34,095,990.24	202,411,170.24	4,031,076,453.27	5,391,085,435.69	26,951,498,188.26
⊟ United States	1,491,848,772.24	7,712,496,997.41	107,073,277,450.71	170,621,327,388.98	871,268,458,359.86
F	337,287,918.64	1,987,352,367.62	28,239,474,489.12	41,235,448,276.51	218,468,580,523.26
M	409,990,322.86	1,869,780,428.42	25,322,924,604.90	44,099,244,006.00	217,147,086,301.74
Total	13,640,701,049.04	75,204,953,363.09	1,041,458,950,496.87	1,366,334,526,845.31	7,634,151,992,948.72