

3M

Sum of Total\_Sales

617K

Sum of Profit

368.78

Sum of Profit\_Margin

Beauty

Clothing

Electronics

Home & Kitchen

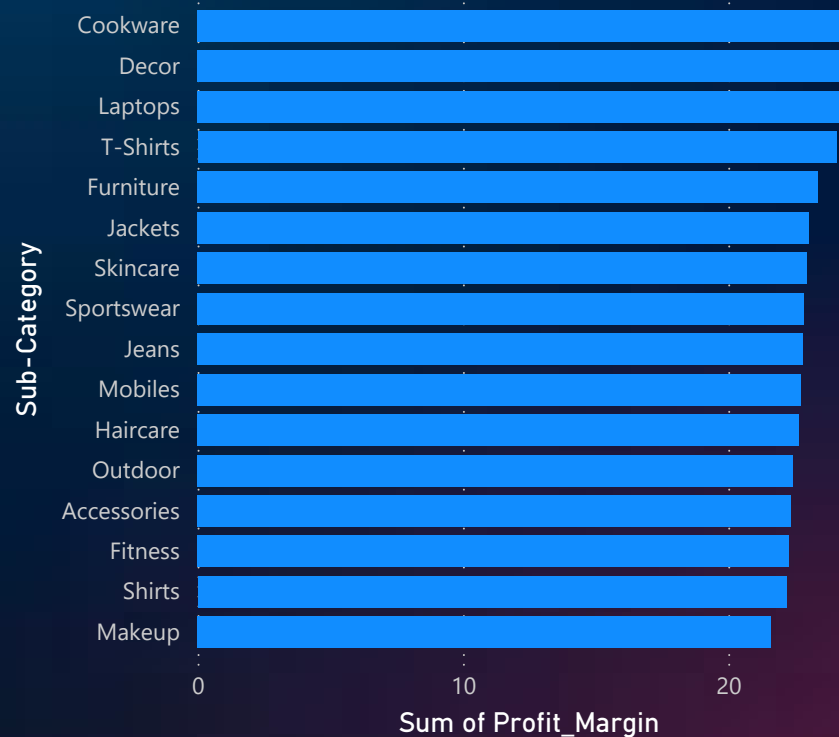
Sports

Executive  
Overview

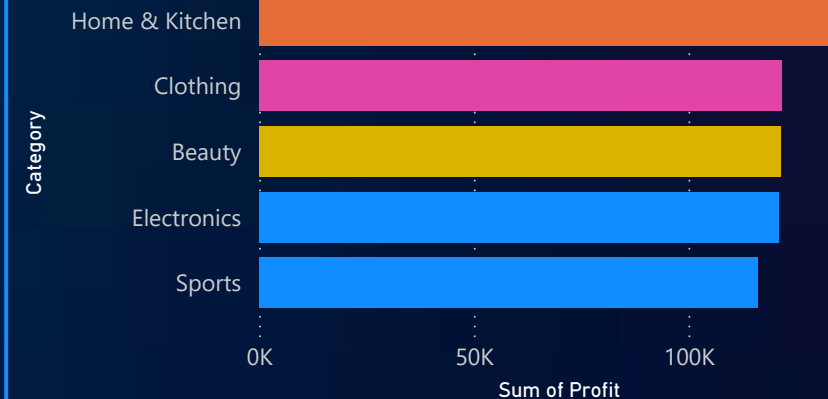
Inventory &  
Profitability...

Seasonal Product  
Behavior

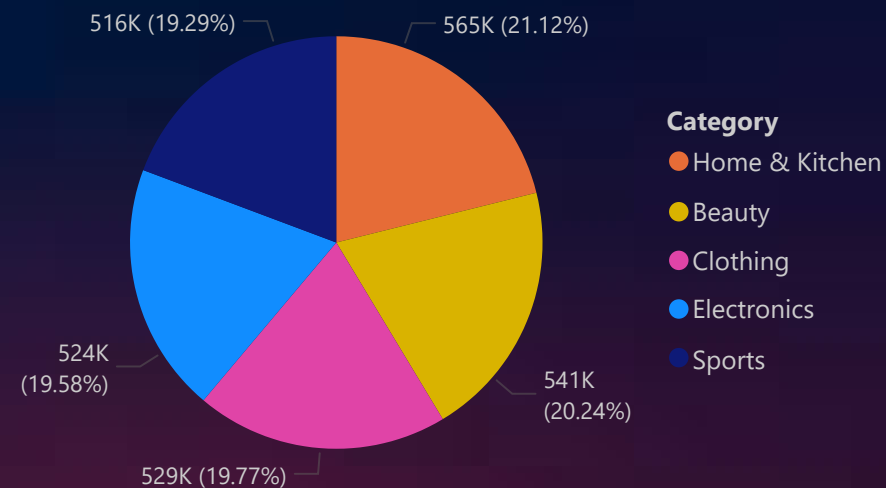
Sum of Profit\_Margin by Sub-Category



Sum of Profit by Category



Sum of Total\_Sales by Category



Sub-Category

All

Region

Delhi

Karnataka

Tamil Nadu

Gujarat

Maharashtra

Uttar Pradesh

617K

Sum of Profit

3M

Sum of Total\_Sales

Executive  
Overview

Seasonal  
Product...

Category

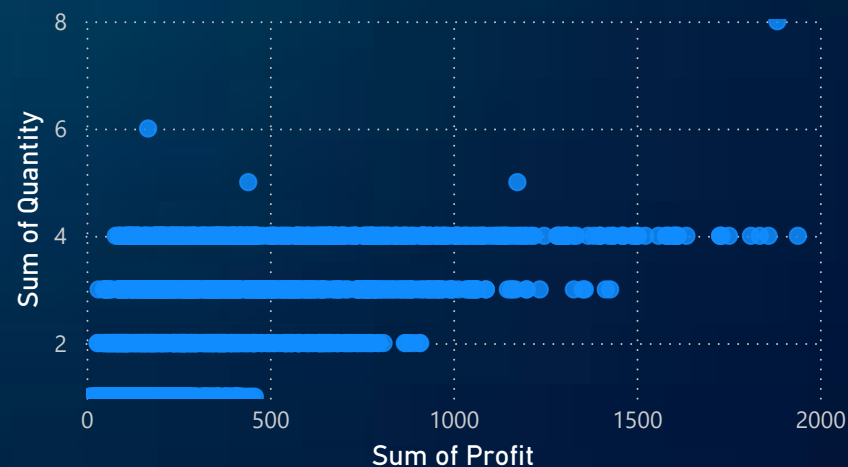
Beauty

Clothing

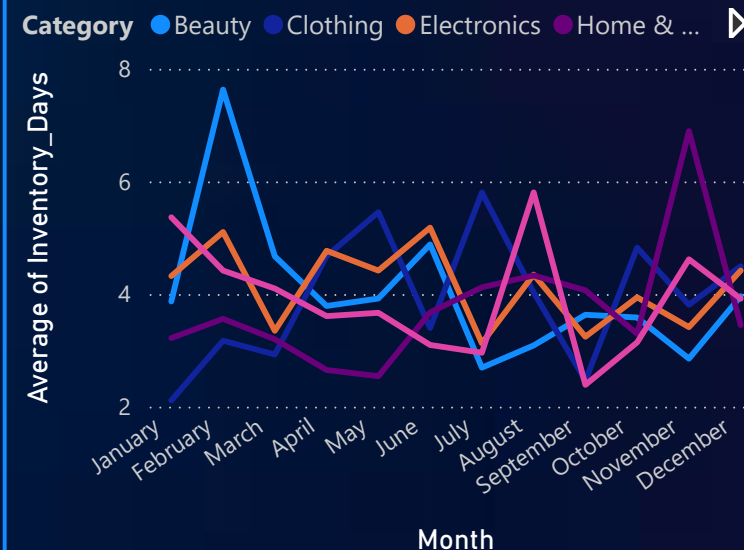
Electronics

Home &  
Kitchen

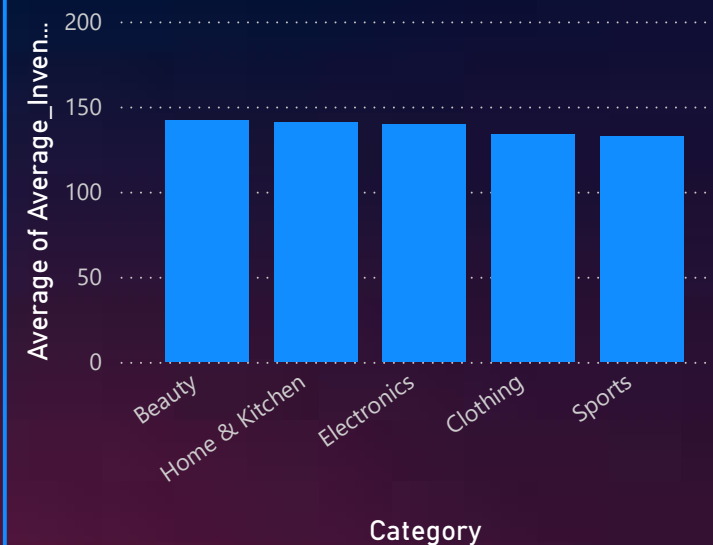
Sum of Profit and Sum of Quantity by  
Inventory\_Days



Average of Inventory\_Days by Month and  
Category



Average of Average\_Inventory by Category



Sum of Inventory_Days	Overstocked	Category	Sub-Category	Slow_Moving	Sum of Prof
200.36	False	Electronics	Accessories	False	3493
241.58	False	Electronics	Accessories	True	246
183.22	False	Home & Kitchen	Cookware	False	4627
116.33	False	Home & Kitchen	Cookware	True	163
232.34	False	Home & Kitchen	Decor	False	4293
278.57	False	Home & Kitchen	Decor	True	238
214.83	False	Sports	Fitness	False	3880
255.92	False	Sports	Fitness	True	170
186.65	False	Home & Kitchen	Furniture	False	4164
5,937.58					61682

Region

All

Category

Beauty

Clothing

Electronics

Home & Kitchen

Season

Fall

Spring

Summer

Winter

Winter

First Season max per Profit

Sports

First Category max per Profit

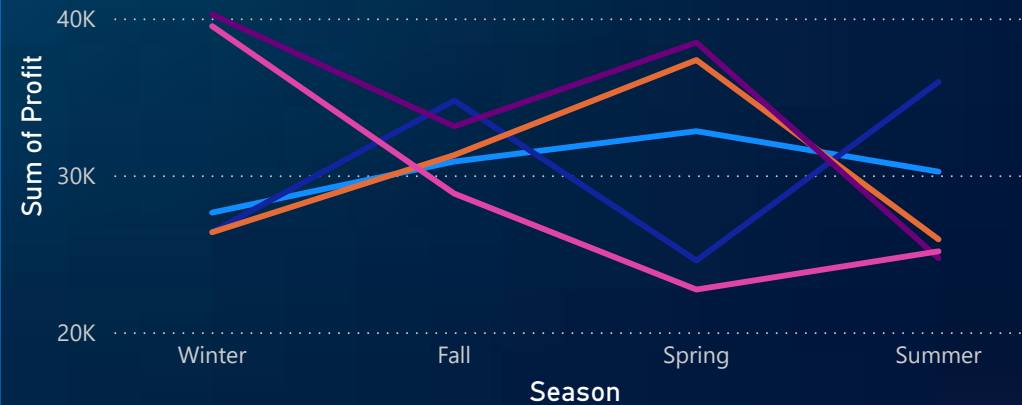
Executive Overview

Inventory & Profitability Analysis

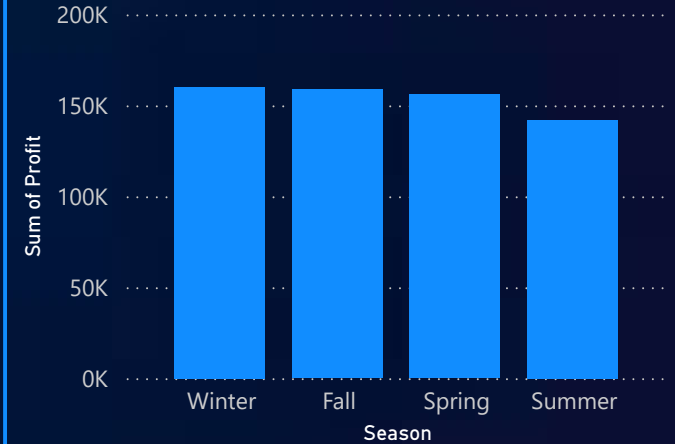
Season	Accessories	Cookware	Decor	Fitness	Furniture	Haircare	Jackets	Jeans	Laptops	Makeup	Mobiles	Outdoor	Shirts
Fall	7915	12143	11457	11129	9517	11859	10023	8755	9362	8979	14010	10245	9999
Spring	9308	11818	13550	7792	13088	10774	5831	6397	12732	8698	15302	6549	6806
Summer	8580	8494	7679	8274	8541	11978	7373	6780	8069	8109	9264	6629	10720
Winter	11590	15450	12639	13310	12154	8351	8004	7086	11071	9591	3705	14048	4512
Total	37393	47905	45325	40505	43300	42962	31231	29018	41234	35377	42281	37471	32037

Sum of Profit by Season and Category

Category ● Beauty ● Clothing ● Electronics ● Home & Kitchen ● Sports



Sum of Profit by Season



Sum of Profit by Sub-Category

