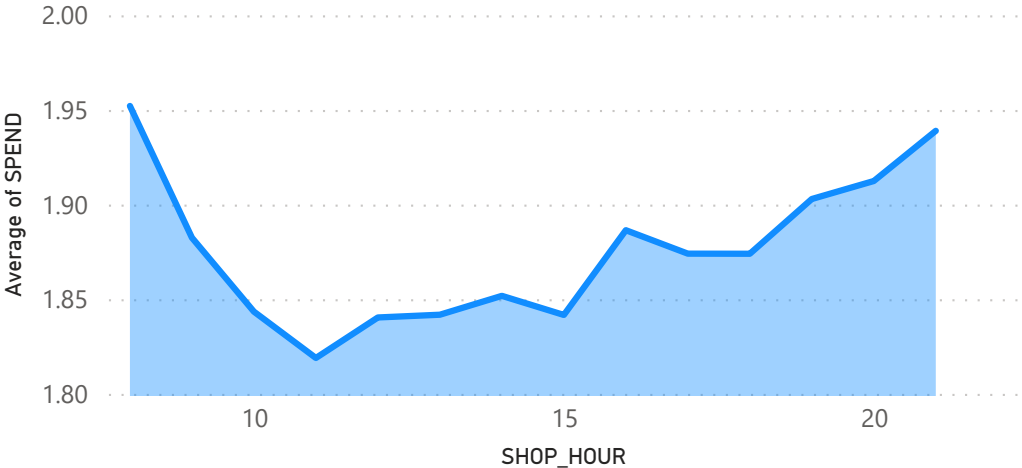


Presentation Supermarket Data

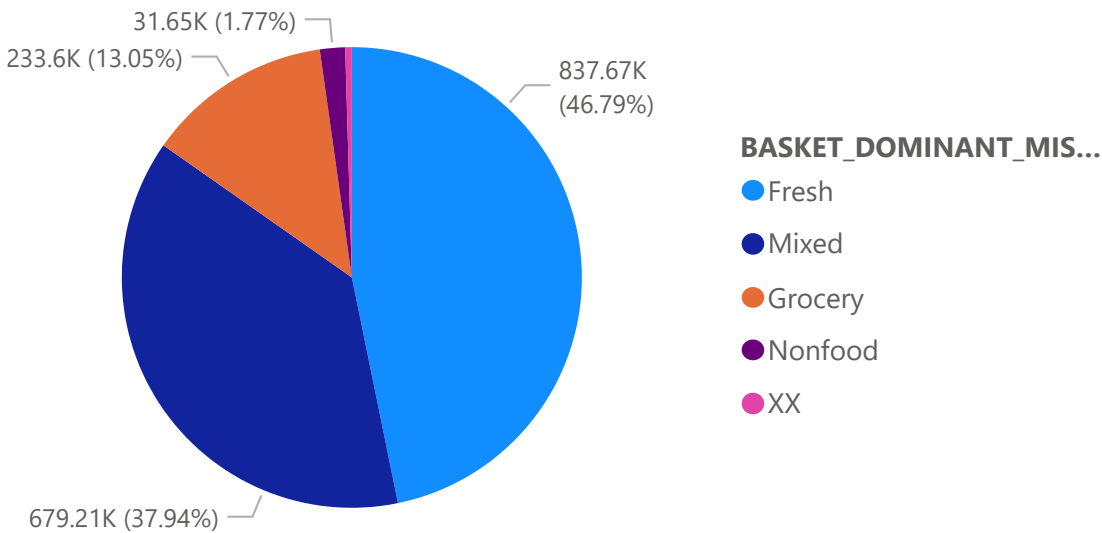
1.79M
SPEND

147.21K
Count of BASKET_ID

Average of SPEND by SHOP_HOUR



SPEND by BASKET_DOMINANT_MISSION



BASKET_ID by BASKET_SIZE

BASKET_SIZE ● L ● M ● S

Total Basket size L : 678,421

Total Basket size M : 221,418

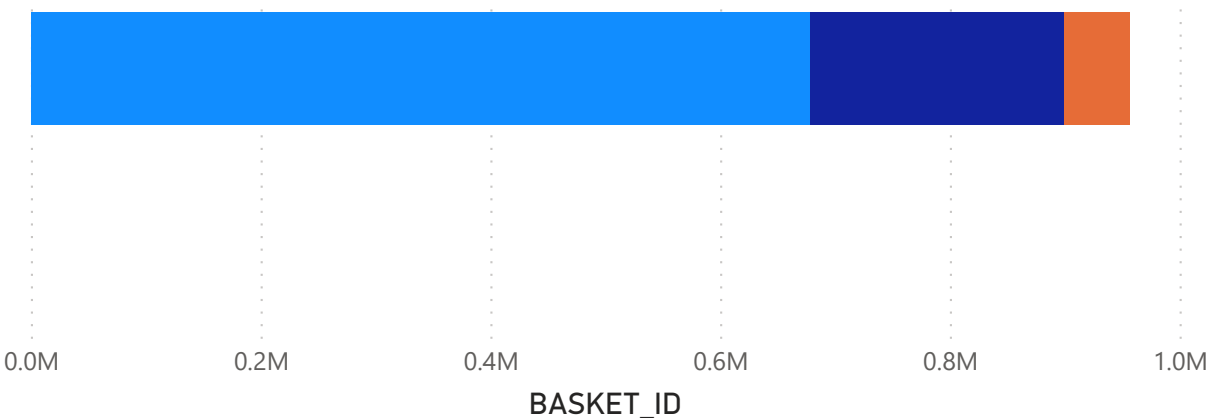
Total Basket size S : 56,735

BASKET_TYPE

- Full Shop
- Small Shop
- Top Up
- XX

BASKET_SIZE

- L
- M
- S



QUANTITY and SPEND by SHOP_HOUR

SHOP_HOUR ● 8 ● 9 ● 10 ● 11 ● 12 ● 13 ● 14 ● 15 ● 16 ● 17 ● 18 ● 19 ● 20 ● 21

