

# CMPE - 272 - Enterprise Software Platforms

## Assignment Report.

### Difference between the Framework and frameworkless application:

Component-based frameworks, like Vue.js, emphasize modularity, reusability, and structured UI development. Components encapsulate specific functionalities and can be reused across different parts of an application, promoting consistent UI behavior and reducing redundant code. These abstractions aid in managing the complexity of larger applications. In contrast, a frameworkless approach using plain HTML offers simplicity and directness, making it more accessible for quick or smaller projects. However, the absence of a structured system can make it challenging to maintain as a project grows

### Strengths and Weaknesses:

#### Vue.js

Strengths	Weaknesses
Reusability: Component-based approach ensures cleaner UI management. State Management: Simplified handling of application state	Learning Curve: Requires understanding Vue's

#### HTML Templates:

Strengths	Weaknesses
Simplicity: Direct and less abstract, offering a lower barrier of entry	Manual DOM Manipulation: Requires manual updates to the UI, which can become complex as the application scales. State Management: More challenging to manage the application state without a structured approach.

## MVC in the Applications:

### 1. Flask with HTML Templates:

- Model (M): Given there's no database, the model would be transient and exist in memory. It is an array of messages.
- View (V): HTML templates are the view. They display the chat interface and messages. Updates from Socket.IO use plain JavaScript to modify the DOM.
- Controller (C): Flask routes handle initial page loads. However, most of the real-time interactivity would be managed on the client side with Socket.IO.

### 2. ExpressJS with Vue:

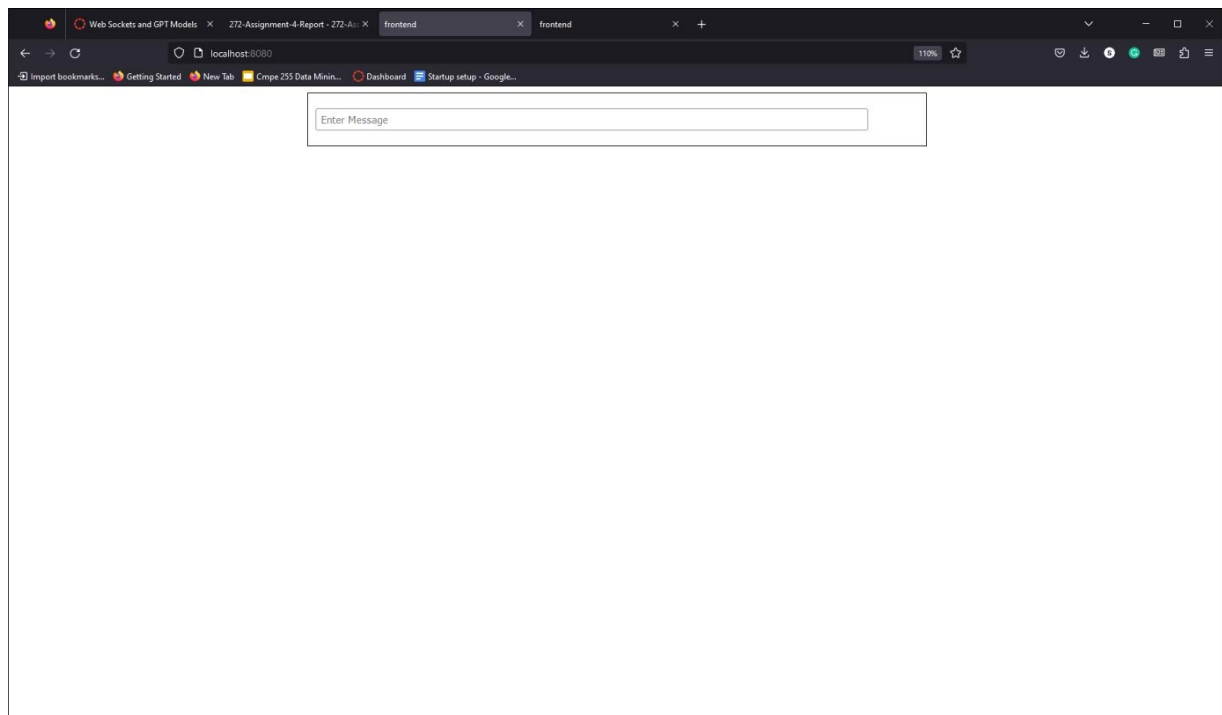
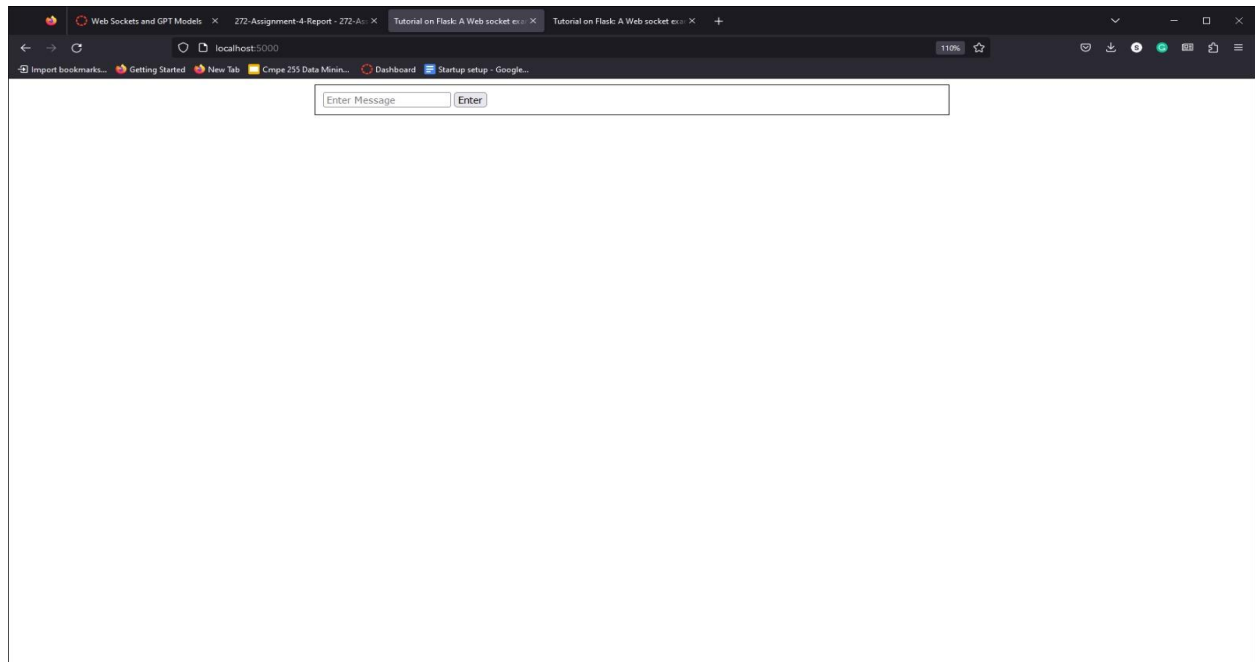
- Model (M): Similar to the Flask setup, the model would be transient and stored in memory. ExpressJS would handle any initial state, but real-time updates would be managed client-side.
- View (V): Vue components form the view. They provide a dynamic interface and handle real-time updates.
- Controller (C): ExpressJS routes serve the initial Vue app. But, much of the controller functionality (in the context of real-time updates) would be embedded within Vue components and Socket.IO events.

## Reasoning for MVC Distribution:

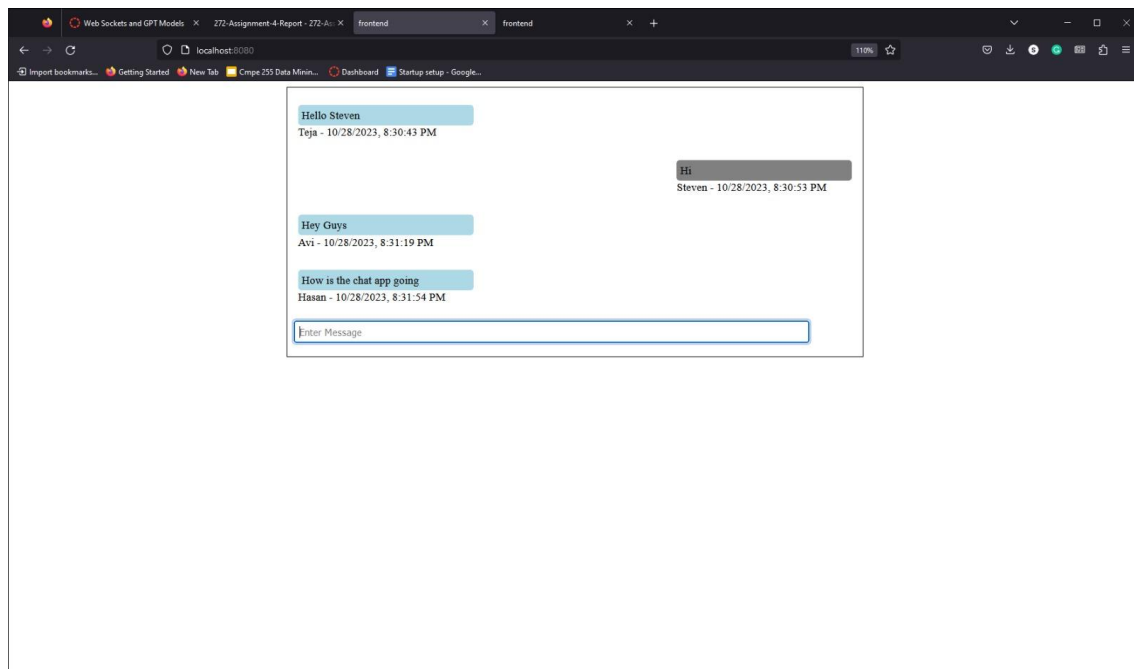
### Flask with HTML Templates:

The server is responsible for serving the initial chat interface. However, the real-time functionality is largely client-driven. The server's main role here is as a relay, broadcasting messages to connected clients. ExpressJS with Vue: The server serves the initial app and acts as a relay for messages. Vue on the client-side manages the view and the real-time updates, making it easier to maintain and scale the chat functionality.

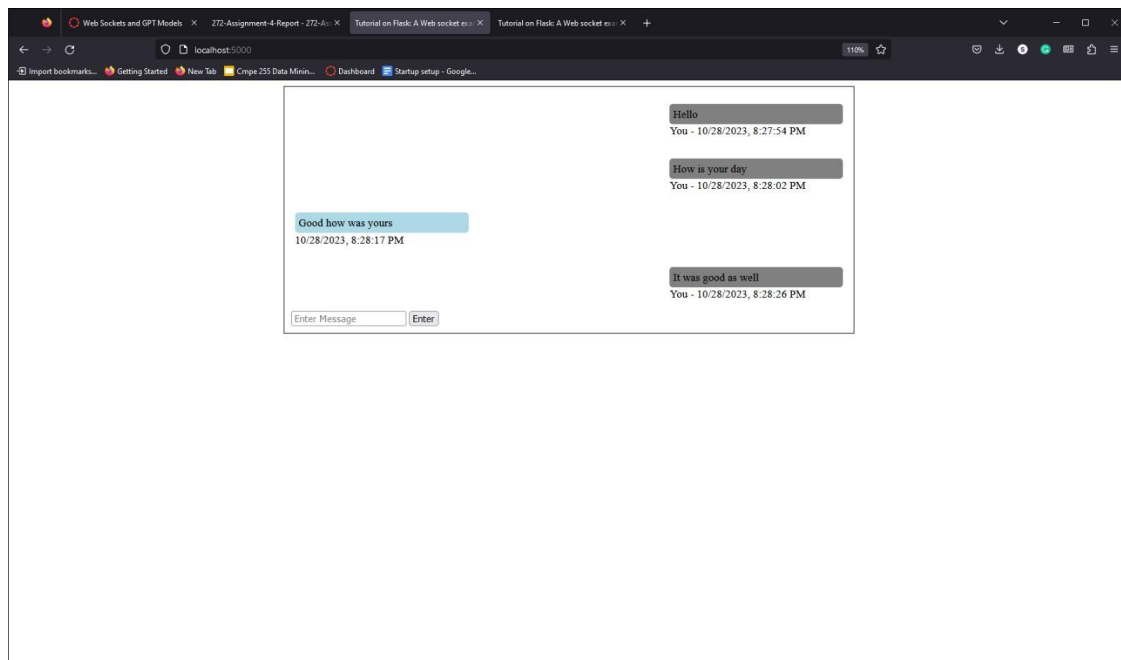
## Screenshots of the Application running.



*Fig 1 : Application home page*



*Fig 2 : Sender side browser application*



*Fig 3: Receiver side browser application*