



HR DASHBOARD

HR

R&D

Sales

All

Gender Marital



Total Attritions

237



Avg Salary Hike

15.21



Current Employees

1233



Avg Satisfy Rate

2.63



Avg Training Years

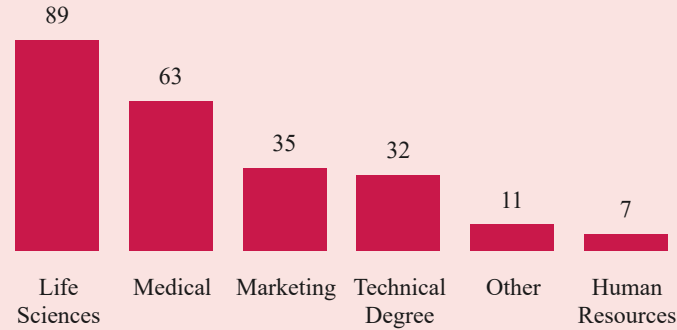
2.80



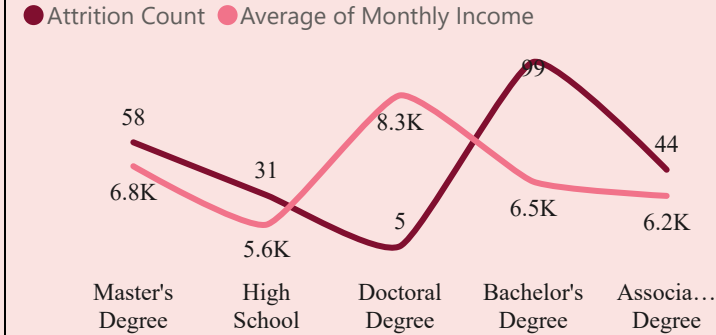
Avg Performance

3.15

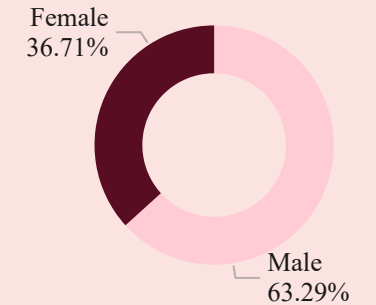
Education Wise Attritions



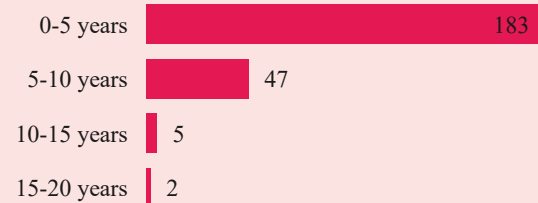
Degree Wise Attrition with Avg Monthly Income



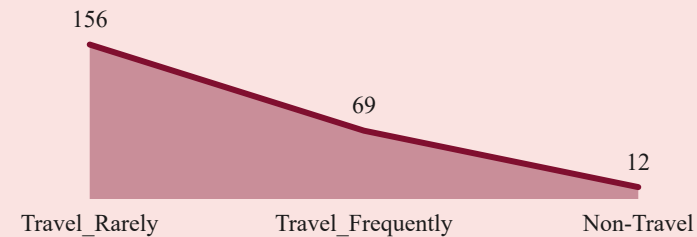
Gender Wise Attrition



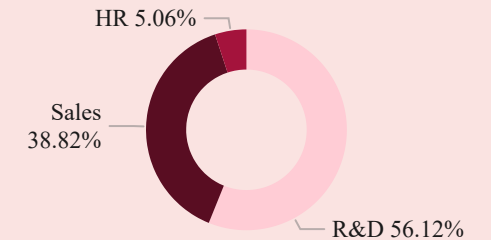
Experience wise Attrition



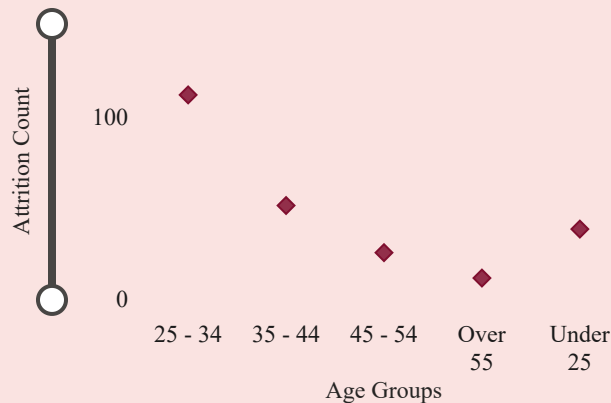
Attrition By Business Travel



Department Wise Attritions




Age Group wise Attrition



Job Role	1	2	3	4	Total
Research Director	1	0	1	0	2
Manager	0	3	2	0	5
Healthcare Representative	1	2	2	4	9
Manufacturing Director	2	4	3	1	10
Human Resources	2	3	3	4	12
Sales Representative	9	6	8	10	33
Research Scientist	10	7	16	14	47
Sales Executive	20	15	10	12	57
Laboratory Technician	20	14	17	11	62
Total	65	54	62	56	237

Distance Group wise Attrition



Salaries groups	HR	R&D	Sales	Total
0-2500	5	53	19	77
10000-15000	1	8	11	20
15000-17500	0	0	0	0
17500-20000	0	3	2	5
2500-5000	5	57	24	86
5000-7500	0	7	23	30
7500-10000	1	5	13	19
Total	12	133	92	237



HR DASHBOARD

HR

R&D

Sales

All

Gender Marital



Total Attritions

237



Avg Salary Hike

15.21



Current Employees

1233



Avg Satisfy Rate

2.63



Avg Training Years

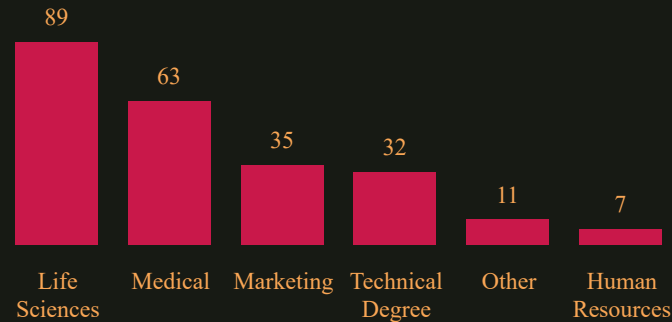
2.80



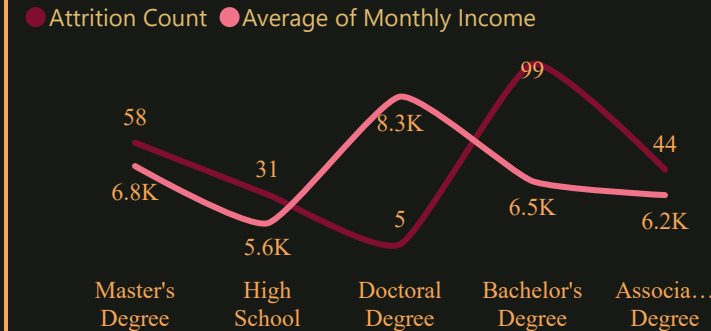
Avg Performance

3.15

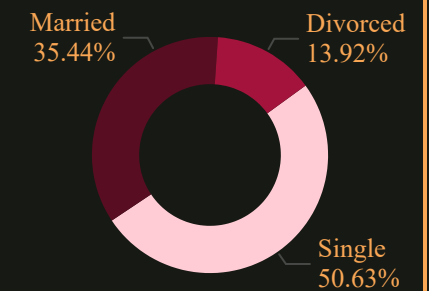
Education Wise Attritions



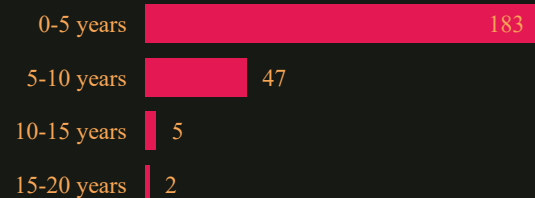
Degree Wise Attrition with Avg Monthly Income



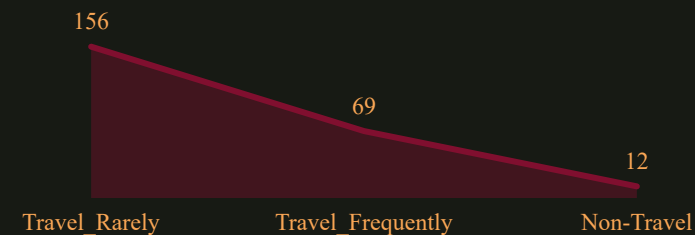
Marital Status wise Attrition



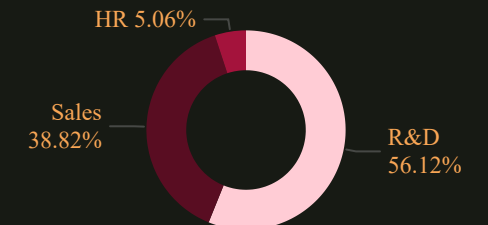
Experience wise Attrition



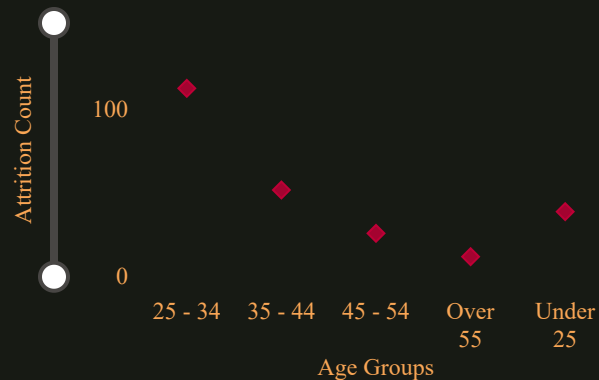
Attrition By Business Travel



Department Wise Attritions




Age Group wise Attrition



Job Role	1	2	3	4	Total
Research Director	1	0	1	0	2
Manager	0	3	2	0	5
Healthcare Representative	1	2	2	4	9
Manufacturing Director	2	4	3	1	10
Human Resources	2	3	3	4	12
Sales Representative	9	6	8	10	33
Research Scientist	10	7	16	14	47
Sales Executive	20	15	10	12	57
Laboratory Technician	20	14	17	11	62
Total	65	54	62	56	237

Distance Group wise Attrition



Salaries groups	HR	R&D	Sales	Total
0-2500	5	53	19	77
10000-15000	1	8	11	20
15000-17500	0	0	0	0
17500-20000	0	3	2	5
2500-5000	5	57	24	86
5000-7500	0	7	23	30
7500-10000	1	5	13	19
Total	12	133	92	237