

Customer Card Transaction

Q4

Q3

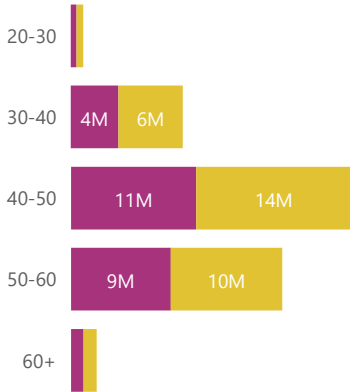
Q2

Q1

Week_start_da...

All

Revenue by Customer age group



Revenue

57M

Total Intrest

7.98M

CSS

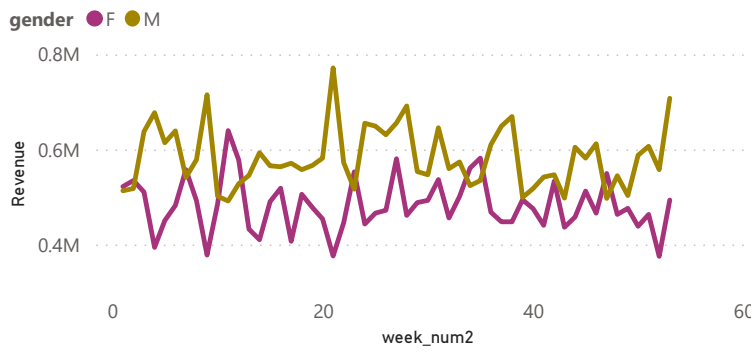
3.19

Income

587.6M

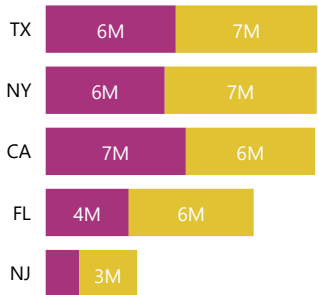


Revenue by week_num2 and gender

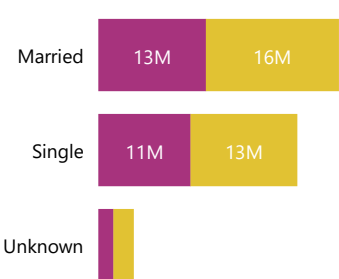


customer_job	Revenue	interest_earned	income
Blue-collar	7040606	9,67,751.42	73516911
Businessman	17697472	25,84,604.01	190350431
Govt	8335534	11,82,230.84	90834727
Retirees	4617448	6,41,692.22	49619308
Selfemployeed	8542826	11,41,510.40	77659931
Total	56517011	79,82,479.81	587599783

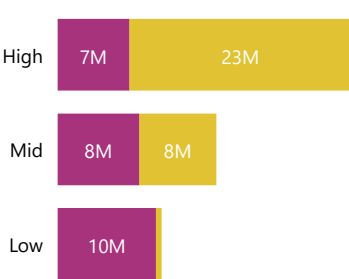
Top 5 States



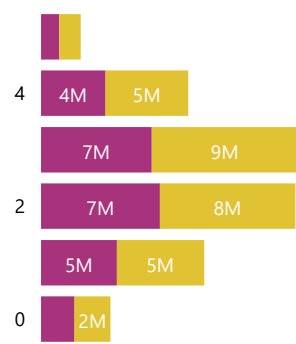
Revenue by Marital Status



Revenue by income group



Revenue by dependent



Revenue by Education Level

