

# SALES DASHBOARD

Product Category

- ☐ (Blank)
- ☐ Auto & Accessories
- ☐ Electronic
- ☐ Fashion
- ☐ Home & Furniture

Year

- ☐ (Blank)
- ☐ 2019
- ☐ 2020
- ☐ 2021

Month

- ☐ (Blank)
- ☐ January
- ☐ February
- ☐ March
- ☐ April
- ☐ May
- ☐ June
- ☐ July
- ☐ August
- ☐ September
- ☐ October
- ☐ November
- ☐ December

\$8,023K

Sales

\$3,730K

Profit

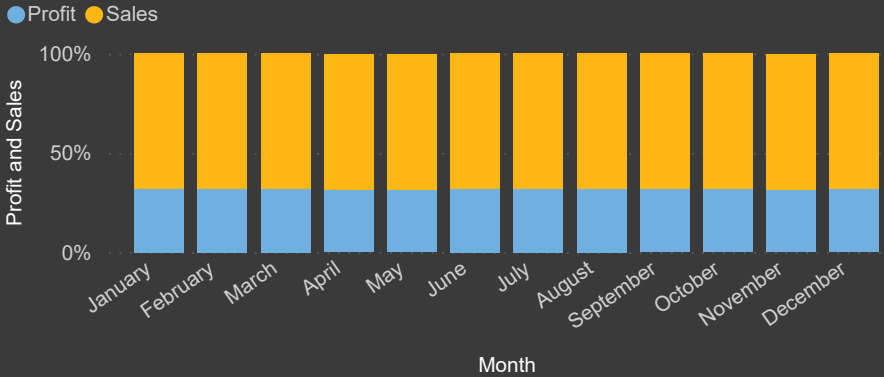
154K

Quantity

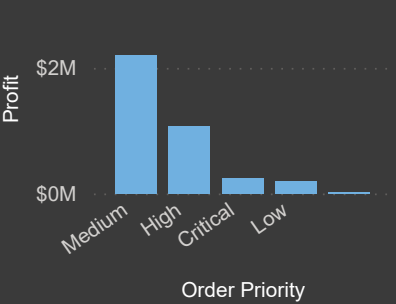
\$373K

Shipping Cost

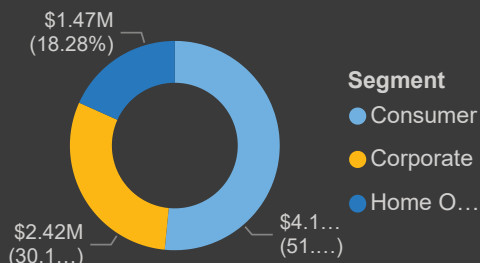
Profit and Sales by Month



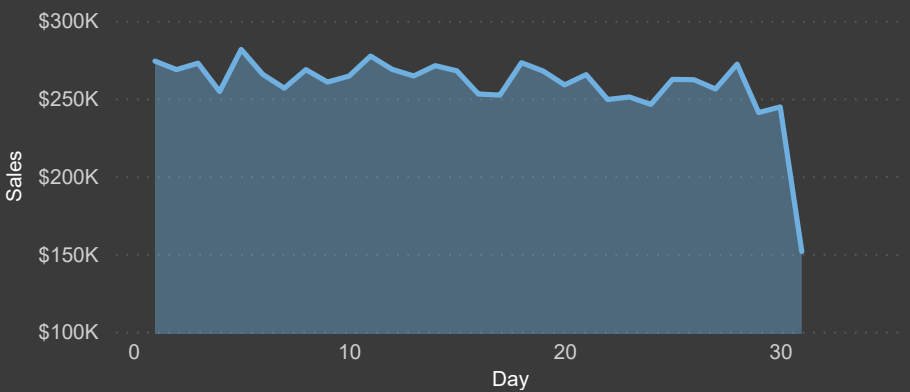
Profit by Order Priority



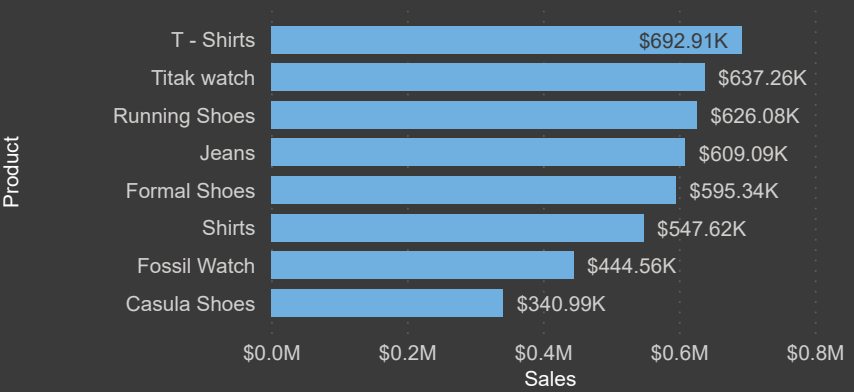
Sales by Segment



Sales by Day



Sales by Product



# INVENTORY DASHBOARD

## Category

- ☐ Auto & Accessories
- ☐ Electronic
- ☐ Fashion
- ☐ Home & Furniture

## Product

- ☐ Apple Laptop
- ☐ Bed Sheets
- ☐ Beds
- ☐ Bike Tyres
- ☐ Car & Bike Care
- ☐ Car Body Covers
- ☐ Car Mat
- ☐ Car Media Players
- ☐ Car Pillow & Neck Rest
- ☐ Car Seat Covers
- ☐ Car Speakers
- ☐ Casula Shoes
- ☐ Curtains
- ☐ Dinner Crockery
- ☐ Dinning Tables
- ☐ Fans
- ☐ Formal Shoes
- ☐ Fossil Watch
- ☐ Iron
- ☐ Jeans
- ☐ Keyboard
- ☐ LCD
- ☐ LED

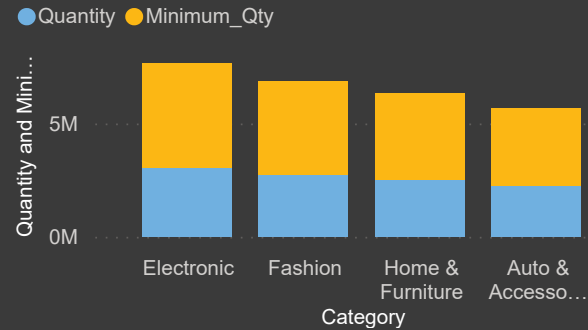
10608K

Current Quantity

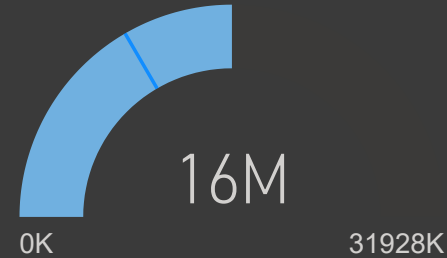
15964K

Minimum Quantity Required

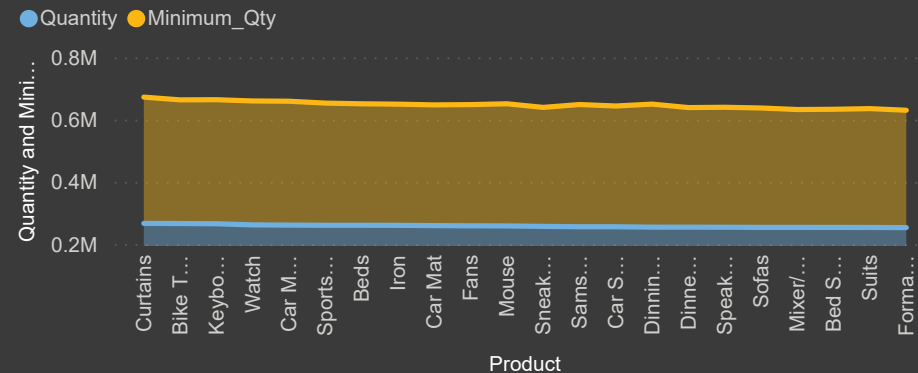
## Quantity and Minimum\_Qty by Category



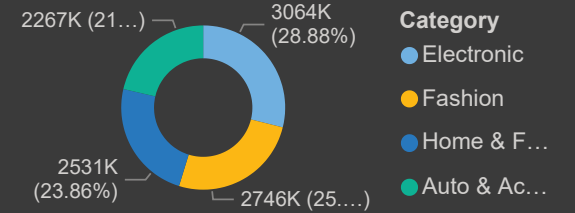
## Minimum Quantity Required and Quantity



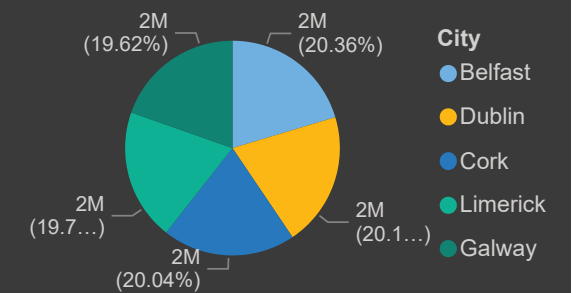
## Quantity and Minimum\_Qty by Product



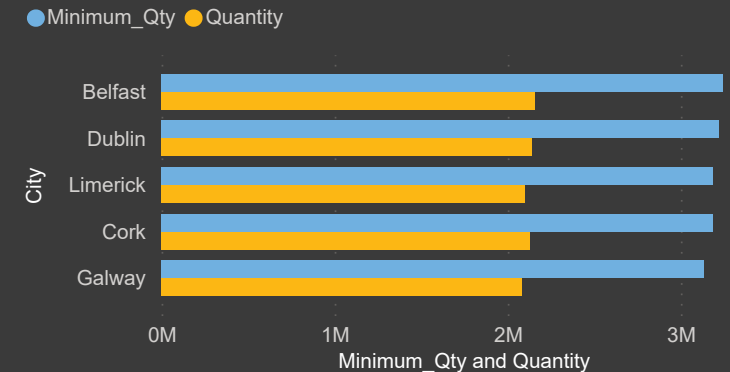
## Current Quantity by Category



## Current Quantity by City



## Minimum\_Qty and Quantity by City



# PRODUCT REVIEW DASHBOARD

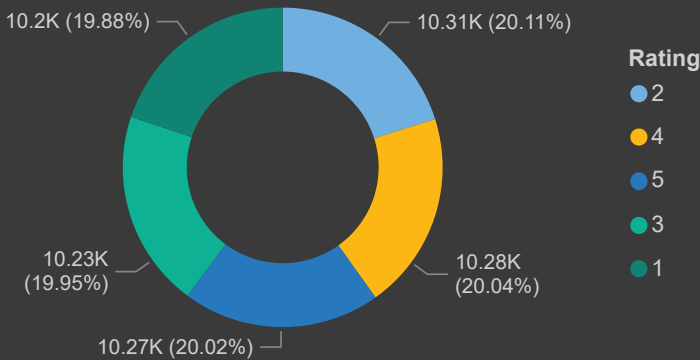
## Product Category

- ☐ (Blank)
- ☐ Auto & Accessories
- ☐ Electronic
- ☐ Fashion
- ☐ Home & Furniture

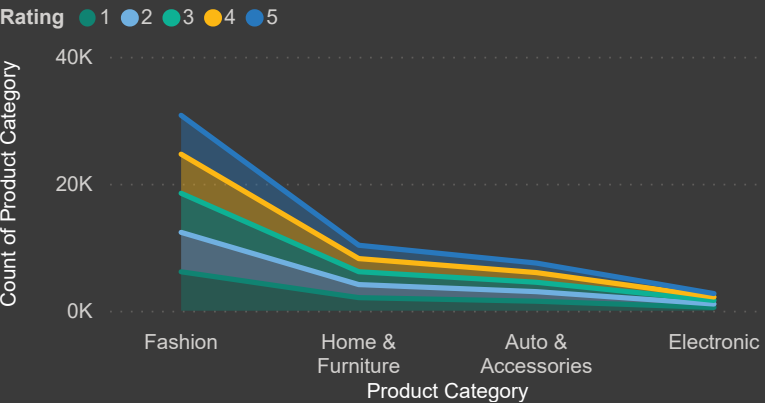
## Product

- ☐ (Blank)
- ☐ Apple Laptop
- ☐ Bed Sheets
- ☐ Beds
- ☐ Bike Tyres
- ☐ Car & Bike Care
- ☐ Car Body Covers
- ☐ Car Mat
- ☐ Car Media Players
- ☐ Car Pillow & Neck Rest
- ☐ Car Seat Covers
- ☐ Car Speakers
- ☐ Casula Shoes
- ☐ Curtains
- ☐ Dinner Crockery
- ☐ Dinning Tables
- ☐ Fans
- ☐ Formal Shoes
- ☐ Fossil Watch

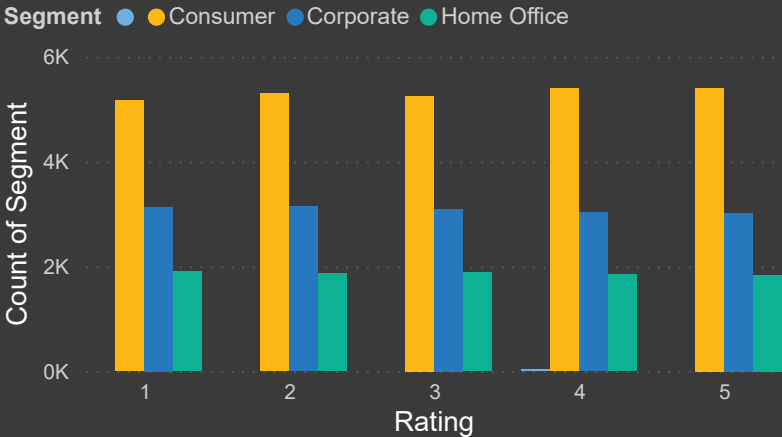
### Count of Product Category by Rating



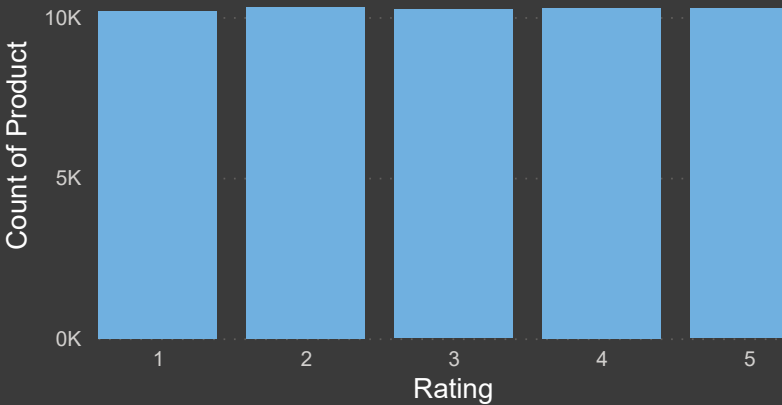
### Count of Product Category by Product Category and Rating



### Count of Segment by Rating and Segment



### Count of Product by Rating



# SERVICE REVIEW DASHBOARD

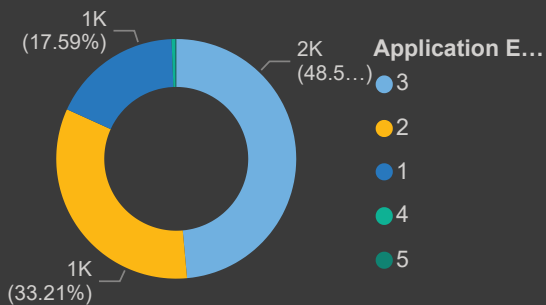
## Segment

- ☐ Consumer
- ☐ Corporate
- ☐ Home Office

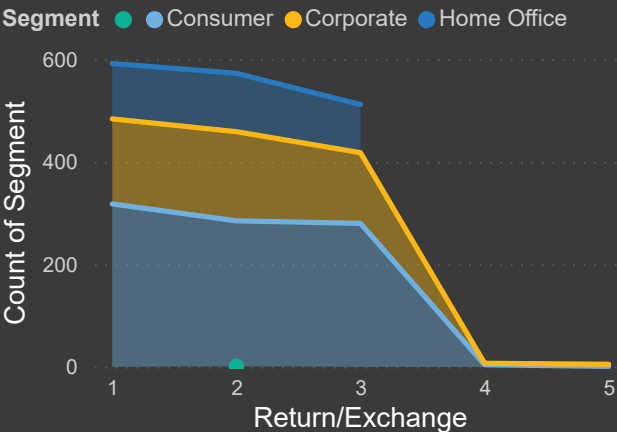
## City

- ☐ (Blank)
- ☐ An Cabhan
- ☐ Blackrock
- ☐ Carlow
- ☐ Carrick on Shannon
- ☐ Castlebar
- ☐ Clonmel
- ☐ Cork
- ☐ Drogheda
- ☐ Dublin
- ☐ Dun Dealgan
- ☐ Dunleary
- ☐ Ennis
- ☐ Galway
- ☐ Kilkenny
- ☐ Lifford
- ☐ Limerick
- ☐ Monaghan
- ☐ Mullingar
- ☐ Naas
- ☐ Nenagh
- ☐ Port Laoise
- ☐ Ros Comain
- ☐ Sligo

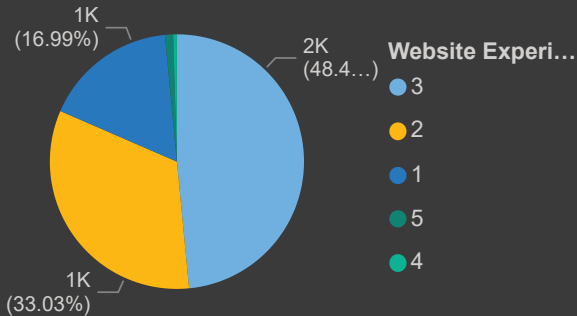
## Application Experience by Application Experience



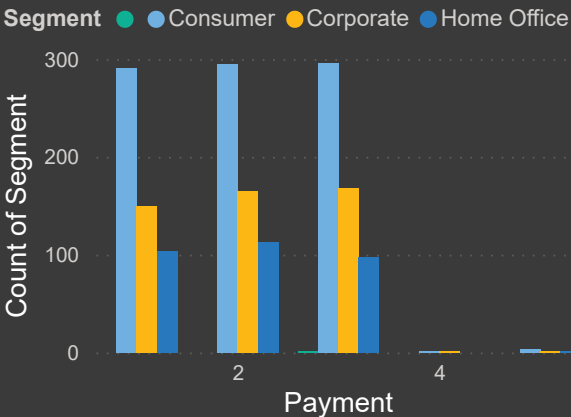
## Count of Segment by Return/Exchange and Segment



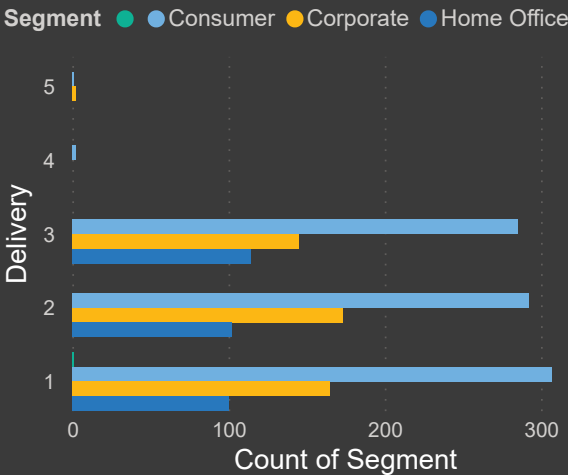
## Website Experience by Website Experience



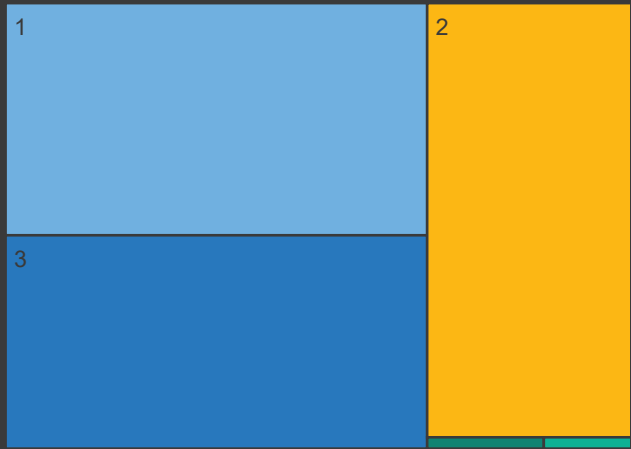
## Count of Segment by Payment and Segment



## Count of Segment by Delivery and Segment



## Count of Segment by Customer\_Care Service



# COMPLAINTS AND RETURNS DASHBOARD

Product Category

- ☐ (Blank)
- ☐ Auto & Accessories
- ☐ Electronic
- ☐ Fashion
- ☐ Home & Furniture

Product

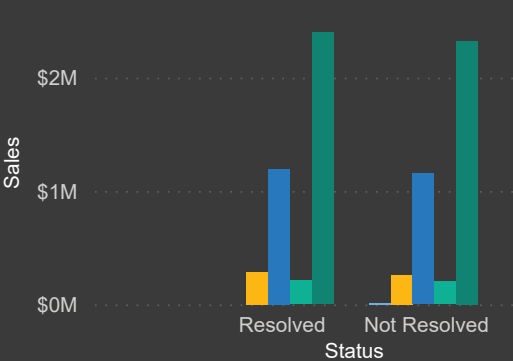
- ☐ (Blank)
- ☐ Apple Laptop
- ☐ Bed Sheets
- ☐ Beds
- ☐ Bike Tyres
- ☐ Car & Bike Care
- ☐ Car Body Covers
- ☐ Car Mat
- ☐ Car Media Players
- ☐ Car Pillow & Neck R...
- ☐ Car Seat Covers
- ☐ Car Speakers
- ☐ Casula Shoes
- ☐ Curtains

City

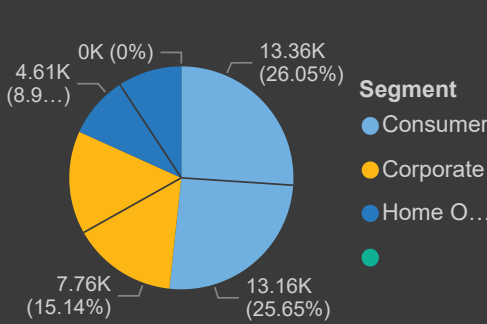
- ☐ (Blank)
- ☐ An Cabhan
- ☐ Blackrock
- ☐ Carlow
- ☐ Carrick on Shannon
- ☐ Castlebar
- ☐ Clonmel
- ☐ Cork

## Sales by Status and Order Priority

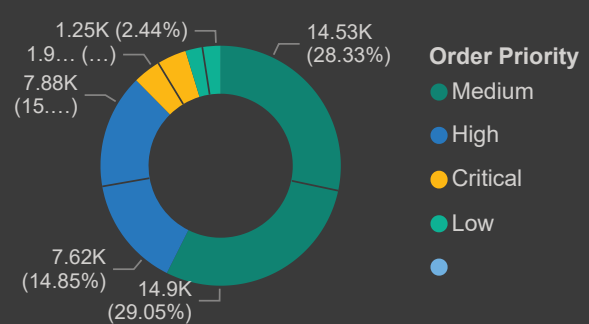
Order Priority



## Count of Complaint Reason by Segment and Status

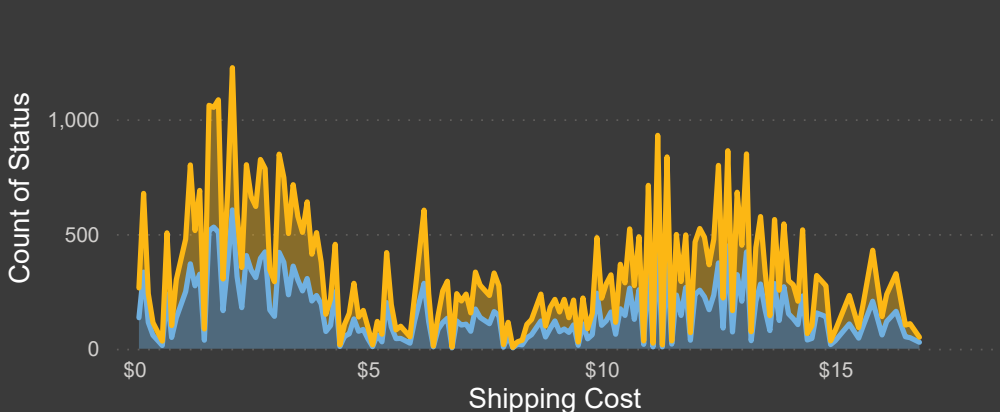


## Count of Status by Order Priority and Status



## Count of Status by Shipping Cost and Status

Status



## Count of Status by Status and Complaint Reason

Complaint Reason

