

HR Analytics Dashboard exhibiting Workforce Diversity

Gender

- ☐ Female
☐ Male

295

Males

205

Females

47

Churned Employees

66

New Hires

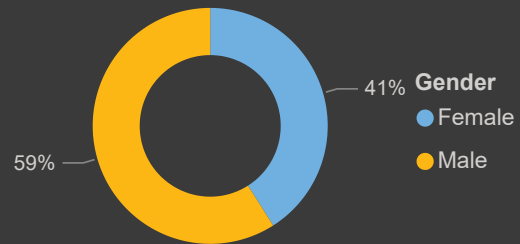
2.41

Avg. Performance of Men

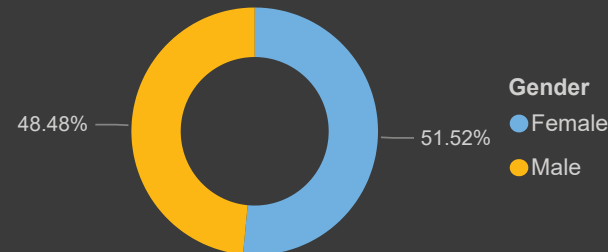
2.42

Avg. Performance of Women

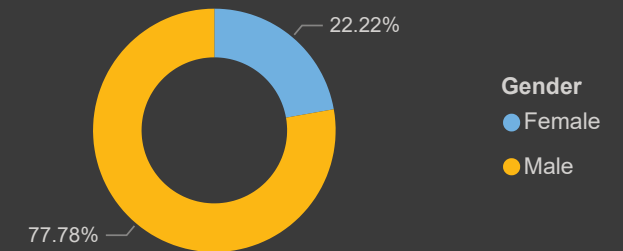
Gender Distribution



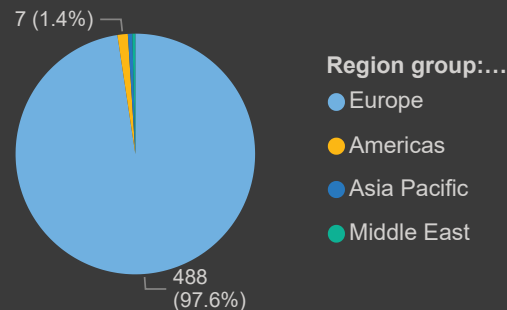
New Hires



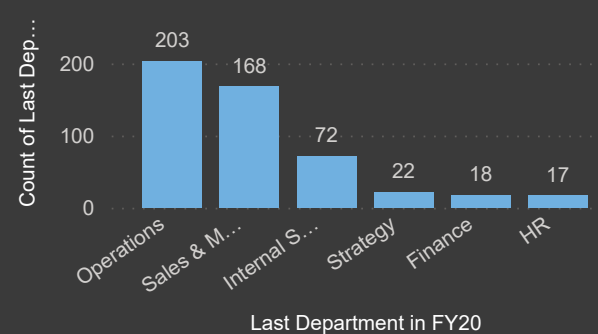
Employees Promoted



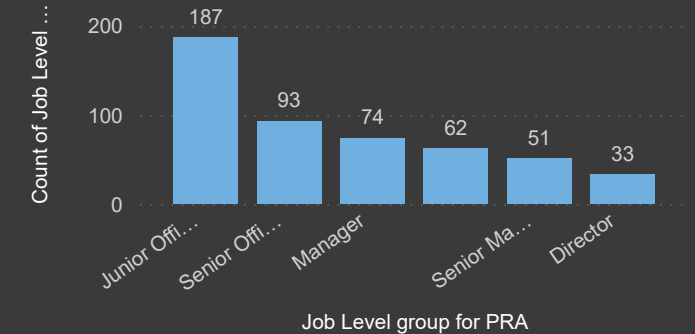
Region



Employees working at different Operations



Employees working at different Operations



Nationality

- ☐ Austria
☐ Belgium
☐ Canada
☐ China
☐ Denmark
☐ France
☐ Germany
☐ Greece
☐ Israel
☐ Italy
☐ Japan
☐ Lebanon
☐ Malaysia
☐ Netherlands
☐ Portugal
☐ Romania
☐ Russia
☐ Spain
☐ Sweden
☐ Switzerland
☐ United Kingdom
☐ United States