

apk is built for Android 4.1.2 (Jelly bean). May not work for older versions.
Login:

MyFirstApp

ID

Password

LOGIN

URL of login servlet

http://192.168.43.61:8080/Android

MyFirstApp

ID

Password

LOGIN

URL of login servlet

http://192.168.43.61:8080/Android

MyFirstApp

Authentication Failed

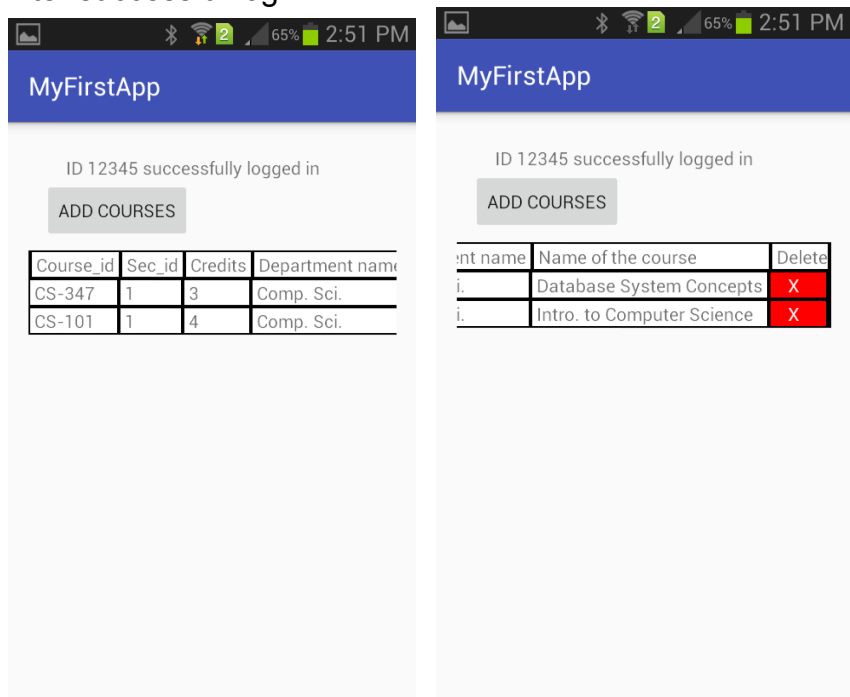
GO BACK TO LOGIN SCREEN

MyFirstApp

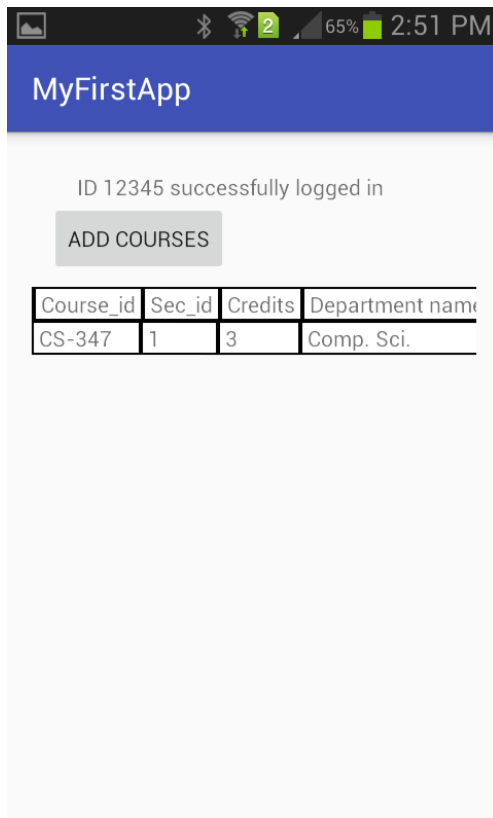
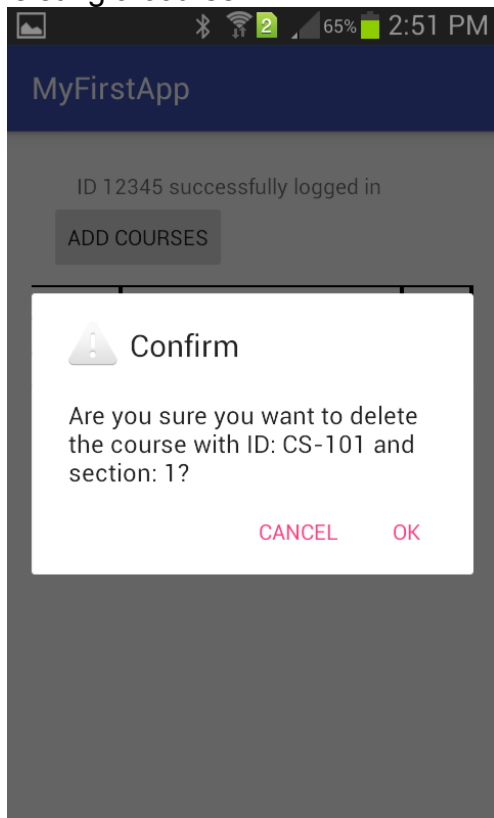
failed to connect to /192.68.43.61 (port 8080) after 15000ms: isConnected failed: ENETUNREACH (Network is unreachable)

GO BACK TO LOGIN SCREEN

After successful login:



Deleting a course:



Adding a course:

Enter any part of course name to add

Add course

List of courses not registered by student with id: 12345 are given below. You can also add them by clicking on register.

Register	Course_id	Sec_id	Credits	Depart
Register	CS-101	1	4	Comp. S
Register	PHY-101	1	4	Physics

Enter any part of course name to add

PHY-101 | Physical Principles |

List of courses not registered by student with id: 12345 are given below. You can also add them by clicking on register.

Register	Course_id	Sec_id	Credits	Depart
Register	CS-101	1	4	Comp. S
Register	PHY-101	1	4	Physics

Enter any part of course name to add

Add course

List of courses not registered by student with id: 12345 are given below. You can also add them by clicking on register.

Register	Course_id	Sec_id	Credits	Depart
Register	CS-101	1	4	Comp. S
Register	PHY-101	1	4	Physics

Enter any part of course name to add

Add course

Confirm

Are you sure you want to add the course with ID: PHY-101 and section: 1?

CANCEL **OK**

MyFirstApp

ID 12345 successfully logged in

ADD COURSES

Course_id	Sec_id	Credits	Department name
CS-347	1	3	Comp. Sci.
PHY-101	1	4	Physics