



ECOMMERCE DASHBOARD

Segment :

Consumer

Corporate

Home Office

YTD Sales

\$11.53M

-0.83%



YTD Profit

\$1.34M

4.50%



YTD Quantity

107.2K

-7.29%



YTD Profit margin

11.58%


5.37%



Sales by Category

category_name	YTD Sales	PYTD Sales	YOY Sales	sales Icon
Furniture	\$2.52M	\$2.50M	0.73%	▲
Office Supplies	\$6.92M	\$7.00M	-1.22%	▼
Technology	\$2.10M	\$2.13M	-1.37%	▼

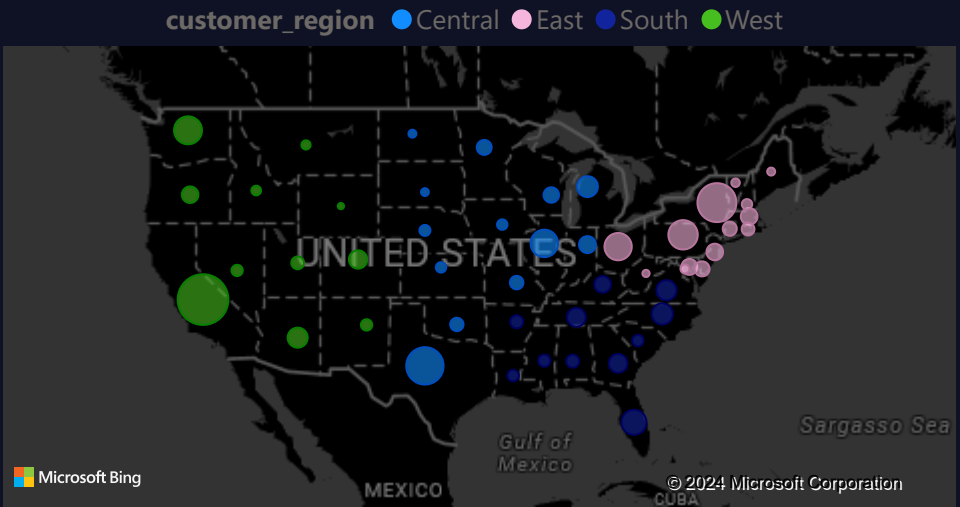
Top 5 Product by YTD Sales



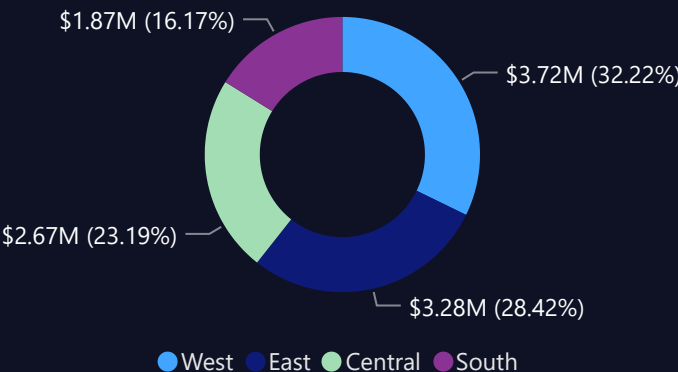
Bottom 5 Product by YTD Sales



Sales by State



YTD Sales by Region



YTD Sales by Shipping type

