

8  
Total Movies

\$1.4bn  
Budget

\$7.8bn  
BoxOffice

\$ 6.4bn  
Profit



4  
Houses

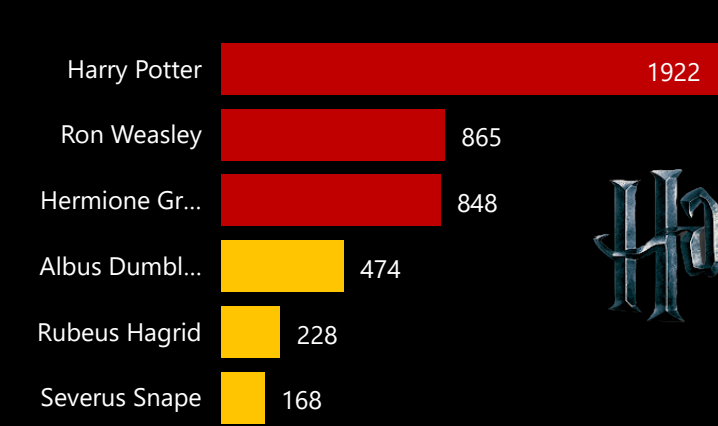
166  
Charecters

74  
Places

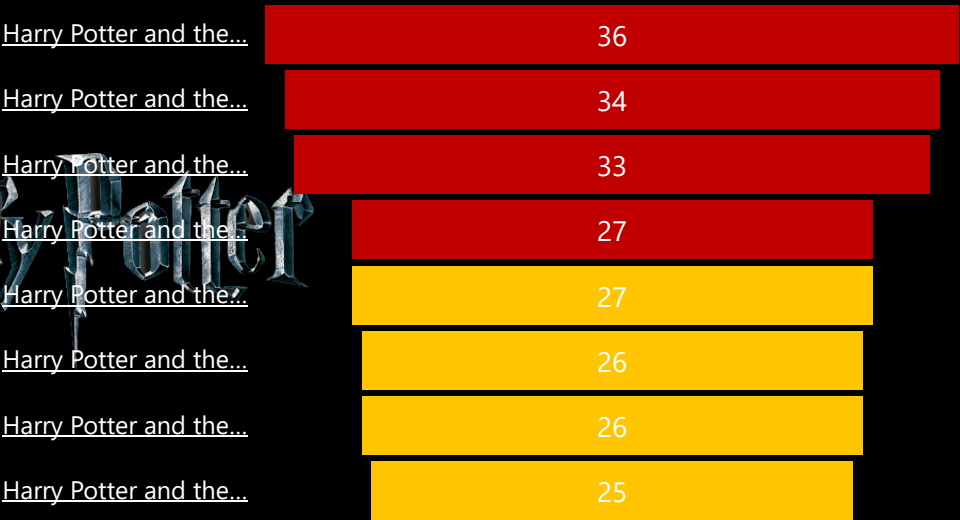
61  
Total Spells

Movie Title	Release Year	Chapters	Runtime	Budget	Box Office	Profit	ProfitMargin
Harry Potter and the Philosopher's Stone	2001	34	152	\$12,50,00,000	\$1,00,20,00,000	877000000	147.98%
Harry Potter and the Chamber of Secrets	2002	36	161	\$10,00,00,000	\$88,03,00,000	780300000	164.57%
Harry Potter and the Prisoner of Azkaban	2004	33	142	\$13,00,00,000	\$79,67,00,000	666700000	108.17%
Harry Potter and the Goblet of Fire	2005	27	157	\$15,00,00,000	\$89,64,00,000	746400000	104.95%
Harry Potter and the Order of the Phoenix	2007	27	138	\$15,00,00,000	\$94,20,00,000	792000000	111.36%
Harry Potter and the Half-Blood Prince	2009	26	153	\$25,00,00,000	\$94,32,00,000	693200000	58.48%
Harry Potter and the Deathly Hallows Part 1	2010	25	146	\$20,00,00,000	\$97,69,00,000	776900000	81.93%
Harry Potter and the Deathly Hallows Part 2	2011	26	130	\$25,00,00,000	\$1,34,20,00,000	1092000000	92.13%

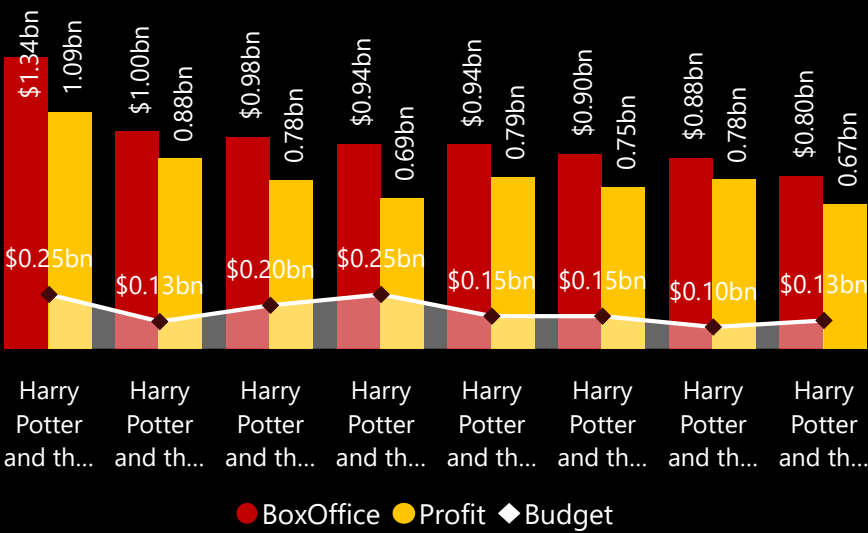
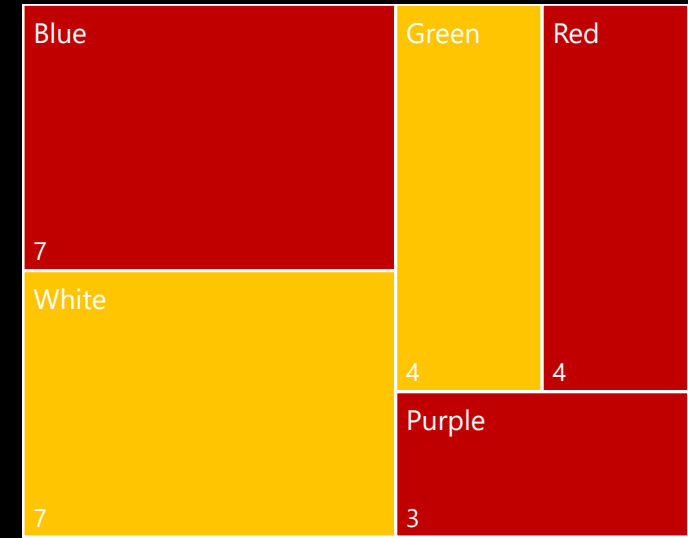
Charecters with most Dialouge



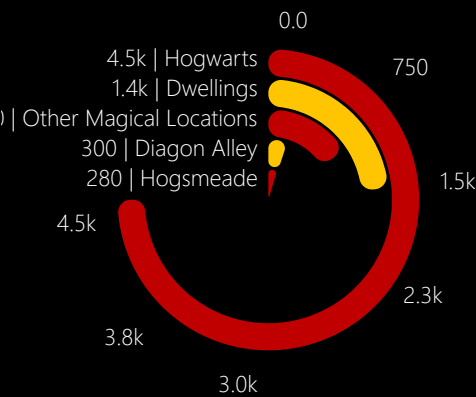
Movies & Chapters



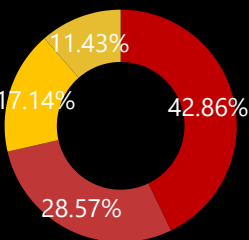
Common Spell Colors



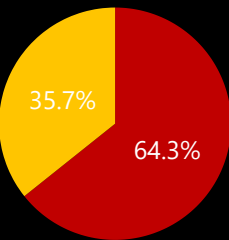
Locations by Dialouges



Charecters in each house



Charceters by Gender



● Gryffindor ● Slytherin ● Ravenclaw ● Hufflepuff

● Male ● Female