

BANK LOAN REPORT | SUMMARY



Summary

Overview

Details

STATE

All

GRADE

All

PURPOSE

All

Total Loan Applications

38.6K

MTD

4.3K

MOM

6.9%

Total Funded Amount

\$435.8M

MTD

\$54.0M

MOM

13.0%

Total Amount Received

\$473.1M

MTD

\$58.1M

MOM

15.8%

Average Interest Rate

12.0%

MTD

12.4%

MOM

3.5%

Average DTI

13.3%

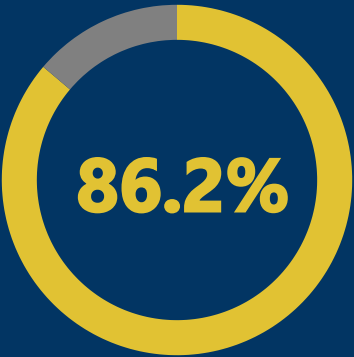
MTD

13.7%

MOM

2.7%

GOOD LOAN ISSUED



Good Loan Applications

33.2K

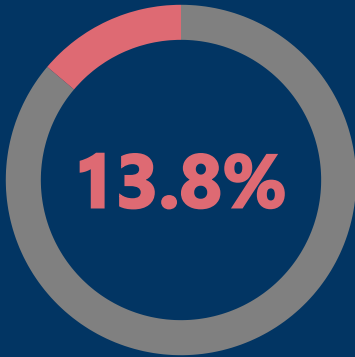
Good Loan Funded Amount

\$370.2M

Good Loan Received Amount

\$435.8M

BAD LOAN ISSUED



Bad Loan Applications

5.3K

Bad Loan Funded Amount

\$65.5M

Bad Loan Received Amount

\$37.3M

LOAN STATUS

Loan_status	Total Loan Applications	Total Funded Amount	Total Amount Received	MTD Funded Amount	MTD Total Amount Received	Avg Interest Rate	Avg DTI
Fully Paid	32145	\$351,358,350	\$411,586,256	\$41,302,025	\$47,815,851	11.64%	13.17%
Charged Off	5333	\$65,532,225	\$37,284,763	\$8,732,775	\$5,324,211	13.88%	14.00%
Current	1098	\$18,866,500	\$24,199,914	\$3,946,625	\$4,934,318	15.10%	14.72%
Grand Total	38576	\$435,757,075	\$473,070,933	\$53,981,425	\$58,074,380	12.05%	13.33%

BANK LOAN REPORT | OVERVIEW



Summary

Overview

Details

SELECT MEASURE

Total Loan Applications

STATE

All

GRADE

All

Good VS Bad Loan

All

Total Loan Applications

38.6K

MTD

4.3K

MOM

6.9%

Total Funded Amount

\$435.8M

MTD

\$54.0M

MOM

13.0%

Total Amount Received

\$473.1M

MTD

\$58.1M

MOM

15.8%

Average Interest Rate

12.0%

MTD

12.4%

MOM

3.5%

Average DTI

13.3%

MTD

13.7%

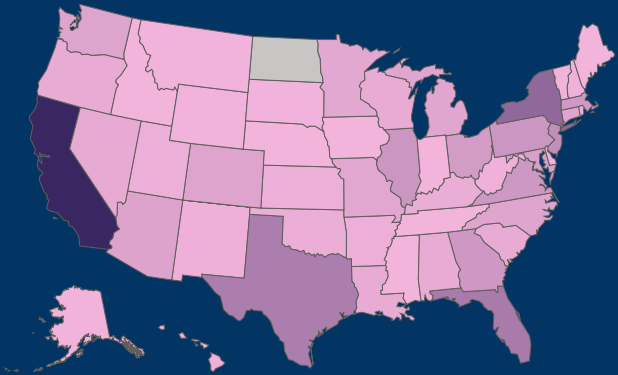
MOM

2.7%

Total Loan Applications by Month

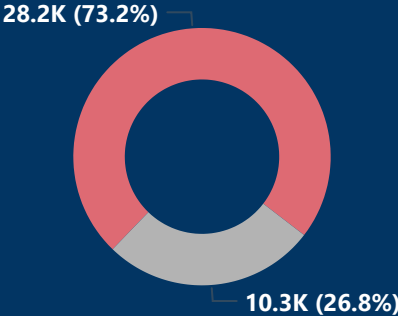


Total Loan Applications by State

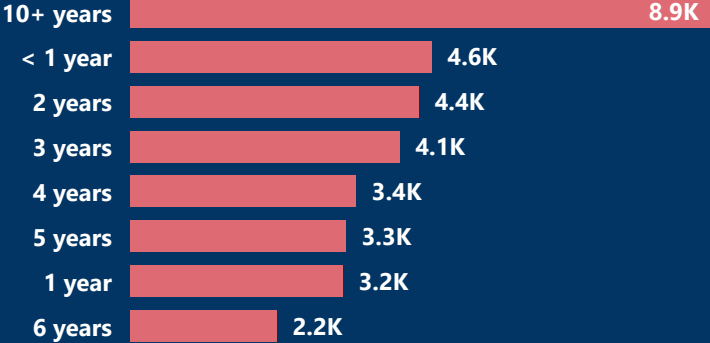


Total Loan Applications by Term

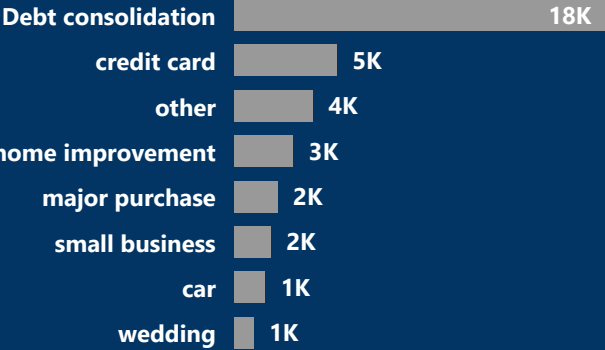
36 months 60 months



Total Loan Applications by Employee Length



Total Loan Applications by Purpose



Total Loan Applications by Home Ownership

RENT

18.4K

MORTGAGE

17.2K

BANK LOAN REPORT | DETAILS



Total Loan Applications

38.6K

MTD

4.3K

MOM

6.9%

Total Funded Amount

\$435.8M

MTD

\$54.0M

MOM

13.0%

Total Amount Received

\$473.1M

MTD

\$58.1M

MOM

15.8%

Average Interest Rate

12.0%

MTD

12.4%

MOM

3.5%

Average DTI

13.3%

MTD

13.7%

MOM

2.7%

Summary

Overview

Details

STATE

All

GRADE

All

Good VS Bad Loan

All

Id	Purpose	Home Ownership	Grade	Sub Grade	Issue Date	Funded Amount	Int Rate	Installment	Amount Received
54734	Debt consolidation	RENT	B	B4	9 August, 2021	\$25,000	11.89%	\$829.1	\$29,330
55742	credit card	RENT	B	B5	8 May, 2021	\$7,000	10.71%	\$228.22	\$8,216
57245	Debt consolidation	OWN	C	C2	10 March, 2021	\$1,200	13.11%	\$40.5	\$1,458
57416	Debt consolidation	RENT	C	C3	9 November, 2021	\$10,800	13.57%	\$366.86	\$13,208
58915	Debt consolidation	RENT	B	B3	8 April, 2021	\$7,500	10.08%	\$162.34	\$5,844
59006	credit card	MORTGAGE	C	C5	9 September, 2021	\$3,000	14.26%	\$102.92	\$3,705
61390	credit card	MORTGAGE	A	A5	10 February, 2021	\$4,000	7.88%	\$125.13	\$4,452
61419	Debt consolidation	RENT	D	D2	10 February, 2021	\$5,600	14.96%	\$194.02	\$6,475
62102	Debt consolidation	RENT	B	B1	10 April, 2021	\$3,200	9.88%	\$103.08	\$3,414
65426	car	MORTGAGE	B	B1	9 August, 2021	\$4,000	11.14%	\$131.22	\$2,755
65640	home improvement	MORTGAGE	C	C2	8 May, 2021	\$5,000	11.34%	\$87.19	\$3,154
66431	Debt consolidation	RENT	B	B5	9 February, 2021	\$2,525	12.21%	\$84.12	\$3,028
66749	Debt consolidation	MORTGAGE	C	C4	8 December, 2021	\$10,625	13.47%	\$360.43	\$12,975
66943	Debt consolidation	RENT	B	B4	10 August, 2021	\$2,800	11.49%	\$61.57	\$3,144
66964	Debt consolidation	MORTGAGE	D	D3	8 June, 2021	\$7,500	13.24%	\$253.58	\$9,129
67503	Debt consolidation	MORTGAGE	A	A4	9 October, 2021	\$10,000	8.59%	\$316.11	\$11,280
68163	small business	MORTGAGE	A	A3	10 February, 2021	\$3,000	7.14%	\$92.82	\$3,342
68381	Debt consolidation	RENT	A	A5	8 March, 2021	\$6,625	8.63%	\$209.54	\$7,542