

Uber



Home

Overview

Rider

Revenue

Location

Vehicle



Home

Overview

Rider

Revenue

Location

Vehicle

Uber

Auto



Completed

Ride which completed successfully.



Cancelled

Ride which Cancel by any Reason.



Incomplete

Ride which incomplete due to any issue.



93K

Total Bookings



51.85M

Revenue



2.51M

Total Distance



24.64

Avg Distance



57K

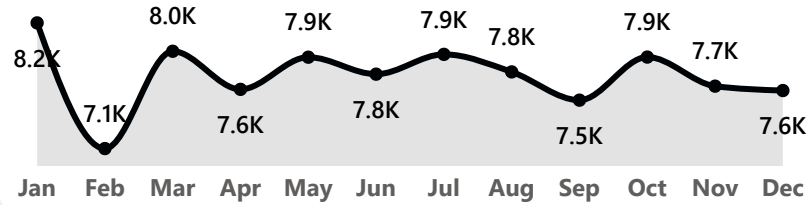
Lost_Bookings

Bookings

93K

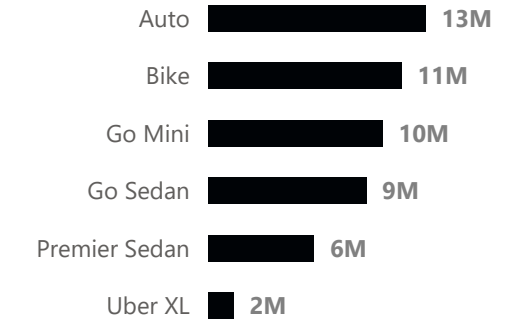
Month

Quater



Revenue

Vehicle Type

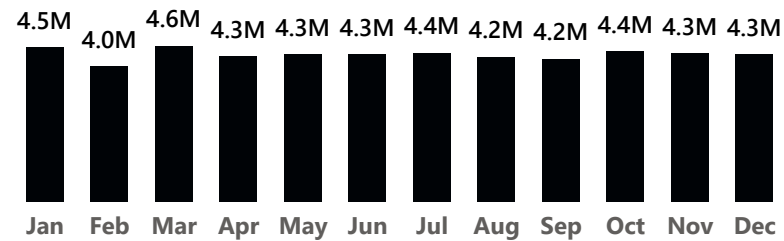


Revenue

51.85M

Month

Quater



Khandsa

600

Top Pickup



Ashram

592

Top Drop



Driver Ratings

Customer Reviews



4.23

Customer Ratings

Customer Reviews



4.40



Home

Overview

Rider

Revenue

Location

Vehicle

Uber

Auto



48K

First Time
Bookings or
Everything

5650

Return
Bookings or
Everything

11K

Regular
Bookings or
Everything



93K

Total Bookings



51.85M

Revenue



2.51M

Total Distance



24.64

Avg Distance



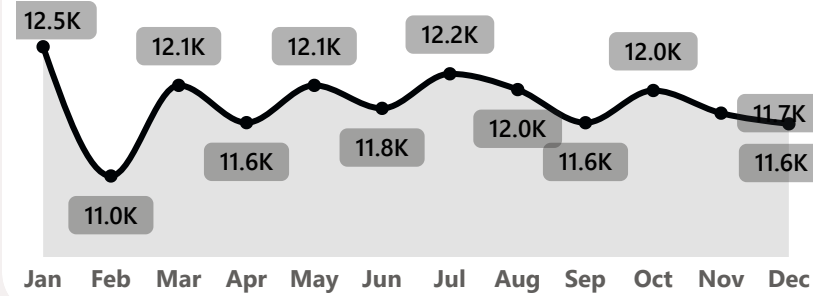
57K

Lost Bookings

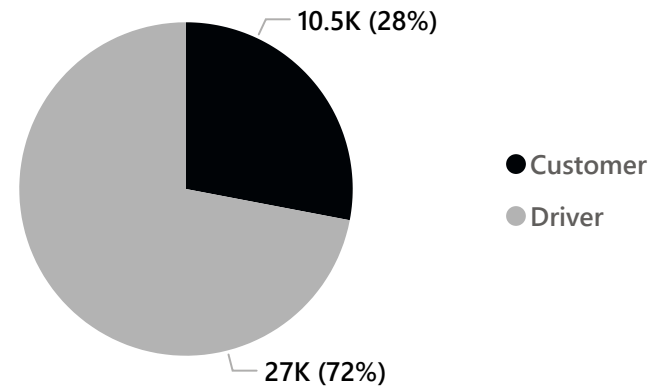
Customers

104K

Customer Count by Month



Cancelled Rides by Customer and Driver



Driver Cancellation

Cancellation Reasons and Count

Customer related issue

6835

The customer was coughing/sick

6751

Personal & Car related issues

6724

More than permitted people in there

Driver Cancellation

Cancellation Reasons and Count

Wrong Address

2362

Change of plans

2353

Driver is not moving towards pickup locati...

2335

Driver asked to cancel



Home

Overview

Rider

Revenue

Location

Vehicle

Uber

Auto



Completed

Ride which completed successfully.



Cancelled

Ride which Cancel by any Reason.



Incomplete

Ride which incomplete due to any issue.



93K

Total Bookings



51.85M

Revenue



2.51M

Total Distance



24.64

Avg Distance



57K

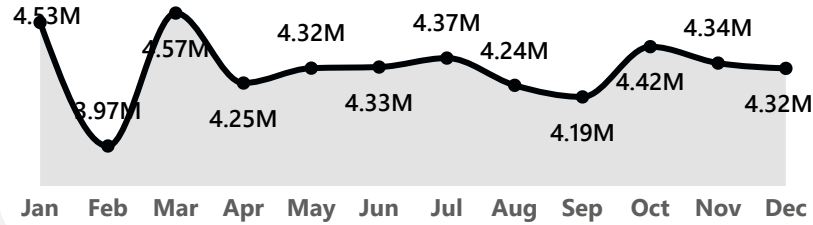
Lost_Bookings

Revenue

51.85M

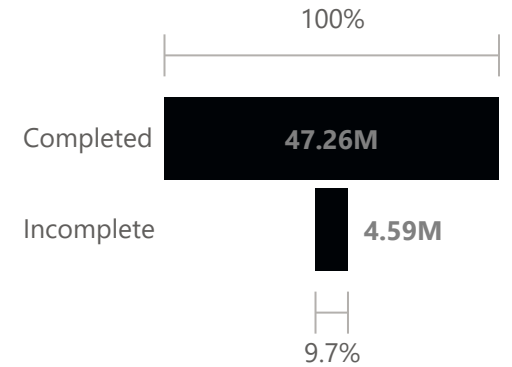
Month

Quater



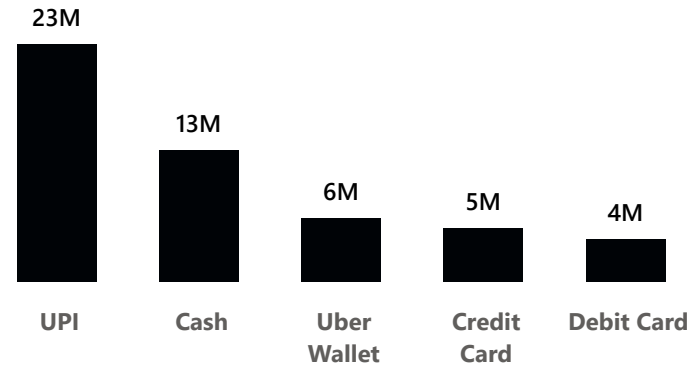
Revenue

By Status




Revenue

Revenue by Payment Method



Revenue

Customer Rating





Home

Overview

Rider

Revenue

Location

Vehicle

Uber

Auto



Completed

Ride which completed successfully.



Cancelled

Ride which Cancel by any Reason.



Incomplete

Ride which incomplete due to any issue.



93K

Total Bookings



51.85M

Revenue



2.51M

Total Distance



24.64

Avg Distance



57K

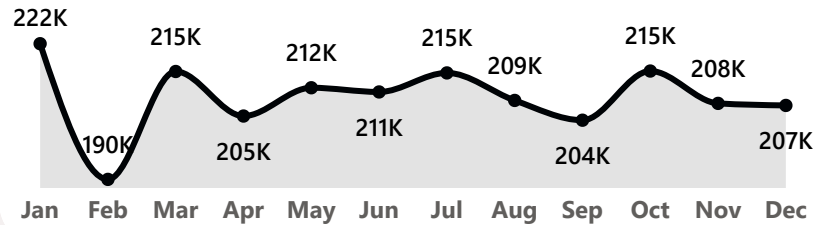
Lost Bookings

Distance

Month

Quarter

2.51M



Distance By Customers


Total Distance Travel By Customers



Booking By Weekdays

Time Slot	Sun	Mon	Tue	Wed	Thu	Fri	Sat
03 AM - 06 AM	812	764	831	806	738	765	774
03 PM - 03 PM	4160	4066	4194	4020	4148	4141	4148
06 AM - 09 AM	2313	2335	2397	2444	2388	2232	2360
06 PM - 09 PM	4731	4731	4798	4758	4796	4563	4687
09 AM - 12 PM	3813	3732	3755		3751	3719	3792
12 AM - 03 AM	562	553	628	570	581	601	576
12 PM - 03 PM	2868	2726	2802	2766	2762	2772	2811
Unknown	2372	2361	2337	2337	2359	2304	2233

Total Distance By Pickup Location





Home

Overview

Rider

Revenue

Location

Vehicle

Uber

Auto



Completed

Ride which completed successfully.



Cancelled

Ride which Cancel by any Reason.



Incomplete

Ride which incomplete due to any issue.



93K

Total Bookings



51.85M

Revenue



2.51M

Total Distance



24.64

Avg Distance



57K

Lost Bookings

Img	Vehicle	Total Booking	Avg_distance	Total Ride Distance	Revenue	Revenue by Month
	Auto	37351	24.62	625661	12878422	
	Bike	33010	24.76	558178	11456182	
	Go Mini	29748	24.61	501228	10338496	
	Go Sedan	27107	24.61	450769	9369719	
	Premier Sedan	18098	24.60	302943	6275332	
	Uber XL	4447	24.41	74325	1528032	