

BANK LOAN REPORT | SUMMARY



Summary

Overview

Details

State

All

Grade

All

Purpose

All

Total Loan Applications

38.6K

MTD

4.3K

MoM

6.9%

Total Funded Amount

\$435.8M

MTD

\$54.0M

MoM

13.0%

Total Amount Received

\$473.1M

MTD

\$58.1M

MoM

15.8%

Avg. Interest Rate

12.0%

MTD

12.4%

MoM

3.5%

Avg. DTI

13.3%

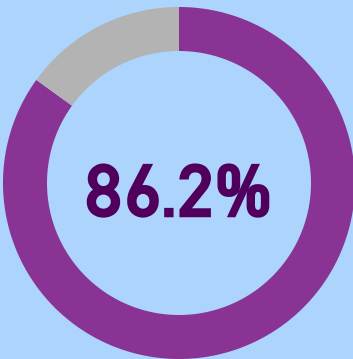
MTD

13.7%

MoM

2.7%

Good Loan



Good Loan Applications

33.2K

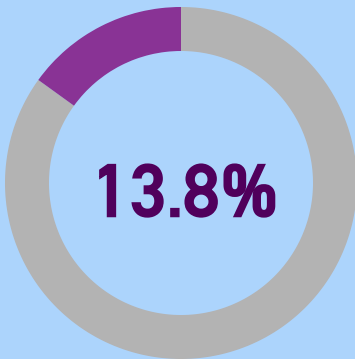
Good Loan Funded Amount

\$370.2M

Good Loan Receive Amount

\$435.8M

Bad Loan



Bad Loan Applications

5.3K

Bad Loan Funded Amount

\$65.5M

Bad Loan Receive Amount

\$37.3M

Loan Status

loan_status	Total Loan Applications	Total Funded Amount	Total Amount Received	MTD Funded Amount	MTD Total Amount Recieved	Avg Interest Rate	Avg DTI
Charged Off	5333	\$6,55,32,225	\$3,72,84,763	\$87,32,775	\$53,24,211	13.88%	14.00%
Current	1098	\$1,88,66,500	\$2,41,99,914	\$39,46,625	\$49,34,318	15.10%	14.72%
Fully Paid	32145	\$35,13,58,350	\$41,15,86,256	\$4,13,02,025	\$4,78,15,851	11.64%	13.17%
Grand Total	38576	\$43,57,57,075	\$47,30,70,933	\$5,39,81,425	\$5,80,74,380	12.05%	13.33%

BANK LOAN REPORT | Overview



Total Loan Applications

33.2K

MTD

3.7K

MoM

5.5%

Total Funded Amount

\$370.2M

MTD

\$45.2M

MoM

12.4%

Total Amount Received

\$435.8M

MTD

\$52.8M

MoM

14.3%

Avg. Interest Rate

11.8%

MTD

12.0%

MoM

4.0%

Avg. DTI

13.2%

MTD

13.5%

MoM

2.3%

Summary

Overview

Details

Select Measure

Total Loan Applications

State

All

Grade

All

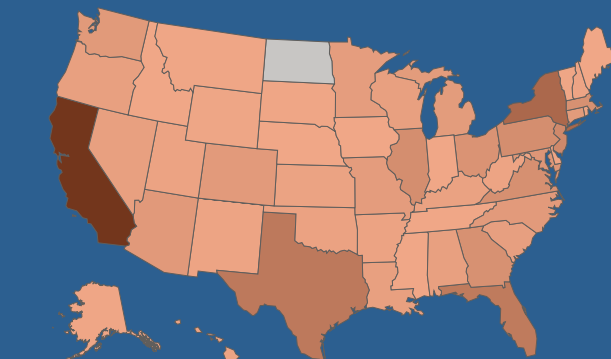
Good Vs Bad Loan

Good Loan

Total Loan Applications by Month

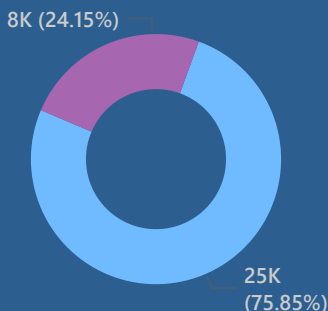


Total Loan Applications by State

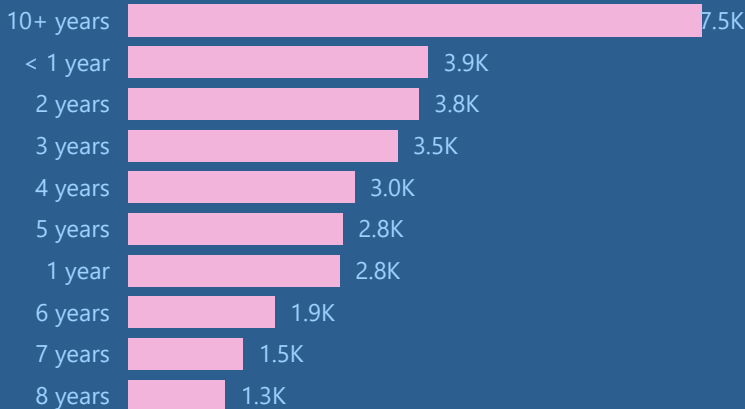


Total Loan Applications by term

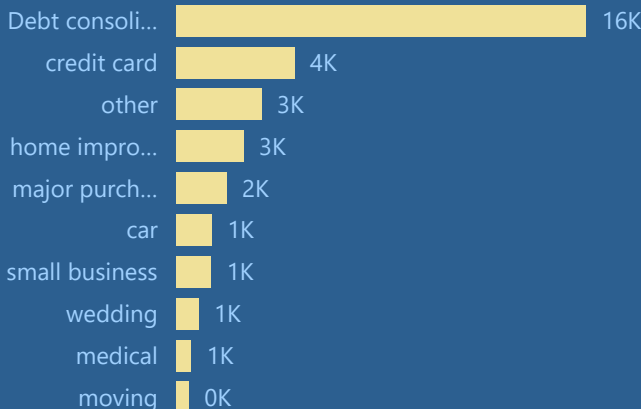
term 36 months 60 months



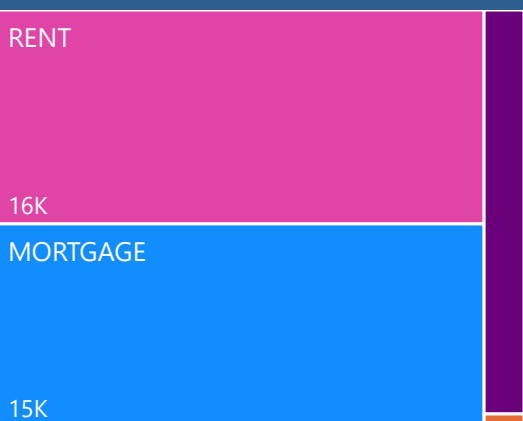
Total Loan Applications by Employee length



Total Loan Applications by Purpose



Total Loan Applications by Home Ownership





BANK LOAN REPORT | Details

Total Loan Applications

33.2K

MTD

3.7K

MoM

5.5%

Total Funded Amount

\$370.2M

MTD

\$45.2M

MoM

12.4%

Total Amount Received

\$435.8M

MTD

\$52.8M

MoM

14.3%

Avg. Interest Rate

11.8%

MTD

12.0%

MoM

4.0%

Avg. DTI

13.2%

MTD

13.5%

MoM

2.3%

Summary

Overview

Details

State

All



Grade

All



Good Vs Bad Loan

Good Loan



ID	Purpose	Home ownership	Grade	Sub grade	Issue date	Funded Amount	Interest Rate	Installment	Amount Received
1068350	car	MORTGAGE	A	A1	01 January 2021	\$3,500	0.06	106.53	\$3,835
1072053	car	RENT	E	E1	01 January 2021	\$3,000	0.19	109.43	\$3,939
191730	Debt consolidation	RENT	E	E4	08 January 2021	\$20,000	0.14	687.25	\$24,741
192299	other	RENT	D	D4	08 January 2021	\$16,000	0.13	537.57	\$19,362
192311	Debt consolidation	RENT	B	B4	08 January 2021	\$10,000	0.10	320.99	\$10,995
192616	Debt consolidation	MORTGAGE	B	B5	08 January 2021	\$12,000	0.10	386.99	\$13,865
193452	small business	RENT	A	A5	08 January 2021	\$10,000	0.08	315.12	\$11,344
193586	major purchase	RENT	C	C2	08 January 2021	\$9,000	0.11	292.91	\$10,545
193630	Debt consolidation	RENT	A	A4	08 January 2021	\$4,000	0.08	125.48	\$4,443
194565	Debt consolidation	RENT	B	B3	08 January 2021	\$12,000	0.09	383.45	\$13,801
194762	Debt consolidation	RENT	E	E1	08 January 2021	\$15,450	0.13	523.78	\$17,924
195618	other	MORTGAGE	D	D2	08 January 2021	\$6,000	0.12	199.78	\$7,104
195655	Debt consolidation	OWN	B	B3	08 January 2021	\$18,000	0.09	575.17	\$20,706
196027	Debt consolidation	RENT	B	B2	08 January 2021	\$3,000	0.09	95.42	\$3,433
196148	Debt consolidation	RENT	B	B2	08 January 2021	\$15,000	0.09	477.07	\$17,164
196380	car	RENT	A	A4	08 January 2021	\$11,000	0.08	345.06	\$12,247
196521	home improvement	RENT	B	B5	08 January 2021	\$20,000	0.10	644.97	\$21,710
196559	other	MORTGAGE	A	A1	08 January 2021	\$3,000	0.07	92.80	\$3,335
196574	Debt consolidation	RENT	B	B5	08 January 2021	\$9,500	0.10	306.36	\$10,959