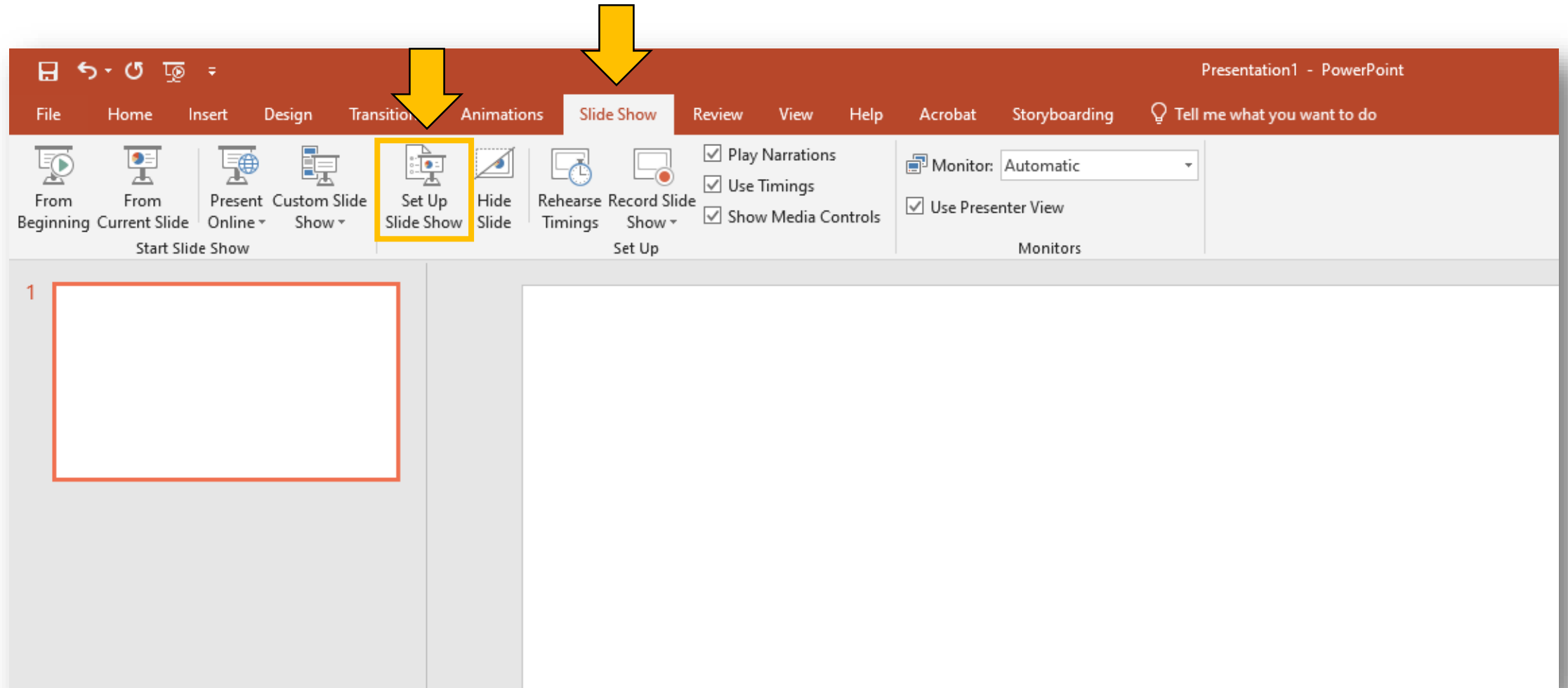



Set Up Slide Show < Slide Show על נלחן



נבחר: Browsed by an individual (window)




Set Up Show


Show type

- ☐ Presented by a speaker (full screen)
- ☒ Browsed by an individual (window)
- ☐ Browsed at a kiosk (full screen)


Show options

- ☐ Loop continuously until 'Esc'
- ☐ Show without narration
- ☐ Show without animation
- ☐ Disable hardware graphics acceleration

Pen color: 

Laser pointer color: 


Show slides


- ☒ All
- ☐ From: 1 To: 2
- ☐ Custom show: 

Advance slides

- ☐ Manually
- ☒ Using timings, if present

Multiple monitors

Slide show monitor: 

Resolution: 

☐ Use Presenter View

OK Cancel

המצגת תוצג בחלון שניתן להקטין ולהגדיל. נוכל לשתף רק אותה, להקטין את החלון ולמקם את הווידאו לידו.

Google Drive – שלי | Google Drive – שלי | @gmail.com - Gmail - דואר נכנס | Video layout options while screen sharing | Screen sharing a PowerPoint presentation

support.zoom.us/hc/en-us/articles/203395347-Screen-sharing-a-PowerPoint-presentation

PowerPoint Slide Show - [Presentation1] - PowerPoint

מצגת

ווידאו

מצגת

Slide 3 of 3

1. Open the PowerPoint file you want to present.
2. Start or join a Zoom meeting.
3. Click **Share Screen** in the meeting controls.

5:57 PM
10/27/2020