



# WEB APPLICATION USER GUIDE

Version 1.0

## Prerequisites

CSV Data Table Columns

01

## Data Prediction Form

Predicting a new Customer Demographics

04

## Side Menu Components

Details of Side Menu Components

02

## Merchant Analysis

View Merchant Dashboard & Run Sentiment Analysis & Market Basket Analysis

05

## Upload CSV File & Data Tables

How to Upload Data File

03

## Customer Dashboard

View Customer Dashboard

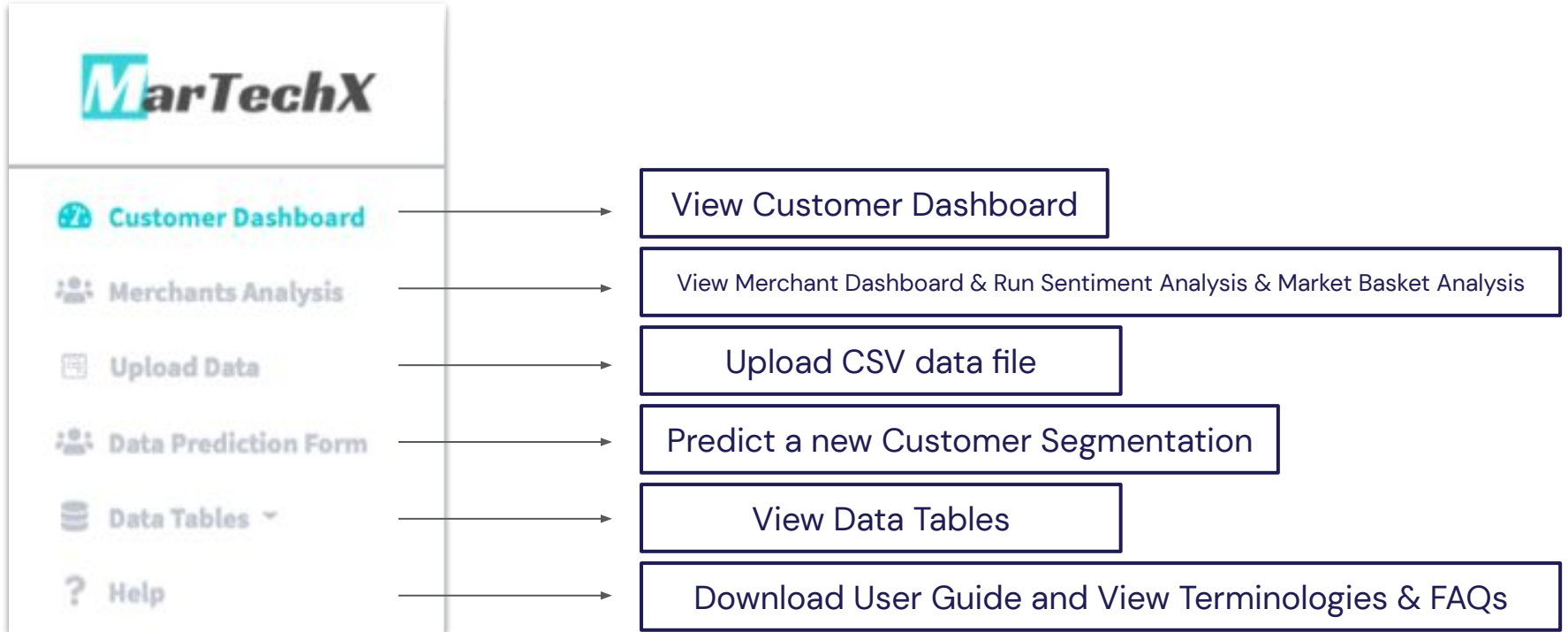
06

# PREREQUISITES

Here you could describe the company's mission. A clear message is a good way to get down to business



# SIDE MENU COMPONENTS



# UPLOAD CSV FILE & DATA TABLES

The screenshot shows a web interface titled 'Upload Data' with a breadcrumb 'Home / Upload Data'. Inside, there's a section 'Upload CSV File'. Below this, there's a 'Choose File' text input, a 'Browse' button to its right, and a green 'Upload' button centered below the input. Two arrows point from the 'Upload' button and the 'Browse' button to instructional boxes below.

3. After selecting a file, click Upload button

1. Click to upload file
2. Select a CSV data file

# UPLOAD CSV FILE & DATA TABLES (SAMPLE OUTPUT)

CSV File  
Uploaded  
DateTime

Search for Specific Text

Last Updated: 14/11/2020, 17:03:25

Search:

Customer ID	Age Group	Annual Income	Beverage	Beverage Average	Beverage Recency	Bin Beverage Average	Bin Clothing Average	Bin Electronic Average	Bin FFFC Average	Bin Grocery Average	Bin HBA Average	Bin Household Average	Bin Restaurant Average	Bin Sports Average
0	< 20 years old	I am a Student		0		0	0 to 100	1 to 100	0 to 50	0 to 100	0	0	100 to 200	50 to
1	21-30 years old	I am a Student	Gongcha, Koi and R&B	5	< 2 weeks ago	1 to 20	0 to 100	0	0 to 50	0 to 100	0	0	0 to 100	0
2	21-30 years old	\$20,001 - \$44,999	Coffee bean, starbucks	55	< 3 days ago	40 to 60	0 to 100	0	50 to 100	0 to 100	50 to 100	0	0 to 100	0
3	21-30 years old	\$20,001 - \$44,999	koi, boost, coffeebean	50	< 3 days ago	40 to 60	0 to 100	0	50 to 100	0 to 100	50 to 100	0	0 to 100	0

Showing 1 to 10 of 249 entries

Previous 1 2 3 4 5 ... 25 Next

# DATA PREDICTION FORM

The form consists of the following sections and fields:

- Age:** A dropdown menu with the placeholder text "Select Age".
- Gender:** Radio buttons for "Male" and "Female".
- Region:** A dropdown menu with the placeholder text "Select Region".
- Industry:** A dropdown menu with the placeholder text "Select Industry".
- Annual Income:** A dropdown menu with the placeholder text "Select Annual Income".
- Education:** A dropdown menu with the placeholder text "Select Education".
- Buttons:** A green "Submit Form" button and a blue "Reset Fields" button.

1. Select Age

2. Select Gender

3. Select Region

4. Select Industry

5. Select Annual Income

6. Select Education

7. Submit Form or Reset Fields

## DATA PREDICTION FORM (SAMPLE OUTPUT)

Predicted Category 	Predicted RFM Segment 	Top Merchant in Predicted Category 	Associated Merchants 
fffc	Big spenders	kfc	mcdonalds
grocery	Big spenders	giant	ntuc

Showing 1 to 2 of 2 entries

Previous 1 Next



# CUSTOMER DASHBOARD

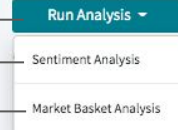
---

# MERCHANTS ANALYSIS

1. Click Run Analysis to select the analysis to run

2. Click Sentiment Analysis to run

3. Click Market Basket Analysis to run

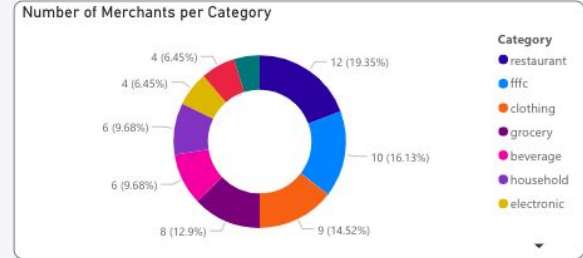
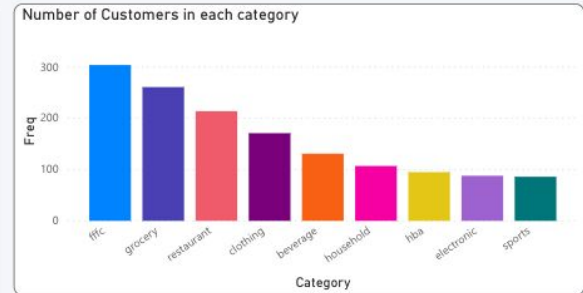
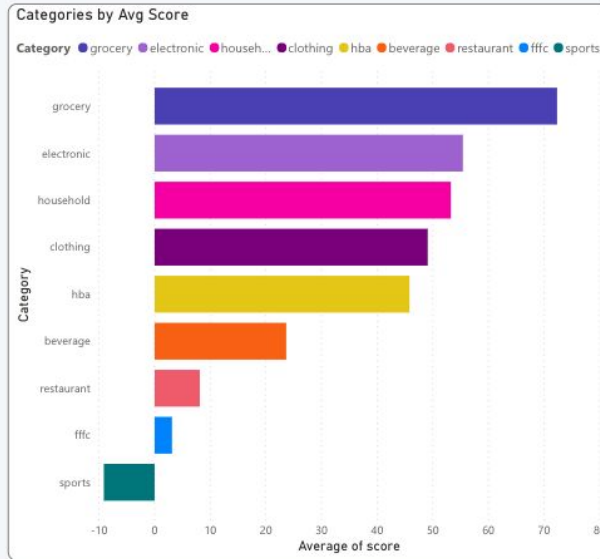


the Dashboard

## in Merchant Dashboard

86

Total Number of Merchants

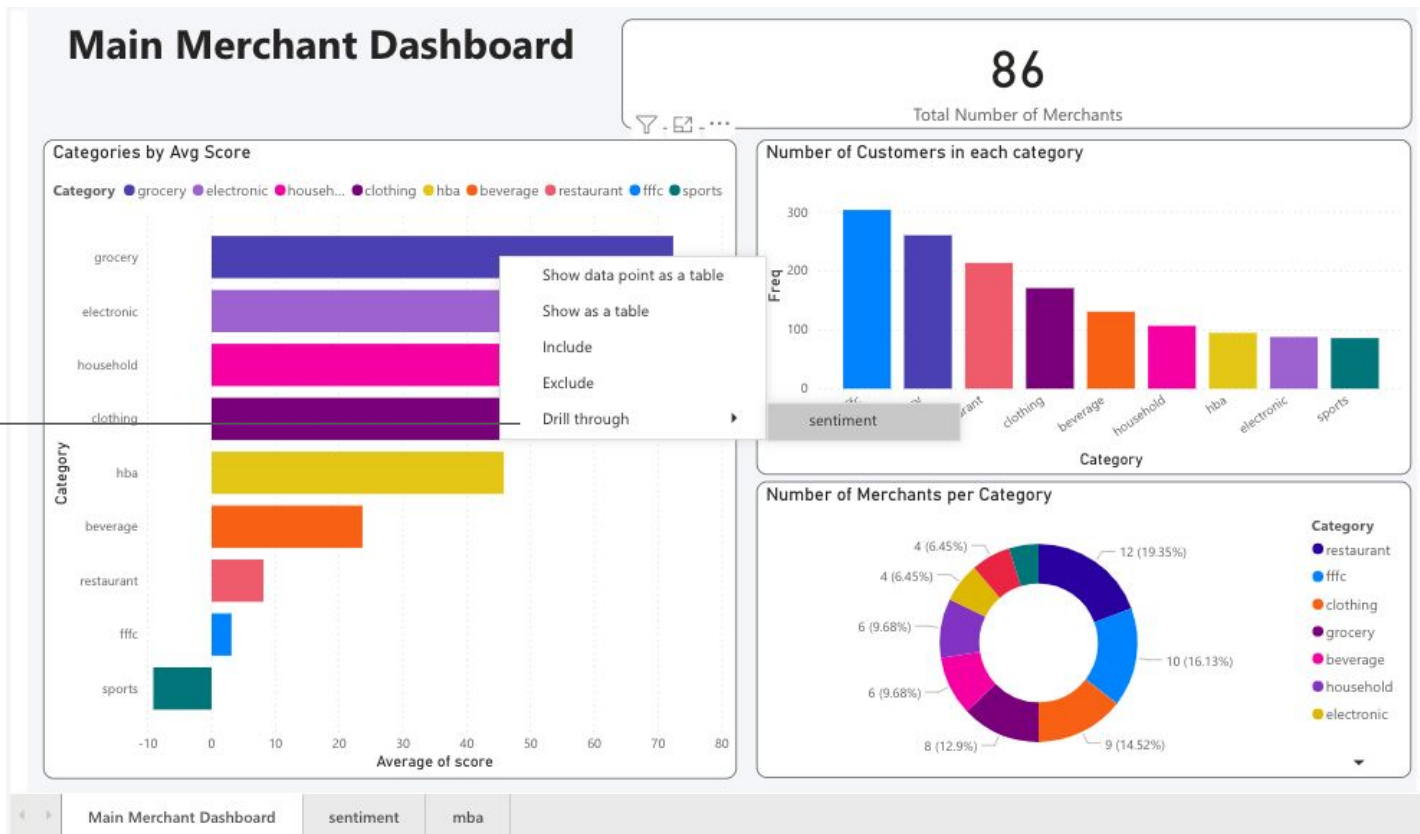


CSV File  
Uploaded  
DateTime

Last Updated: 14/11/2020, 17:03:25

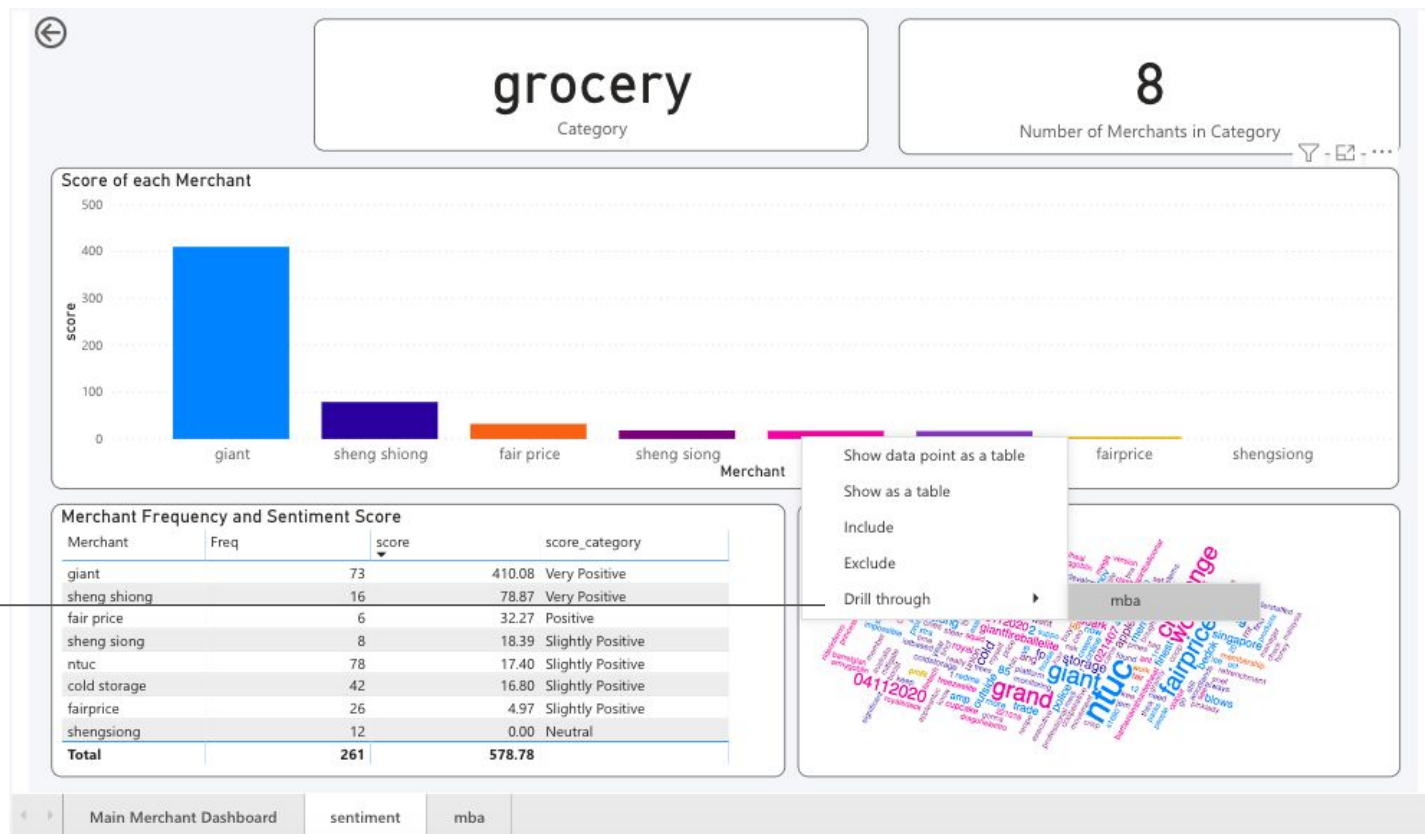
# MERCHANTS ANALYSIS (SAMPLE OUTPUT)

1. Right click on any of the Segments to Drill Through to see the Sentiment Analysis



# MERCHANTS ANALYSIS (SAMPLE OUTPUT)

1. Right click on any of the Segments to Drill Through to see the Market Basket Analysis



# HELP PAGE

1. Download User Guide

[Download User Guide](#)

2. View Terminologies

## Terminologies

No.	Term	Definition
1	FFFC	Fast Food/ Food Courts
2	HBA	Health, Beauty & Accessories
3	Top Merchant	Merchant that scored the highest sentiment on social media
4	Associated Merchants	Return Merchant that has the highest lift value with Top Merchant
5	Champions	Champions are considered top-tier bank customers who transact on a frequent basis and in large amounts

3. Click to View FAQs

[FAQs](#)